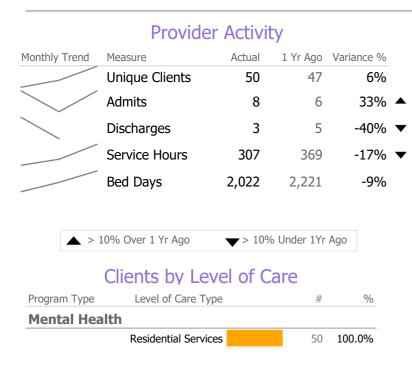
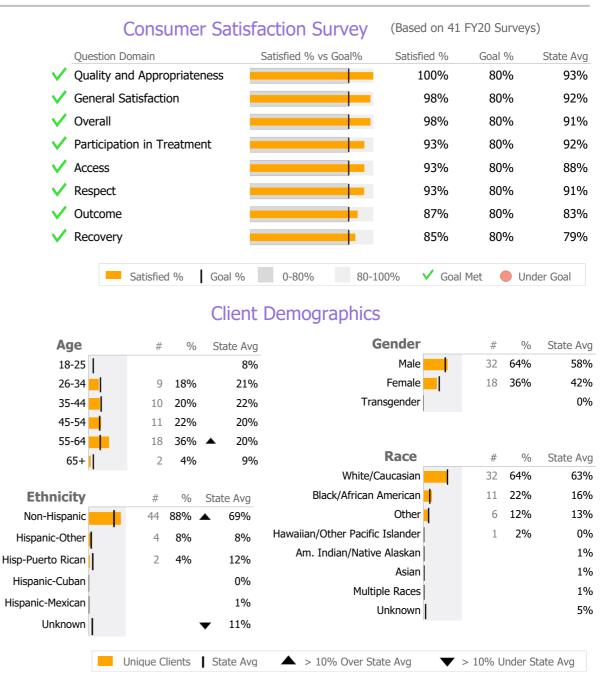
Supportive Environmental Living Facility Inc-SELF

Waterbury, CT

Connecticut Dept of Mental Health and Addiction Services
Provider Quality Dashboard

Reporting Period: July 2020 - September 2020 (Data as of Feb 01, 2021)





19 Fourth St.ResSup 518-260

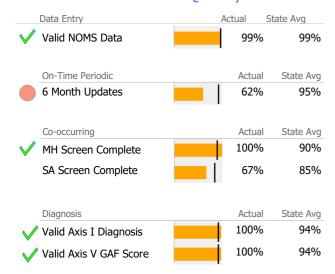
Supportive Environmental Living Facility Inc-SELF Mental Health - Residential Services - Residential Support Connecticut Dept of Mental Health and Addiction Services Program Quality Dashboard

Reporting Period: July 2020 - September 2020 (Data as of Feb 01, 2021)

Program Activity

Measure	Actual	1 Yr Ago	Variance %
Unique Clients	26	24	8%
Admits	4	4	0%
Discharges	2	-	
Service Hours	307	369	-17% 🔻

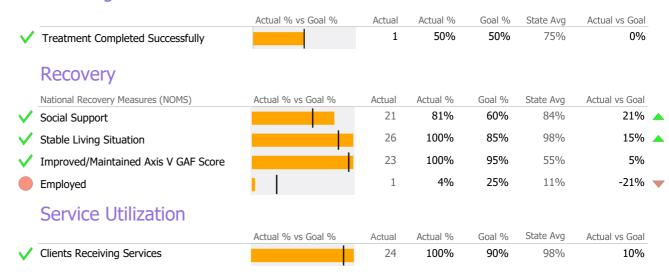
Data Submission Quality

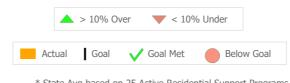


Data Submitted to DMHAS by Month

	Jul	Aug	Sep	% Months Submitted
Admissions				100%
Discharges				67%
Services				100%
1 or more Records Submitted to DMHAS				

Discharge Outcomes





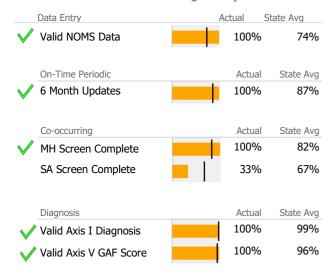
^{*} State Avg based on 25 Active Residential Support Programs

Reporting Period: July 2020 - September 2020 (Data as of Feb 01, 2021)

Program Activity

Measure	Actual	1 Yr Ago	Variance %
Unique Clients	13	13	0%
Admits	3	2	50% 🔺
Discharges	1	5	-80% ▼
Bed Days	932	1,117	-17% ▼

Data Submission Quality

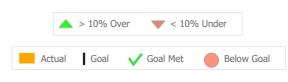


Data Submitted to DMHAS by Month



Discharge Outcomes





^{*} State Avg based on 79 Active Supervised Apartments Programs

47 PierpontStGeriSupRes518-252

Supportive Environmental Living Facility Inc-SELF

Mental Health - Residential Services - Supervised Apartments

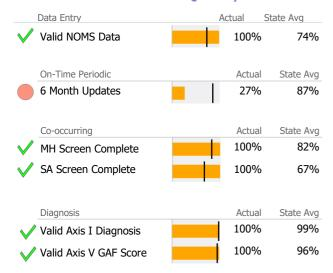
Connecticut Dept of Mental Health and Addiction Services Program Quality Dashboard

Reporting Period: July 2020 - September 2020 (Data as of Feb 01, 2021)

Program Activity

Measure	Actual	1 Yr Ago	Variance %
Unique Clients	12	12	0%
Admits	1	-	
Discharges	-	-	
Bed Days	1,090	1,104	-1%

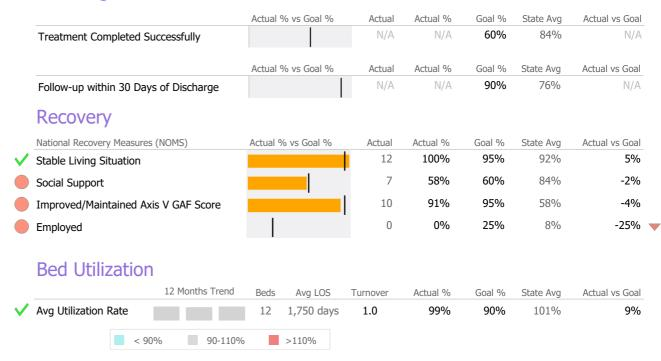
Data Submission Quality

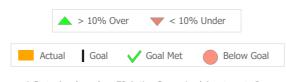


Data Submitted to DMHAS by Month

		Jul	Aug	Sep	% Months Submitted
Admissions	5				33%
Discharges	6				0%
	1 or more Records Submitted to DMHAS			nitted to DMHAS	

Discharge Outcomes





^{*} State Avg based on 79 Active Supervised Apartments Programs