Reporting Period: July 2020 - September 2020 (Data as of Feb 01, 2021)

Provider Activity Client Demographics 1 Yr Ago Variance % Monthly Trend Measure Actual Gender Age # State Avg State Avg **Unique Clients** 58 59 -2% 18-25 29 50% 42% 3 5% 8% Female 5 0% Admits 5 Male 29 50% 58% 26-34 14 25% 21% Discharges 7 5 40% Transgender 0% 35-44 15 26% 22% 45-54 11 19% 20% Service Hours 211 232 -9% 55-64 9 16% 20% **Race** % State Avg 65+ 5 9% 9% White/Caucasian 63% ▲ > 10% Over 1 Yr Ago > 10% Under 1Yr Ago **Ethnicity** Black/African American 16% State Avg % Other 2% 13% Non-Hispanic 56 97% 69% Clients by Level of Care Am. Indian/Native Alaskan 1% Hispanic-Other 2% 8% Program Type Level of Care Type % Asian 1% Hisp-Puerto Rican 2% 12% Addiction Multiple Races 1% Hispanic-Cuban 0% Outpatient 58 100.0% Hawaiian/Other Pacific Islander 0% Hispanic-Mexican 1% Unknown 5% Unknown 11% Unique Clients | State Avg ▲ > 10% Over State Avg > 10% Under State Avg

Survey Data Not Available

Substance Abuse Outpt. 947200

Stafford Family Services

Addiction - Outpatient - Standard Outpatient

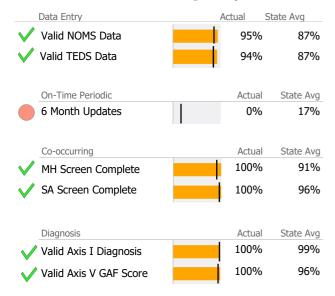
Connecticut Dept of Mental Health and Addiction Services Program Quality Dashboard

Reporting Period: July 2020 - September 2020 (Data as of Feb 01, 2021)

Program Activity

Measure	Actual	1 Yr Ago	Variance %	
Unique Clients	58	59	-2%	
Admits	5	5	0%	
Discharges	7	5	40%	•
Service Hours	211	232	-9%	

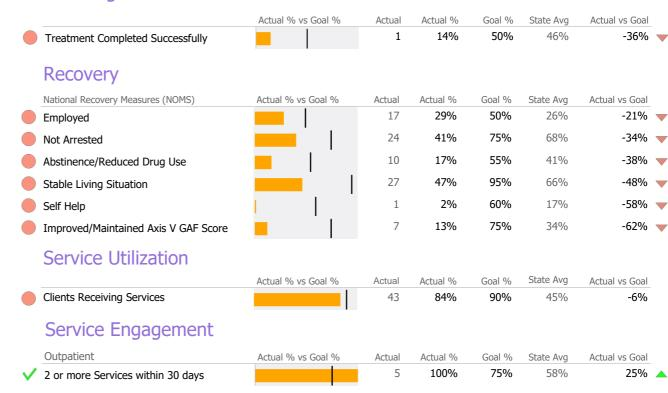
Data Submission Quality

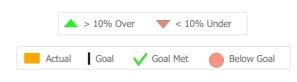


Data Submitted to DMHAS by Month

	Jui	Aug	Sep	% Months Submitted
Admissions				67%
Discharges				100%
Services				0%
	1 or mo	re Recor	ds Subi	mitted to DMHAS

Discharge Outcomes





^{*} State Avg based on 105 Active Standard Outpatient Programs