Reporting Period: July 2020 - September 2020 (Data as of Feb 01, 2021)

#### **Provider Activity** 1 Yr Ago Variance % Monthly Trend Measure Actual **Unique Clients** 73 76 -4% Admits 2 3 -33% ▼ 7 3 -57% ▼ Discharges Service Hours **-13%** ▼ 941 1,082 **Bed Days** 1,472 1,432 3% **-20%** ▼ 1,476 1,840 S.Rehab/PHP/IOP > 10% Over 1 Yr Ago → > 10% Under 1Yr Ago Clients by Level of Care Program Type Level of Care Type % **Mental Health** Social Rehabilitation 42 40.4% Community Support 36 34.6%

Residential Services

Case Management

16

10

15.4%

9.6%



#### Gender Age # State Avg State Avg 2 3% Male 74% 58% 18-25 8% Female 19 26% 42% 26-34 10% ▼ 21% Transgender 0% 22% 35-44 10 14% 45-54 17 23% 20% 55-64 21 29% 20% **Race** % State Avg 65+ 16 22% 🔺 9% White/Caucasian 61 84% 63% **Ethnicity** Black/African American 6 8% 16% State Avg % Asian 2 3% 1% Non-Hispanic 86% 69% Other 3% 13% Unknown 10% 11% Unknown 3% 5% Hispanic-Other 8% 4% Am. Indian/Native Alaskan 1% Hispanic-Cuban 0% Multiple Races 1% Hispanic-Mexican 1% Hawaiian/Other Pacific Islander 0% Hisp-Puerto Rican 12%

▲ > 10% Over State Avg

▼ > 10% Under State Avg

Unique Clients | State Avg

#### 175 Milbank Ave.GrpRes 116-240

Pathways Inc.

Mental Health - Residential Services - Group Home

## Connecticut Dept of Mental Health and Addiction Services Program Quality Dashboard

Reporting Period: July 2020 - September 2020 (Data as of Feb 01, 2021)

50%

95%

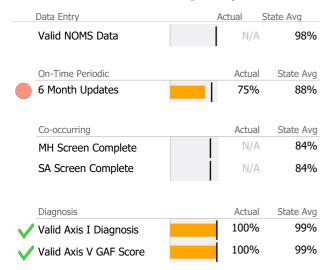
69%

-45% -

## **Program Activity**

Measure	Actual	1 Yr Ago	Variance %
Unique Clients	8	8	0%
Admits	-	-	
Discharges	-	1	-100% 🔻
Bed Days	736	704	5%

## **Data Submission Quality**



## Data Submitted to DMHAS by Month

	Jul	Aug	Sep	% Months Submitted
Admissions				0%
Discharges				0%
	1 or more	e Records	Subn	nitted to DMHAS


## **Discharge Outcomes**

	Actual % vs Goal %	Actual	Actual %	Goal %	State Avg	Actual vs Goal
Treatment Completed Successfully		N/A	N/A	80%	94%	N/A
	Actual % vs Goal %	Actual	Actual %	Goal %	State Avg	Actual vs Goal
No Re-admit within 30 Days of Discharge		N/A	N/A	85%	94%	N/A
	Actual % vs Goal %	Actual	Actual %	Goal %	State Avg	Actual vs Goal
Follow-up within 30 Days of Discharge		N/A	N/A	90%	94%	N/A
Recovery						
National Recovery Measures (NOMS)	Actual % vs Goal %	Actual	Actual %	Goal %	State Avg	Actual vs Goal
Social Support		6	75%	60%	88%	15%
Stable Living Situation		8	100%	90%	99%	10%

#### **Bed Utilization**

Improved/Maintained Axis V GAF Score





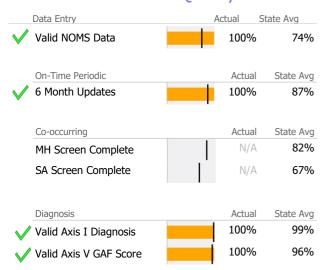
<sup>\*</sup> State Avg based on 24 Active Group Home Programs

Reporting Period: July 2020 - September 2020 (Data as of Feb 01, 2021)

#### **Program Activity**

Measure	Actual	1 Yr Ago	Variance %	
Unique Clients	8	8	0%	
Admits	-	1	-100%	•
Discharges	-	-		
Service Hours	48	34	41%	•
Bed Days	736	728	1%	

## **Data Submission Quality**



## Data Submitted to DMHAS by Month

		Jui	Aug	Sep	% Months Submitted
Admission	5				0%
Discharges	6				0%
Services					100%
		1 or mo	ore Reco	rds Subr	nitted to DMHAS

#### Discharge Outcomes

		Actual % vs Goal %	Actual	Actual %	Goal %	State Avg	Actual vs Goal	
	Treatment Completed Successfully		N/A	N/A	60%	84%	N/A	
		Actual % vs Goal %	Actual	Actual %	Goal %	State Avg	Actual vs Goal	
	Follow-up within 30 Days of Discharge		N/A	N/A	90%	76%	N/A	
	Recovery							
	National Recovery Measures (NOMS)	Actual % vs Goal %	Actual	Actual %	Goal %	State Avg	Actual vs Goal	
<b>/</b>	Social Support		8	100%	60%	84%	40%	_
<b>/</b>	Improved/Maintained Axis V GAF Score		8	100%	95%	58%	5%	
<b>/</b>	Stable Living Situation		8	100%	95%	92%	5%	
<b>/</b>	Employed		2	25%	25%	8%	0%	
	Bed Utilization  12 Months Trend	Beds Avg LOS	Turnover	Actual %	Goal %	State Avg	Actual vs Goal	
<b>/</b>	Avg Utilization Rate	8 1,505 days	1.0	100%	90%	101%	10%	
	< 90% 90-110%	>110%						



<sup>\*</sup> State Avg based on 79 Active Supervised Apartments Programs

#### 8 Sinawoy Road SR Clbhse 116-280

Pathways Inc.

Mental Health - Social Rehabilitation - Social Rehabilitation

Connecticut Dept of Mental Health and Addiction Services
Program Quality Dashboard

Reporting Period: July 2020 - September 2020 (Data as of Feb 01, 2021)

## **Program Activity**

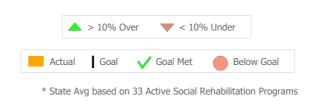
Measure	Actual	1 Yr Ago	Variance %
Unique Clients	42	47	-11% <b>▼</b>
Admits	-	1	-100% 🔻
Discharges	-	2	-100% <b>~</b>
Service Hours	-	-	
Social Rehab/PHP/IOP Days	1,476	1,840	-20% <b>▼</b>

#### Service Utilization



#### Data Submitted to DMHAS by Month

		Jul	Aug	Sep	% Months Submitte	ed
Admission	S				0	%
Discharge	S				0	%
Services					0	%
		1 or mo	re Recor	ds Subn	nitted to DMHAS	



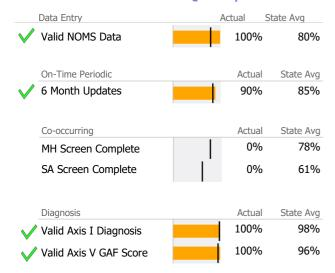
Reporting Period: July 2020 - September 2020 (Data as of Feb 01, 2021)

Mental Health - Community Support - CSP

## **Program Activity**

Measure	Actual	1 Yr Ago	Variance %
Unique Clients	36	36	0%
Admits	2	1	100% 🔺
Discharges	3	4	-25% <b>▼</b>
Service Hours	345	605	-43% <b>▼</b>

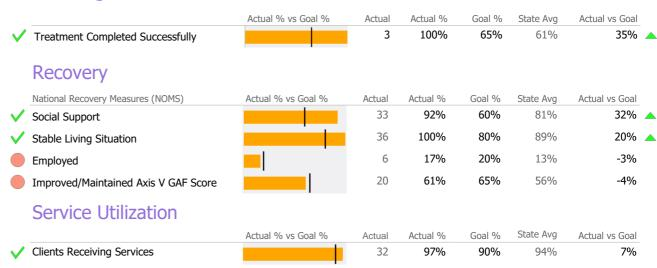
## **Data Submission Quality**

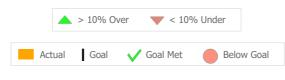


#### Data Submitted to DMHAS by Month

	Jul	Aug	Sep	% Months Submitted
Admissions				67%
Discharges				67%
Services				100%
	1 or mo	ore Recor	ds Subr	mitted to DMHAS

#### **Discharge Outcomes**





<sup>\*</sup> State Avg based on 36 Active CSP Programs

#### **Suppv Housing PILOTS 116-551**

Pathways Inc.

Mental Health - Case Management - Supportive Housing - Scattered Site

Connecticut Dept of Mental Health and Addiction Services
Program Quality Dashboard

Reporting Period: July 2020 - September 2020 (Data as of Feb 01, 2021)

## **Program Activity**

Measure	Actual	1 Yr Ago	Variance %
Unique Clients	10	10	0%
Admits	-	-	
Discharges	-	-	
Service Hours	548	443	24% 🔺

# Recovery

	National Recovery Measures (NOMS)	Actual % vs Goal %	Actual	Actual %	Goal %	State Avg	Actual vs Goal
<b>/</b>	Stable Living Situation		10	100%	85%	88%	15%
	Service Utilization						
		Actual % vs Goal %	Actual	Actual %	Goal %	State Avg	Actual vs Goal
<b>/</b>	Clients Receiving Services		10	100%	90%	92%	10%

#### **Data Submission Quality**

Data Entry	Actual State Avg
✓ Valid NOMS Data	100% 96%
On-Time Periodic	Actual State Avg
✓ 6 Month Updates	100% 87%

## Data Submitted to DMHAS by Month

		Jul	Aug	Sep	% Months Submitted
Admissions	5				0%
Discharges	6				0%
Services					100%
		1 or more Records Submitted to DMHAS			



<sup>\*</sup> State Avg based on 101 Active Supportive Housing – Scattered Site Programs