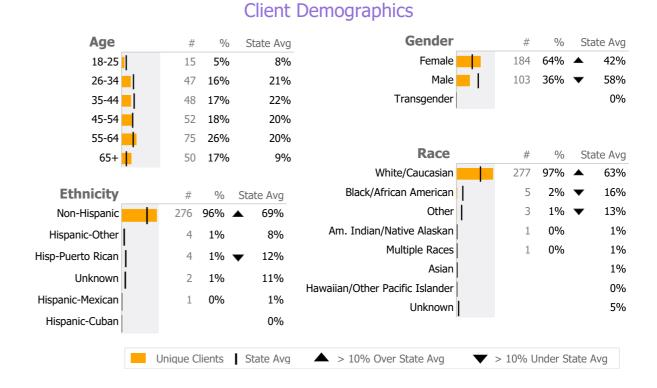
Reporting Period: July 2020 - September 2020 (Data as of Feb 01, 2021)

Provider Activity 1 Yr Ago Variance % Monthly Trend Measure Actual **Unique Clients** 287 330 -13% ▼ -50% ▼ Admits 5 10 8 17 -53% ▼ Discharges Service Hours 340 **-27%** ▼ 466 ▲ > 10% Over 1 Yr Ago > 10% Under 1Yr Ago Clients by Level of Care Program Type Level of Care Type % **Mental Health** Outpatient 287 100.0%



Survey Data Not Available

23 Poplar St. OP Clin 515-210

New Milford Hospital

Mental Health - Outpatient - Standard Outpatient

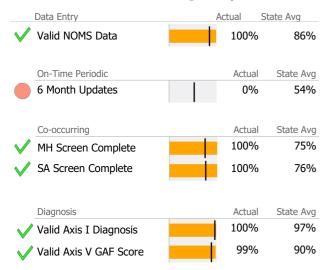
Connecticut Dept of Mental Health and Addiction Services Program Quality Dashboard

Reporting Period: July 2020 - September 2020 (Data as of Feb 01, 2021)

Program Activity

Measure	Actual	1 Yr Ago	Variance %	
Unique Clients	287	330	-13%	•
Admits	5	10	-50%	•
Discharges	8	17	-53%	•
Service Hours	340	466	-27%	•

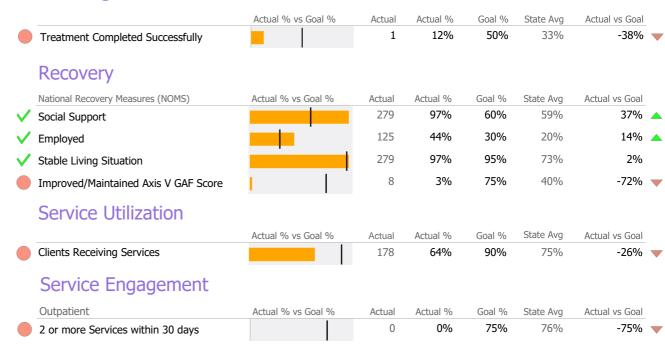
Data Submission Quality

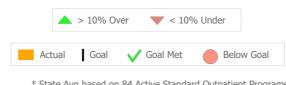


Data Submitted to DMHAS by Month

Data	Jul	Aug	Sen	% Months Submitted	10110		
Admissions	34.	71009	ООР	67%			
Discharges				67%			
Services				100%			
1 or more Records Submitted to DMHAS							

Discharge Outcomes





* State Avg based on 84 Active Standard Outpatient Programs