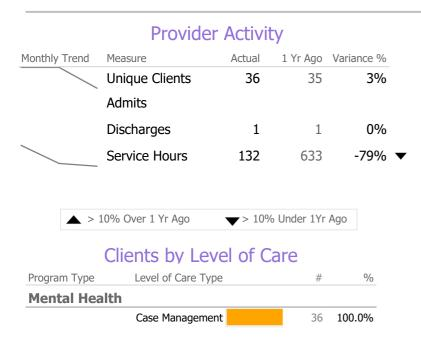
Reporting Period: July 2020 - September 2020 (Data as of Feb 01, 2021)





Gender Age # State Avg State Avg 18-25 3% Male 23 64% 58% 8% Female 13 36% 42% 26-34 7 19% 21% Transgender 0% 35-44 22% 2 6% ▼ 45-54 28% 20% 10 55-64 11 31% 20% Race State Avg 65+ 5 14% 9% Black/African American 23 64% 16% **Ethnicity** White/Caucasian 11 31% 63% State Avg # % Other 2 6% 13% Non-Hispanic 32 89% 🔺 69% Am. Indian/Native Alaskan 1% Hisp-Puerto Rican 6% 12% Asian 1% Hispanic-Mexican 3% 1% Multiple Races 1% Hispanic-Other 3% 8% Hawaiian/Other Pacific Islander 0% Hispanic-Cuban 0% Unknown 5% Unknown 11% Unique Clients | State Avg ▲ > 10% Over State Avg ▼ > 10% Under State Avg

451 Putnm Next Stp Dv 2 931555

Leeway Inc.

Mental Health - Case Management - Supportive Housing - Development

Connecticut Dept of Mental Health and Addiction Services Program Quality Dashboard

Reporting Period: July 2020 - September 2020 (Data as of Feb 01, 2021)

Program Activity

Measure	Actual	1 Yr Ago	Variance %
Unique Clients	17	17	0%
Admits	-	-	
Discharges	1	1	0%
Service Hours	78	357	-78% ▼

Recovery

	National Recovery Measures (NOMS)	Actual % vs Goal %	Actual	Actual %	Goal %	State Avg	Actual vs Goal
✓	Stable Living Situation		17	100%	85%	93%	15%
	Service Utilization						
		Actual % vs Goal %	Actual	Actual %	Goal %	State Avg	Actual vs Goal
	Clients Receiving Services		16	100%	90%	96%	10%

Data Submission Quality

Data Entry	Actual	State Avg
✓ Valid NOMS Data	100%	6 99%
On-Time Periodic	Actua	al State Avg
6 Month Updates	94%	6 90%

	Ju	ıl Aug	Sep	% Months Submitted
Admissions	5			0%
Discharges	3			33%
Services				100%
	1 or	more Rec	ords Sul	omitted to DMHAS



^{*} State Avg based on 66 Active Supportive Housing – Development Programs

Leeway Welton 552

Leeway Inc.

Mental Health - Case Management - Supportive Housing - Development

Connecticut Dept of Mental Health and Addiction Services
Program Quality Dashboard

Reporting Period: July 2020 - September 2020 (Data as of Feb 01, 2021)

Program Activity

Measure	Actual	1 Yr Ago	Variance %
Unique Clients	5	5	0%
Admits	-	-	
Discharges	-	-	
Service Hours	15	113	-86% 🔻

Recovery

	National Recovery Measures (NOMS)	Actual % vs Goal %	Actual	Actual %	Goal %	State Avg	Actual vs Goal
✓	Stable Living Situation		5	100%	85%	93%	15%
	Service Utilization						
		Actual % vs Goal %	Actual	Actual %	Goal %	State Avg	Actual vs Goal
/	Clients Receiving Services		5	100%	90%	96%	10%

Data Submission Quality

Data Entry	Actual State Avg
Valid NOMS Data	N/A 99%
On-Time Periodic	Actual State Avg
6 Month Updates	80% 90%

	Jul	Aug Se _l	% Months Submitted	
Admissions			0%	
Discharges			0%	
Services			100%	
	1 or more	Records Su	ubmitted to DMHAS	



^{*} State Avg based on 66 Active Supportive Housing – Development Programs

Next Steps SupportiveHsg931551

Leeway Inc.

Mental Health - Case Management - Supportive Housing - Development

Connecticut Dept of Mental Health and Addiction Services Program Quality Dashboard

Reporting Period: July 2020 - September 2020 (Data as of Feb 01, 2021)

Program Activity

Measure	Actual	1 Yr Ago	Variance %
Unique Clients	9	9	0%
Admits	-	-	
Discharges	-	-	
Service Hours	29	116	-76%

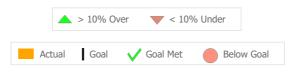
Recovery

Nationa	l Recovery Measures (NOMS)	Actual % vs Goal %	Actual	Actual %	Goal %	State Avg	Actual vs Goal
Stable	Living Situation		6	67%	85%	93%	-18%
Sen	vice Utilization						
		Actual % vs Goal %	Actual	Actual %	Goal %	State Avg	Actual vs Goal
Clients	Receiving Services		9	100%	90%	96%	10%

Data Submission Quality

Data Entry	Actual	State Avg
Valid NOMS Data	N/A	99%
On-Time Periodic	Actua	l State Avg
6 Month Updates	22%	90%

	% Months Submitted
	0%
	0%
	100%
Records Su	bmitted to DMHAS
	Records Su



Pilots Housing CaseMgmt931-290

Leeway Inc.

Mental Health - Case Management - Supportive Housing - Scattered Site

Connecticut Dept of Mental Health and Addiction Services Program Quality Dashboard

Reporting Period: July 2020 - September 2020 (Data as of Feb 01, 2021)

Program Activity

Measure	Actual	1 Yr Ago	Variance %	
Unique Clients	5	4	25%	•
Admits	-	-		
Discharges	-	-		
Service Hours	9	48	-81%	•

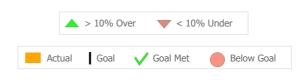
Recovery



Data Submission Quality

Data Entry	Actual St	tate Avg
✓ Valid NOMS Data	100%	96%
On-Time Periodic	Actual	State Avg
6 Month Updates	40%	87%

	Jul	Aug	Sep	% Months Submitted
Admissions				0%
Discharges				0%
Services				100%
	1 or mo	re Recor	ds Subr	nitted to DMHAS



^{*} State Avg based on 101 Active Supportive Housing – Scattered Site Programs