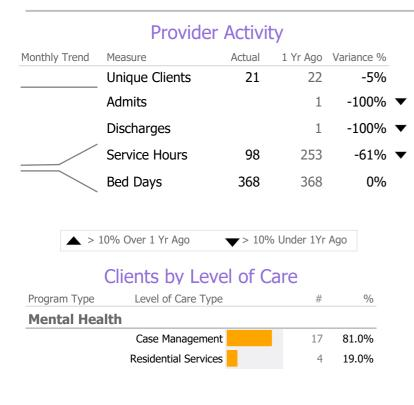
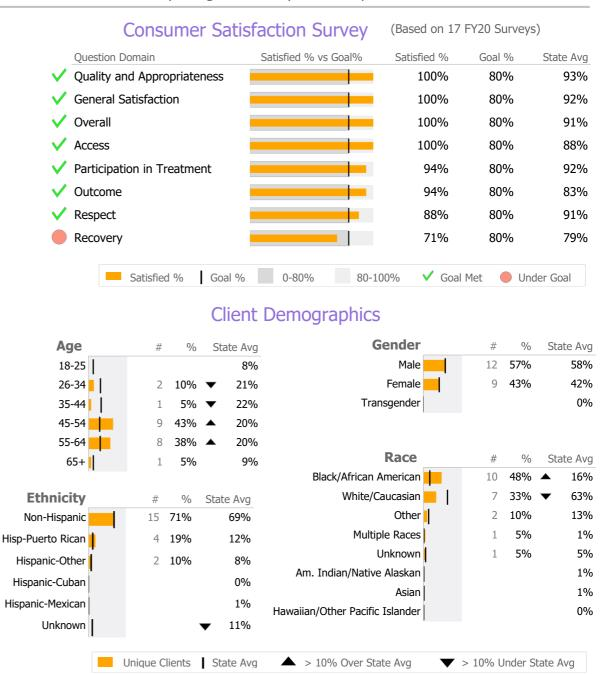
Reporting Period: July 2020 - September 2020 (Data as of Feb 01, 2021)





Next Step Supportive Hsg605551

Hands on Hartford

Mental Health - Case Management - Supportive Housing - Scattered Site

Connecticut Dept of Mental Health and Addiction Services Program Quality Dashboard

Reporting Period: July 2020 - September 2020 (Data as of Feb 01, 2021)

Program Activity

Measure	Actual	1 Yr Ago	Variance %
Unique Clients	6	6	0%
Admits	-	-	
Discharges	-	-	
Service Hours	33	111	-70% ▼

Recovery

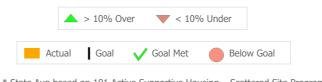
	National Recovery Measures (NOMS)	Actual % vs Goal %	Actual	Actual %	Goal %	State Avg	Actual vs Goal
V	Stable Living Situation		6	100%	85%	88%	15%
	Service Utilization						
		Actual % vs Goal %	Actual	Actual %	Goal %	State Avg	Actual vs Goal
1	Clients Receiving Services		6	100%	90%	92%	10%

Data Submission Quality

Data Entry	Actı	ual S	State Avg
Valid NOMS Data		N/A	96%
On-Time Periodic		Actual	State Avg
6 Month Updates		100%	87%

Data Submitted to DMHAS by Month

		Jul	Aug	Sep	% Months Submitted
Admissions	5				0%
Discharges	6				0%
Services					100%
	1	or mo	re Recor	ds Subn	nitted to DMHAS



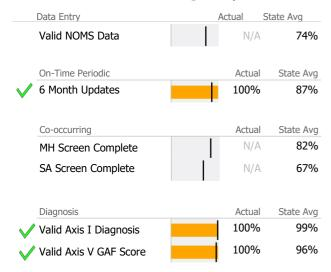
^{*} State Avg based on 101 Active Supportive Housing – Scattered Site Programs

Reporting Period: July 2020 - September 2020 (Data as of Feb 01, 2021)

Program Activity

Measure	Actual	1 Yr Ago	Variance %
Unique Clients	4	4	0%
Admits	-	-	
Discharges	-	-	
Bed Days	368	368	0%

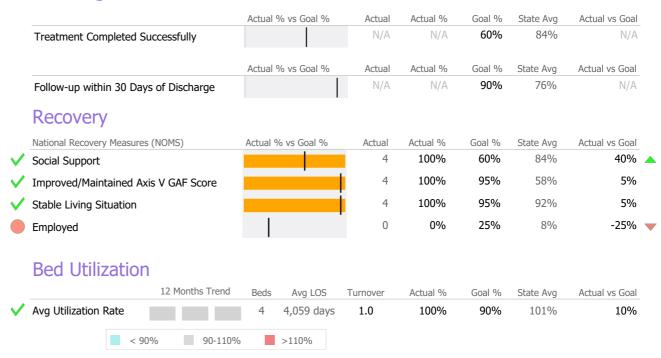
Data Submission Quality

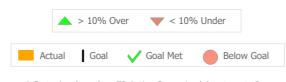


Data Submitted to DMHAS by Month



Discharge Outcomes





^{*} State Avg based on 79 Active Supervised Apartments Programs

Social Innovation Funded

Hands on Hartford

Mental Health - Case Management - Supportive Housing - Scattered Site

Connecticut Dept of Mental Health and Addiction Services Program Quality Dashboard

Reporting Period: July 2020 - September 2020 (Data as of Feb 01, 2021)

Program Activity

Measure	Actual	1 Yr Ago	Variance %
Unique Clients	11	12	-8%
Admits	-	1	-100% ▼
Discharges	-	1	-100% ▼
Service Hours	65	143	-54% v

Recovery



Data Submission Quality

Data Entry	Actual State Avg
✓ Valid NOMS Data	100% 96%
On-Time Periodic	Actual State Avg
✓ 6 Month Updates	100% 87%

Data Submitted to DMHAS by Month

	Jul	Aug	Sep	% Months Submitted
Admissions				0%
Discharges				0%
Services				100%
	1 or r	nore Reco	ords Subi	mitted to DMHAS



^{*} State Avg based on 101 Active Supportive Housing – Scattered Site Programs