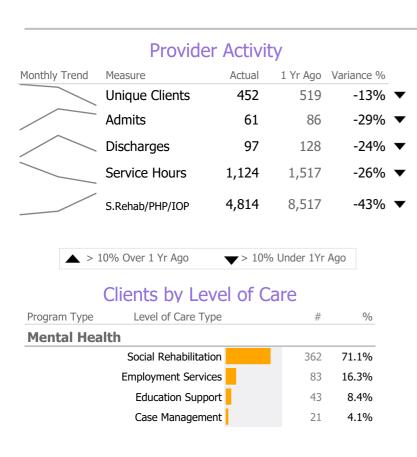
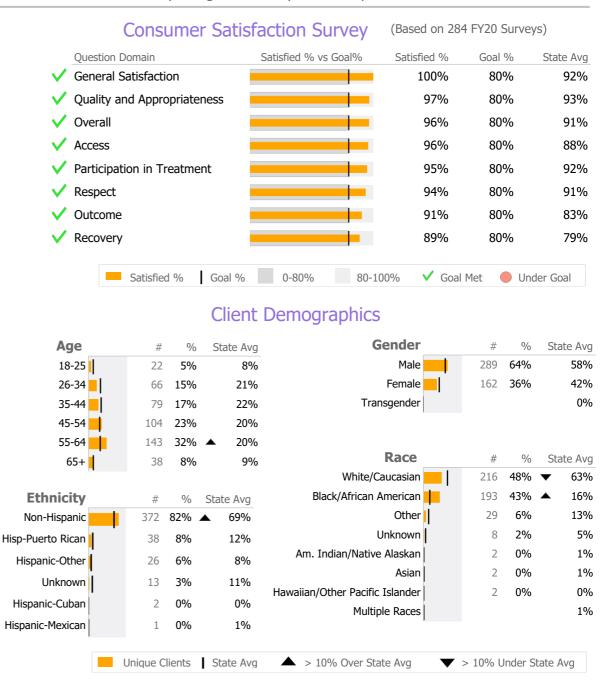
Reporting Period: July 2020 - September 2020 (Data as of Feb 01, 2021)





Fellowship Inn Homeless Voc Srvs 907271

Fellowship Place Inc.

Mental Health - Employment Services - Employment Services

Connecticut Dept of Mental Health and Addiction Services Program Quality Dashboard

Reporting Period: July 2020 - September 2020 (Data as of Feb 01, 2021)

Program Activity

Measure	Actual	1 Yr Ago	Variance %	
Unique Clients	13	17	-24%	▼
Admits	3	5	-40%	•
Discharges	3	2	50%	•
Service Hours	110	246	-56%	_

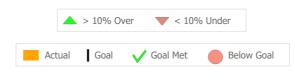
Recovery



Data Submission Quality

Data Entry	Actual	State Avg
✓ Valid NOMS Data	1000	% 87%
On-Time Periodic	Actu	ıal State Avg
√ 6 Month Updates	1000	% 91%





^{*} State Avg based on 39 Active Employment Services Programs

Fellowship Inn Soc.Rehab907282

Fellowship Place Inc.

Mental Health - Social Rehabilitation - Social Rehabilitation


Connecticut Dept of Mental Health and Addiction Services Program Quality Dashboard

Reporting Period: July 2020 - September 2020 (Data as of Feb 01, 2021)

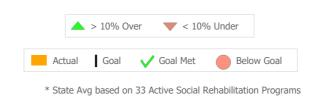
Program Activity

Measure	Actual	1 Yr Ago	Variance %
Unique Clients	67	82	-18% ▼
Admits	17	26	-35% ▼
Discharges	27	28	-4%
Service Hours	-	-	
Social Rehab/PHP/IOP Days	858	1,787	-52% ▼

Service Utilization



		Jul	Aug	Sep	% Months Submitted	
Admissions	5				100%	
Discharges	;				100%	
Services					67%	
		1 or mo	re Record	ds Sub	omitted to DMHAS	



Next Step, Supp Housing 907-551

Fellowship Place Inc.

Mental Health - Case Management - Supportive Housing - Scattered Site

Connecticut Dept of Mental Health and Addiction Services Program Quality Dashboard

Reporting Period: July 2020 - September 2020 (Data as of Feb 01, 2021)

Program Activity

Measure	Actual	1 Yr Ago	Variance %	
Unique Clients	11	8	38%	•
Admits	2	-		
Discharges	2	-		
Service Hours	194	157	24%	•

Recovery

	National Recovery Measures (NOMS)	Actual % vs Goal %	Actual	Actual %	Goal %	State Avg	Actual vs Goal
V	Stable Living Situation		11	100%	85%	88%	15%
	Service Utilization						
		Actual % vs Goal %	Actual	Actual %	Goal %	State Avg	Actual vs Goal
V	Clients Receiving Services		9	100%	90%	92%	10%

Data Submission Quality

Data Entry	Actual State Avg
✓ Valid NOMS Data	100% 96%
On-Time Periodic	Actual State Avg
6 Month Updates	100% 87%

	Jul	Aug	Sep	% Months Submitted	
Admissions				67%	
Discharges				67%	
Services				67%	
	1 or m	ore Record	ls Sub	mitted to DMHAS	



^{*} State Avg based on 101 Active Supportive Housing – Scattered Site Programs

Next Steps SupportiveHsg907553

Fellowship Place Inc.

Mental Health - Case Management - Supportive Housing - Development


Connecticut Dept of Mental Health and Addiction Services Program Quality Dashboard

Reporting Period: July 2020 - September 2020 (Data as of Feb 01, 2021)

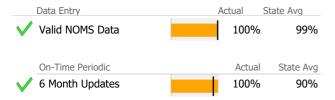
Program Activity

Measure	Actual	1 Yr Ago	Variance %	
Unique Clients	10	8	25%	•
Admits	2	1	100%	•
Discharges	2	-		
Service Hours	170	149	14%	•

Recovery



Data Submission Quality







^{*} State Avg based on 66 Active Supportive Housing – Development Programs

Reporting Period: July 2020 - September 2020 (Data as of Feb 01, 2021)


Program Activity

Measure	Actual	1 Yr Ago	Variance %
Unique Clients	305	344	-11% 🔻
Admits	18	22	-18% 🔻
Discharges	35	46	-24% ▼
Service Hours	-	-	
Social Rehab/PHP/IOP Days	3,956	6,730	-41% ▼

Service Utilization



Data	Jul	Aug Sep	% Months Submitted	101161
Admissions			100%	
Discharges			100%	
Services			67%	
	1 or more	Records Sub	omitted to DMHAS	



Mental Health - Education Support - Education Support

Connecticut Dept of Mental Health and Addiction Services Program Quality Dashboard

Reporting Period: July 2020 - September 2020 (Data as of Feb 01, 2021)

Program Activity

Measure	Actual	1 Yr Ago	Variance %	
Unique Clients	43	39	10%	•
Admits	5	3	67%	•
Discharges	8	4	100%	•
Service Hours	187	219	-15%	•

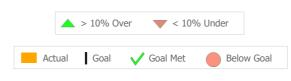
Recovery

/	Clients Receiving Services		35	100%	90%	83%	10%	
		Actual % vs Goal %	Actual	Actual %	Goal %	State Avg	Actual vs Goal	
	Service Utilization							
~	Enrolled in Educational Program		32	74%	35%	69%	39%	4
	National Recovery Measures (NOMS)	Actual % vs Goal %	Actual	Actual %	Goal %	State Avg	Actual vs Goal	

Data Submission Quality

Data Entry	Actual	State Avg
✓ Valid NOMS Data	100%	98%
On-Time Periodic	Actual	State Avg
6 Month Updates	93%	88%

	Jul Aug	Sep % Months Submitted	101161
Admissions		67%	
Discharges		100%	
Services		67%	
	1 or more Record	ds Submitted to DMHAS	



^{*} State Avg based on 5 Active Education Support Programs

35%

State Avg

44%

Actual vs Goal

19% 🔺

Reporting Period: July 2020 - September 2020 (Data as of Feb 01, 2021)

Program Activity

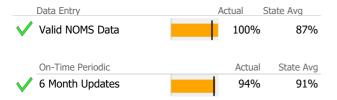
Measure	Actual	1 Yr Ago	Variance %	
Unique Clients	70	92	-24%	•
Admits	14	29	-52%	•
Discharges	20	19	5%	
Service Hours	464	639	-27%	•

Recovery National Recovery Measures (NOMS) Actual % vs Goal % Actual % Goal % Actual **Employed** 38 54%

Service Utilization



Data Submission Quality



		Jul	Aug	Sep	% Months Submitted		
Admissions					100%		
Discharges					100%		
Services					67%		
	1 or more Records Submitted to DMHAS						

