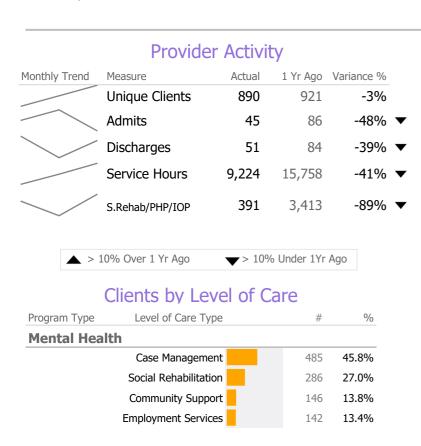
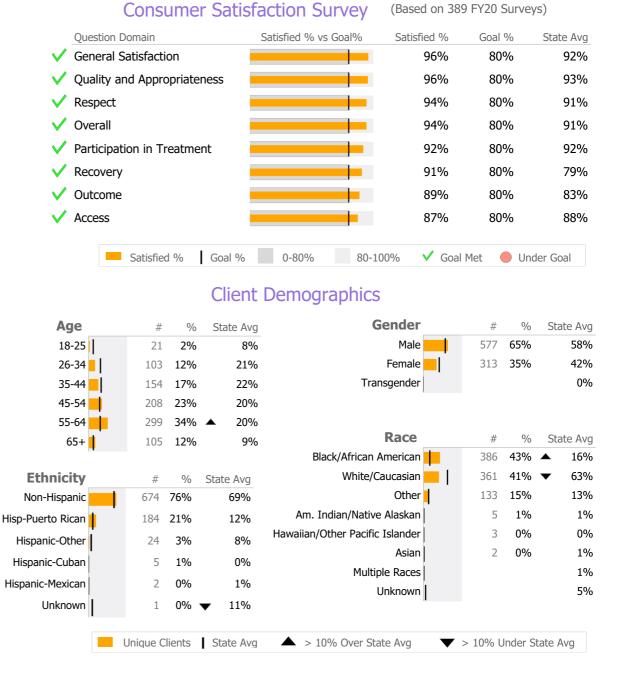
Reporting Period: July 2020 - September 2020 (Data as of Feb 01, 2021)





BOS - 134

Chrysalis Center Inc.

Mental Health - Case Management - Supportive Housing - Scattered Site

Connecticut Dept of Mental Health and Addiction Services Program Quality Dashboard

Reporting Period: July 2020 - September 2020 (Data as of Feb 01, 2021)

Program Activity

Measure	Actual	1 Yr Ago	Variance %	
Unique Clients	55	57	-4%	
Admits	-	1	-100%	•
Discharges	3	1	200%	•
Service Hours	260	1,306	-80%	•

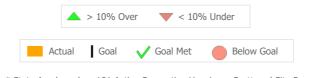
Recovery

	National Recovery Measures (NOMS)	Actual % vs Goal %	Actual	Actual %	Goal %	State Avg	Actual vs Goal
\	Stable Living Situation		55	100%	85%	88%	15%
	Service Utilization						
		Actual % vs Goal %	Actual	Actual %	Goal %	State Avg	Actual vs Goal
./	Clients Receiving Services		52	98%	90%	92%	8%

Data Submission Quality

Data Entry	Actual State Avg
✓ Valid NOMS Data	100% 96%
On-Time Periodic	Actual State Avg
6 Month Updates	87% 87%

		Jul	Aug	Sep	% Months Submitted
Admission	S				0%
Discharges	5				67%
Services					33%
		1 or mo	re Recor	ds Subr	nitted to DMHAS



^{*} State Avg based on 101 Active Supportive Housing – Scattered Site Programs

Bos - 72

Chrysalis Center Inc.

Mental Health - Case Management - Supportive Housing - Scattered Site

Connecticut Dept of Mental Health and Addiction Services Program Quality Dashboard

Reporting Period: July 2020 - September 2020 (Data as of Feb 01, 2021)

Program Activity

Measure	Actual	1 Yr Ago	Variance %
Unique Clients	0		
Admits	-	-	
Discharges	-	-	
Service Hours	_	_	

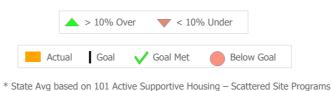
Recovery

Clients Receiving Services		N/A	N/A	90%	92%	N/A	
	Actual % vs Goal %	Actual	Actual %	Goal %	State Avg	Actual vs Goal	
Service Utilization							
Stable Living Situation		N/A	N/A	85%	88%	-85%	
National Recovery Measures (NOMS)	Actual % vs Goal %	Actual	Actual %	Goal %	State Avg	Actual vs Goal	

Data Submission Quality

Data Entry	Actual	State Avg
Valid NOMS Data	N/A	96%
On-Time Periodic	Actua	al State Avg
6 Month Updates	N/A	87%

	Jul	Aug	Sep	% Months Submitted			
Admissions				0%			
Discharges				0%			
1 or more Records Submitted to DMHAS							



BOS 193 Units Harford Suburbs

Chrysalis Center Inc.

Mental Health - Case Management - Supportive Housing - Scattered Site

Connecticut Dept of Mental Health and Addiction Services Program Quality Dashboard

Reporting Period: July 2020 - September 2020 (Data as of Feb 01, 2021)

Program Activity

Measure	Actual	1 Yr Ago	Variance %
Unique Clients	24	24	0%
Admits	1	-	
Discharges	-	-	
Service Hours	84	255	-67% ▼

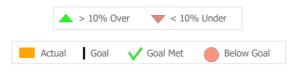
Recovery

	National Recovery Measures (NOMS)	Actual % vs Goal %	Actual	Actual %	Goal %	State Avg	Actual vs Goal
	Stable Living Situation		18	75%	85%	88%	-10%
	Service Utilization						
		Actual % vs Goal %	Actual	Actual %	Goal %	State Avg	Actual vs Goal
/	Clients Receiving Services		22	92%	90%	92%	2%

Data Submission Quality

Data Entry	Actual State Avg
✓ Valid NOMS Data	100% 96%
On-Time Periodic	Actual State Avg
6 Month Updates	52% 87%

		Jul	Aug	Sep	% Months Submitted			
Admission	S				33%			
Discharges	5				0%			
Services					33%			
	1 or more Records Submitted to DMHAS							



^{*} State Avg based on 101 Active Supportive Housing – Scattered Site Programs

BOS 193 Units Meriden

Chrysalis Center Inc.

Mental Health - Case Management - Supportive Housing - Scattered Site

Connecticut Dept of Mental Health and Addiction Services Program Quality Dashboard

Reporting Period: July 2020 - September 2020 (Data as of Feb 01, 2021)

Program Activity

Measure	Actual	1 Yr Ago	Variance %	
Unique Clients	11	13	-15%	•
Admits	-	-		
Discharges	-	2	-100%	•
Service Hours	80	220	-64%	▼

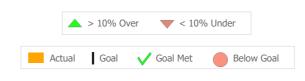
Recovery

	National Recovery Measures (NOMS)	Actual % vs Goal %	Actual	Actual %	Goal %	State Avg	Actual vs Goal
/	Stable Living Situation		11	100%	85%	88%	15%
	Service Utilization						
		Actual % vs Goal %	Actual	Actual %	Goal %	State Avg	Actual vs Goal
./	Clients Receiving Services		11	100%	90%	92%	10%

Data Submission Quality

Data Entry	Actual	State Avg
✓ Valid NOMS Data	100%	6 96%
On-Time Periodic	Actua	al State Avg
6 Month Updates	82%	87%

	Jul	Aug	Sep	% Months Submitted
Admissions				0%
Discharges				0%
Services				33%
	1 or mo	re Recor	rds Subr	mitted to DMHAS



^{*} State Avg based on 101 Active Supportive Housing – Scattered Site Programs

BOS 193 Units New Britian

Chrysalis Center Inc.

Mental Health - Case Management - Supportive Housing - Scattered Site

Connecticut Dept of Mental Health and Addiction Services Program Quality Dashboard

Reporting Period: July 2020 - September 2020 (Data as of Feb 01, 2021)

Program Activity

Measure	Actual	1 Yr Ago	Variance %	
Unique Clients	20	26	-23%	•
Admits	-	-		
Discharges	3	1	200%	•
Service Hours	68	935	-93%	•

Recovery



Data Submission Quality

Data Entry	Actual State Avg
✓ Valid NOMS Data	100% 96%
On-Time Periodic	Actual State Avg
√ 6 Month Updates	100% 87%

		Jul	Aug	Sep	% Months Submitted		
Admissions	6				0%		
Discharges	;				67%		
Services					33%		
		1 or more Records Submitted to DMHAS					



^{*} State Avg based on 101 Active Supportive Housing – Scattered Site Programs

Community Integration Services

Chrysalis Center Inc.

Mental Health - Case Management - Supportive Housing - Scattered Site

Connecticut Dept of Mental Health and Addiction Services Program Quality Dashboard

Reporting Period: July 2020 - September 2020 (Data as of Feb 01, 2021)

Program Activity

Measure	Actual	1 Yr Ago	Variance %	
Unique Clients	30	32	-6%	
Admits	1	3	-67%	•
Discharges	-	2	-100%	•
Service Hours	506	806	-37%	•

Recovery

	National Recovery Measures (NOMS)	Actual % vs Goal %	Actual	Actual %	Goal %	State Avg	Actual vs Goal	
/	Stable Living Situation		29	97%	85%	88%	12%	4
	Service Utilization							
		Actual % vs Goal %	Actual	Actual %	Goal %	State Avg	Actual vs Goal	
/	Clients Receiving Services		29	97%	90%	92%	7%	

Data Submission Quality

Data Entry	Actual	State Avg
✓ Valid NOMS Data	100%	96%
On-Time Periodic	Actua	l State Avg
✓ 6 Month Updates	90%	87%

		Jul	Aug	Sep	% Months Submitted	
Admission	S				33%	
Discharges	5				0%	
Services					67%	
1 or more Records Submitted to DMHAS						



^{*} State Avg based on 101 Active Supportive Housing – Scattered Site Programs

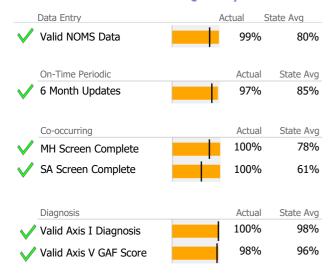
Connecticut Dept of Mental Health and Addiction Services Program Quality Dashboard

Reporting Period: July 2020 - September 2020 (Data as of Feb 01, 2021)

Program Activity

Measure	Actual	1 Yr Ago	Variance %	
Unique Clients	146	157	-7%	
Admits	10	15	-33% 🔻	•
Discharges	13	20	-35% 🔻	•
Service Hours	1,566	2,422	-35% 🔻	•

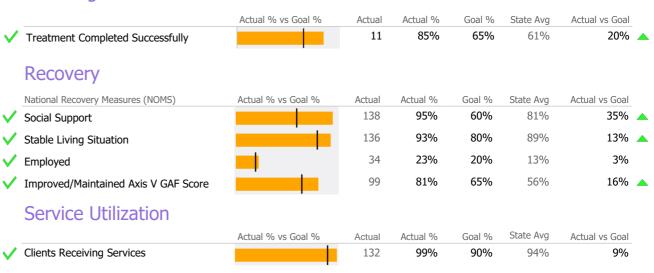
Data Submission Quality

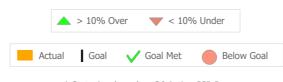


Data Submitted to DMHAS by Month

Data		Jul	Aug	Sep	% Months Submitted	
Admissions					100%	
Discharges					100%	
Services					67%	
1 or more Records Submitted to DMHAS						

Discharge Outcomes





^{*} State Avg based on 36 Active CSP Programs

Cosgrove Commons 294

Chrysalis Center Inc.

Mental Health - Case Management - Supportive Housing - Development

Connecticut Dept of Mental Health and Addiction Services Program Quality Dashboard

State Avg

96%

Actual vs Goal

10%

Goal %

90%

Reporting Period: July 2020 - September 2020 (Data as of Feb 01, 2021)

Actual %

100%

Program Activity

Measure	Actual	1 Yr Ago	Variance %	
Unique Clients	22	23	-4%	
Admits	1	1	0%	
Discharges	1	3	-67% ▼	,
Service Hours	106	180	-41% ▼	,

Recovery National Recovery Measures (NOMS)

Clients Receiving Services



Actual

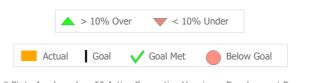
21

Actual % vs Goal %

Data Submission Quality

Data Entry	Actual	State Avg
✓ Valid NOMS Data	100%	% 99%
On-Time Periodic	Actua	al State Avg
6 Month Updates	35%	6 90%

		Jul	Aug	Sep	% Months Submitted	_
Admission	S				33%	
Discharge	S				33%	
Services					33%	
		1 or mo	re Recor	ds Sub	mitted to DMHAS	



^{*} State Avg based on 66 Active Supportive Housing – Development Programs

Mental Health - Case Management - Supportive Housing - Scattered Site

Connecticut Dept of Mental Health and Addiction Services Program Quality Dashboard

Reporting Period: July 2020 - September 2020 (Data as of Feb 01, 2021)

Program Activity

Measure	Actual	1 Yr Ago	Variance %	
Unique Clients	35	39	-10%	•
Admits	-	1	-100%	•
Discharges	1	2	-50%	•
Service Hours	153	198	-23%	•

Recovery

	National Recovery Measures (NOMS)	Actual % vs Goal %	Actual	Actual %	Goal %	State Avg	Actual vs Goal
/	Stable Living Situation		35	100%	85%	88%	15% 🔺
	Service Utilization						
		Actual % vs Goal %	Actual	Actual %	Goal %	State Avg	Actual vs Goal
V	Clients Receiving Services		33	97%	90%	92%	7%

Data Submission Quality

Data Entry	Actual	State Avg
✓ Valid NOMS Data	97%	96%
On-Time Periodic	Actua	l State Avg
✓ 6 Month Updates	91%	87%

	Jul	Aug	Sep	% Months Submitted
Admissions				0%
Discharges				33%
Services				33%
Sel vices				
	1 or mo	re Recor	ds Sub	mitted to DMHAS



^{*} State Avg based on 101 Active Supportive Housing – Scattered Site Programs

Hudson View Commons

Chrysalis Center Inc.

Mental Health - Case Management - Supportive Housing - Development

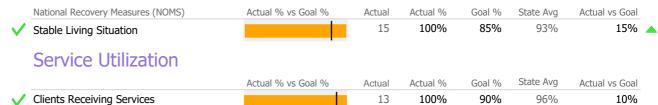
Connecticut Dept of Mental Health and Addiction Services Program Quality Dashboard

Reporting Period: July 2020 - September 2020 (Data as of Feb 01, 2021)

Program Activity

Measure	Actual	1 Yr Ago	Variance %	
Unique Clients	15	14	7%	
Admits	-	1	-100%	•
Discharges	2	1	100%	•
Service Hours	136	83	63%	•

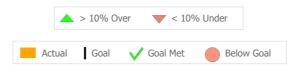
Recovery



Data Submission Quality

Data Entry	Actual	State Avg
✓ Valid NOMS Data	100%	99%
On-Time Periodic	Actua	State Avg
6 Month Updates	69%	90%

	Jul	Aug	Sep	% Months Submitted
Admissions				0%
Discharges				67%
Services				33%
	1 or mo	ore Recor	ds Subr	mitted to DMHAS



Legion Court

Chrysalis Center Inc.

Mental Health - Case Management - Supportive Housing - Development

Connecticut Dept of Mental Health and Addiction Services
Program Quality Dashboard

Reporting Period: July 2020 - September 2020 (Data as of Feb 01, 2021)

Program Activity

Measure	Actual	1 Yr Ago	Variance %	
Unique Clients	10	11	-9%	
Admits	2	2	0%	
Discharges	-	1	-100% 🔻	•
Service Hours	11	33	-66% 🔻	,

Recovery



Data Submission Quality

Data Entry	Actual	State Avg
✓ Valid NOMS Data	100%	99%
On-Time Periodic	Actua	State Avg
6 Month Updates	100%	90%

	Jul	Aug	Sep	% Months Submitted
Admissions				33%
Discharges				0%
Services				33%
	1 or mo	re Recor	ds Subr	mitted to DMHAS



^{*} State Avg based on 66 Active Supportive Housing – Development Programs

Liberty Gardens

Chrysalis Center Inc.

Mental Health - Case Management - Supportive Housing - Development

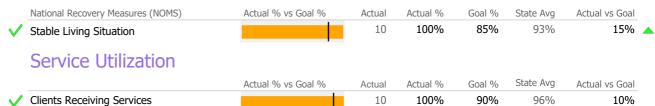
Connecticut Dept of Mental Health and Addiction Services
Program Quality Dashboard

Reporting Period: July 2020 - September 2020 (Data as of Feb 01, 2021)

Program Activity

Measure	Actual	1 Yr Ago	Variance %	
Unique Clients	10	10	0%	
Admits	-	2	-100%	•
Discharges	-	2	-100%	•
Service Hours	116	260	-55%	•

Recovery



Data Submission Quality

Data Entry	Actual State Avg
✓ Valid NOMS Data	100% 99%
On-Time Periodic	Actual State Avg
✓ 6 Month Updates	100% 90%

	Jul	Aug	Sep	% Months Submitted
Admissions				0%
Discharges				0%
Services				33%
1	or more	Record	ls Subm	nitted to DMHAS



^{*} State Avg based on 66 Active Supportive Housing – Development Programs

Next Steps Supp. Housing602552

Chrysalis Center Inc.

Mental Health - Case Management - Supportive Housing - Scattered Site

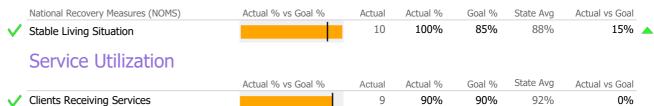
Connecticut Dept of Mental Health and Addiction Services
Program Quality Dashboard

Reporting Period: July 2020 - September 2020 (Data as of Feb 01, 2021)

Program Activity

Measure	Actual	1 Yr Ago	Variance %	
Unique Clients	10	13	-23%	•
Admits	-	-		
Discharges	-	-		
Service Hours	80	62	28%	•

Recovery



Data Submission Quality

Data Entry	Actual State Avg
✓ Valid NOMS Data	100% 96%
On-Time Periodic	Actual State Avg
6 Month Updates	40% 87%

		Jul	Aug	Sep	% Months Submitted
Admissions	5				0%
Discharges	6				0%
Services					33%
		1 or mo	re Reco	rds Subr	nitted to DMHAS



^{*} State Avg based on 101 Active Supportive Housing – Scattered Site Programs

Patriot's Landing 553

Chrysalis Center Inc.

Mental Health - Case Management - Supportive Housing - Development

Connecticut Dept of Mental Health and Addiction Services
Program Quality Dashboard

Reporting Period: July 2020 - September 2020 (Data as of Feb 01, 2021)

Program Activity

Measure	Actual	1 Yr Ago	Variance %
Unique Clients	5	5	0%
Admits	1	-	
Discharges	-	1	-100% ~
Service Hours	26	123	-79% ▼

Recovery



Data Submission Quality

Data Entry	Actual	State Avg
✓ Valid NOMS Data	100%	6 99%
On-Time Periodic	Actua	al State Avg
6 Month Updates	50%	6 90%

	Jul	Aug	Sep	% Months Submitted
Admissions				33%
Discharges				0%
Services				33%
	1 or mo	re Recor	ds Subr	nitted to DMHAS



^{*} State Avg based on 66 Active Supportive Housing – Development Programs

Pilots-Soro Mundi Common602554

Chrysalis Center Inc.

Mental Health - Case Management - Supportive Housing - Development

Connecticut Dept of Mental Health and Addiction Services
Program Quality Dashboard

Reporting Period: July 2020 - September 2020 (Data as of Feb 01, 2021)

Program Activity

Measure	Actual	1 Yr Ago	Variance %	
Unique Clients	16	16	0%	
Admits	-	1	-100%	•
Discharges	-	-		
Service Hours	121	110	11%	•

Recovery

	National Recovery Measures (NOMS)	Actual % vs Goal %	Actual	Actual %	Goal %	State Avg	Actual vs Goal
✓	Stable Living Situation		16	100%	85%	93%	15%
	Service Utilization						
		Actual % vs Goal %	Actual	Actual %	Goal %	State Avg	Actual vs Goal
/	Clients Receiving Services		15	94%	90%	96%	4%

Data Submission Quality

Data Entry	А	ctual	State Avg
✓ Valid NOMS Data		100%	99%
On-Time Periodic		Actual	State Avg
6 Month Updates		50%	90%

	Jul	Aug	Sep	% Months Submitted
Admissions				0%
Discharges				0%
Services				33%
	1 or mo	re Recor	ds Subr	nitted to DMHAS



^{*} State Avg based on 66 Active Supportive Housing – Development Programs

Project EARN Employ Svs 602271

Chrysalis Center Inc.

Mental Health - Employment Services - Employment Services

Connecticut Dept of Mental Health and Addiction Services
Program Quality Dashboard

Reporting Period: July 2020 - September 2020 (Data as of Feb 01, 2021)

Program Activity

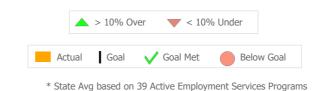
Measure	Actual	1 Yr Ago	Variance %	
Unique Clients	142	168	-15%	lacktriangle
Admits	21	26	-19%	•
Discharges	12	18	-33%	•
Service Hours	1,244	4,650	-73%	•

Recovery National Recovery Measures (NOMS) Actual % vs Goal % Actual % Goal % State Avg Actual vs Goal Actual **Employed** 67 35% 44% 12% Service Utilization State Avg Actual % vs Goal % Actual Actual % Goal % Actual vs Goal Clients Receiving Services 125 96% 90% 87% 6%

Data Submission Quality

Data Entry	Actual State Avg
✓ Valid NOMS Data	99% 87%
On-Time Periodic	Actual State Avg
✓ 6 Month Updates	97% 91%

		Jul	Aug	Sep	% Months Submitted		
Admission	S				100%		
Discharges	6				100%		
Services					67%		
		1 or more Records Submitted to DMHAS					



Project HEARRT 602551

Chrysalis Center Inc.

Mental Health - Case Management - Supportive Housing - Scattered Site

Connecticut Dept of Mental Health and Addiction Services Program Quality Dashboard

Reporting Period: July 2020 - September 2020 (Data as of Feb 01, 2021)

Program Activity

Measure	Actual	1 Yr Ago	Variance %	
Unique Clients	142	143	-1%	
Admits	1	6	-83%	•
Discharges	5	8	-38%	•
Service Hours	446	1,387	-68%	•

Recovery

/	Clients Receiving Services		126	91%	90%	92%	1%
		Actual % vs Goal %	Actual	Actual %	Goal %	State Avg	Actual vs Goal
	Service Utilization						
/	Stable Living Situation		135	95%	85%	88%	10%
	National Recovery Measures (NOMS)	Actual % vs Goal %	Actual	Actual %	Goal %	State Avg	Actual vs Goal

Data Submission Quality

Data Entry	Actual	State Avg
✓ Valid NOMS Data	100%	96%
On-Time Periodic	Actual	State Avg
6 Month Updates	74%	87%





^{*} State Avg based on 101 Active Supportive Housing – Scattered Site Programs

Recovery Empowerment Svs602284

Chrysalis Center Inc.

Mental Health - Social Rehabilitation - Social Rehabilitation

Connecticut Dept of Mental Health and Addiction Services Program Quality Dashboard

Reporting Period: July 2020 - September 2020 (Data as of Feb 01, 2021)

Program Activity

Measure	Actual	1 Yr Ago	Variance %	
Unique Clients	286	313	-9%	
Admits	6	27	-78%	•
Discharges	8	19	-58%	•
Service Hours	3,860	906		
Social Rehab/PHP/IOP Days	391	3,413	-89%	▼

Service Utilization



Data	Jul	Aug S	Sep	% Months Submitted	JIILI		
Admissions				100%			
Discharges				100%			
Services				67%			
1 or more Records Submitted to DMHAS							



Mental Health - Case Management - Supportive Housing - Scattered Site

Connecticut Dept of Mental Health and Addiction Services
Program Quality Dashboard

Reporting Period: July 2020 - September 2020 (Data as of Feb 01, 2021)

Program Activity

Measure	Actual	1 Yr Ago	Variance %
Unique Clients	41	42	-2%
Admits	-	-	
Discharges	-	-	
Service Hours	83	810	-90% ▼


Recovery

	National Recovery Measures (NOMS)	Actual % vs Goal %	Actual	Actual %	Goal %	State Avg	Actual vs Goal
/	Stable Living Situation		41	100%	85%	88%	15% 🔺
	Service Utilization						
		Actual % vs Goal %	Actual	Actual %	Goal %	State Avg	Actual vs Goal
V	Clients Receiving Services		39	95%	90%	92%	5%

Data Submission Quality

Data Entry	Actual	State Avg
✓ Valid NOMS Data	100%	6 96%
On-Time Periodic	Actua	al State Avg
✓ 6 Month Updates	95%	87%

	Jul	Aug	Sep	% Months Submitted
Admissions				0%
Discharges				0%
Services				33%
	1 or mo	re Recor	ds Subr	nitted to DMHAS



^{*} State Avg based on 101 Active Supportive Housing – Scattered Site Programs

Victory Gardens 295

Chrysalis Center Inc.

Mental Health - Case Management - Supportive Housing - Development

Connecticut Dept of Mental Health and Addiction Services Program Quality Dashboard

Reporting Period: July 2020 - September 2020 (Data as of Feb 01, 2021)

Program Activity

Measure	Actual	1 Yr Ago	Variance %	
Unique Clients	44	36	22%	^
Admits	1	-		
Discharges	3	3	0%	
Service Hours	279	1,013	-72% ▼	•

Recovery



Data Submission Quality

Data Entry	Actual	State Avg
Valid NOMS Data	96%	6 99%
On-Time Periodic	Actua	al State Avg
6 Month Updates	98%	6 90%

	Jul	Aug	Sep	% Months Submitted		
Admissions				33%		
Discharges				100%		
Services				67%		
	1 or more Records Submitted to DMHAS					



^{*} State Avg based on 66 Active Supportive Housing – Development Programs