STATE OF CONNECTICUT



Local Emergency Management Director & Municipal Official Handbook

Version 3.1 August, 2019

Department of Emergency Services and Public Protection Division of Emergency Management and Homeland Security

Prepared in Collaboration with:

Connecticut Conference of Municipalities Connecticut Council of Small Towns Connecticut Emergency Management Association Connecticut Association of Regional Planning Organizations







May, 2019

Since January of 2011, the State of Connecticut has received eight Presidential Major Disaster Declarations for storms ranging from an unprecedented October snowstorm to tropical storms and record blizzards. In addition to these catastrophic natural events, Connecticut communities have endured painful tragedies of national significance as well as local emergencies on a weekly, if not daily, basis. Our communities' resilience is based in large part on the strong collaboration that is critical to Connecticut's integrated and coordinated program of emergency management and homeland security. The keys to this collaboration are the state, local, tribal, federal, and private sector partners who work together tirelessly to enhance prevention, protection, response, recovery and mitigation through planning, training, exercise, and above all, communication.

This handbook is dedicated to that group of individuals, too numerous to name, but which includes the local representatives who served on the original working group that created this handbook: Cheryl Assis, Jean Flynn, Michael Muszynski, James O'Leary, and Joseph Sastre.

Regina Y. Rush-Kittle Deputy Commissioner

William J. Hackett State Emergency Management Director

5-31-19

Date

Record of Changes

Change Number	Date of Change	Name and Title of Reviser	Summary of Change
Version 3.0	May 2019	R. Stewart, EMPS	Addition of Debris one-pager, edits to checklists (debris), updated links to DESPP/DEMHS website, updates to Advisory Council Work Groups/Committees
Version 3.1	August, 2019	R. Stewart	Changes include addition of Cyber one-pager, MRC SOP updates. Attachment 1 – CT Rises plan Other minor revisions noted by DEMHS staff
	October, 2019	R. Stewart	Add Appendix Q Severe Weather and
	Toray 0, 2020		Hurricane Preparedness
	January 9, 2020	R. Stewart	Updated Cyber one-pager

Table of Contents

Rec	cord of Changes	4
	ble of Contents	
	URPOSE	
II. E	MERGENCY MANAGEMENT LEGAL AUTHORITIES	. 10
	National Response Framework	
	State Response Framework	
	Connecticut Law	
	Local Charter and Ordinances	
	Federal Stafford Act	
III. I	INTRODUCTION TO EMERGENCY MANAGEMENT CONCEPTS	
	National Incident Management System (NIMS) Basics	
	The Incident Command System (ICS)	.14
	Unified Command and Opening the Local Emergency Operations Center	
N 7	Emergency Support Functions	.16
IV.	EMERGENCY MANAGEMENT STRUCTURE AT THE STATE AND FEDERAL	17
	LEVELS Division of Emergency Management and Homeland Security:	17
	Statewide Emergency Management and Homeland Security Advisory Council (DEMH	
	Advisory Council)	
	DEMHS Training and Exercise	
	Federal Emergency Management Agency (FEMA)	
V. E	DEMHS REGIONS AND THE ROLE OF THE REGIONAL COORDINATOR/OFFICE	
	THE PHASES OF EMERGENCY MANAGEMENT	
	Checklists for the Four Phases of Emergency Management	
VII.	THE PREPAREDNESS/PROTECTION PHASE	
	Key Players/Resources	.27
	The Local Emergency Operations Plan and Annexes	
	Mass Care Standards Guidelines	
	Local Emergency Support Function #12 – Energy	
	Regional Emergency Planning Teams (REPT)	
	Regional Emergency Support Plans (RESP)	
	Continuity of Operations/Government and Succession Planning	.30
	Governor's Emergency Planning and Preparedness Initiative (EPPI)	
	DESPP/DEMHS Grants and Planning/Community Preparedness	
	The State Homeland Security Grant Program (SHSGP)	.33
	Emergency Management Performance Grant (EMPG)	
	Transit Security Grant Program	.34
	Port Security Grant Program	.34
	Disaster Funding	
	Flood Mitigation Assistance	.34

VIII.	THE RESPONSE PHASE	35
	Municipal Emergency Powers under Title 28	
	Declaring a Local Emergency	36
	Convening the Unified Command and Opening the Local Emergency Operations	
	Center	
	Interfacing with Utilities	
	Local Mutual Aid Resources	
	Activation of Volunteer Civil Preparedness Force Members/CERT	
	Activation of the Regional Emergency Support Plan (RESP)	
	Using the Emergency Notification System Commodities Distribution	
	Mass Care/Sheltering	
	Local Situation Reports/Web EOC	
	Local Situation Report Instructions:	
	DEMHS Communications	
	State Level Response	
	Governor's Unified Command:	
	Multi-Agency Coordination Group System and the State Emergency Operations Cer	
		-
	State Emergency Operations Center (SEOC)	45
	Requesting Assistance from the State	46
	Interstate Mutual Aid - Emergency Management Assistance Compact (EMAC)	
	International Emergency Management Assistance Compact	
IX.	THE RECOVERY PHASE	
	Identifying a Long Term Recovery Coordinator	
	Pre-Disaster Responsibilities:	
	Post-Disaster Responsibilities:	
	Debris Management	
	Donations and Volunteer Management	52
	Presidential Major Disaster Declarations and Preliminary Damage Assessments (PDA	
	Presidential Disaster Declarations	
	Disaster Relief Funding	
	Public Assistance	
	Individual Assistance	
	Small Business Administration Disaster Loan Program (SBA)	56
X .	National Disaster Recovery Framework and State Disaster Recovery Framework Statewide Long Term Recovery Committee	56
	State and Local Mitigation Plans	
	Pre-Disaster Mitigation (PDM)	
	Flood Mitigation Assistance (FMA)	
	Hazard Mitigation Grant Program (HMGP)	

Public Assistance 406 Mitigation (PA 406 HMP)	
Connecticut Volunteer Organizations Active in Disaster (CTVOAD)	
Structure of American Red Cross in Connecticut	
Advocacy/Mitigation:	
APPENDIX C	
United Way 2-1-1	
Connecticut Emergency Management Association (CEMA)	
Loyalty Oath	
SAMPLE ORDINANCE REGARDING DECLARATION OF LOCAL DISASTER EMERGENCY	71
SAMPLE LOCAL DECLARATION OF EMERGENCY	
APPENDIX G	
Preparedness Checklist	
APPENDIX H	
Response Checklist	
Recovery Checklist	77
	79
Mitigation Checklist	79
	81
The National Weather Service (NWS)	
Definition of Watch and Warning:	
APPENDIX L	
CONTACT INFORMATION	83
APPENDIX M	
Sample ICS Forms and the Planning "P"	85
SAMPLE INCIDENT ACTION PLAN	
APPENDIX N	
MUNICIPAL CEO/EMD QUICK REFERENCE GUIDE	
FOR EMERGENCY MANAGEMENT	97
APPENDIX O	
Debris Management Concept of Operations (CONOPS) for small scale events	99
APPENDIX P	
Cyber Incident Reporting	101
APPENDIX Q	103
Severe Weather and Hurricane Prep	103
Attachment 1	105
CT Rises: Planning for Long-Term Disaster Recovery	105

Intentionally Blank

I. PURPOSE

It is a common adage of emergency management and response that every incident begins and ends locally. The Chief Executive Officer/Elected Official (CEO) and his/her Emergency Management Director (EMD) are the core of a local Unified Command that, depending on the emergency, may include fire, police, and Emergency Medical Services heads, public health, social services, information technology, school superintendent, human resources, public works, and others. This Handbook is a guide for emergency management professionals and local municipal officials. It can be used as a reference and to increase understanding of the system of emergency management in Connecticut, including established policies and procedures.

We hope local officials who are new to the concept of emergency management will find this guide provides a helpful foundation, and that both new and experienced officials will find the information compiled here to be useful in emergency planning, training and exercise, response, recovery, and mitigation.

In addition to this Handbook, the Division of Emergency Management and Homeland Security (DEMHS) within the Department of Emergency Services and Public Protection (DESPP) and its partners have also created a short Municipal CEO/EMD Quick Reference Guide for Emergency Management. The guide is included in this Handbook as Appendix N.

With every new event, best practices and lessons learned help to shape emergency management practices. Therefore, DEMHS encourages you to submit feedback and ideas for updates through your DEMHS regional office.

Intentionally Blank

II. EMERGENCY MANAGEMENT LEGAL AUTHORITIES

National Response Framework

Local, state, and federal emergency management responsibilities can be found in a number of different forms. At the national level, the United States operates under the **National Response Framework (NRF)**, which outlines how the nation conducts an all-hazards response across agencies and jurisdictions.

Under the NRF, the Municipal Chief Executive Officer (for example, the mayor or city manager depending on the municipal charter) is responsible for ensuring the public safety and welfare of the people of that community. The local Emergency Management Director has the day-to-day authority and responsibility for overseeing emergency management programs and activities. As will be discussed in more detail below, the EMD is the CEO's "go-to" person in emergencies, to assist in overseeing the management of the emergency, rather than participating in the actual response.

State Response Framework

At the state level, the <u>State Response Framework (SRF)</u> outlines roles and responsibilities at the local, state, federal, and private sector levels, as well as providing, among other things, information on plans, resources, and assets available in emergencies. For more discussion on the SRF, see "Preparedness Activities at the State Level," below.

Connecticut Law

Titles <u>28</u> and <u>29</u> of the Connecticut General Statutes outline the legal authorities and responsibilities of the Department of Emergency Services and Public Protection (DESPP). Emergency management and homeland security responsibilities reside with the Division of Emergency Management and Homeland Security (DEMHS) within DESPP, as described in Title 28. More information on DEMHS can be found under "Emergency Management Structure at the State and Federal Levels", below.

Title 28 also describes local responsibilities in an emergency, as well as some of the emergency powers of the Governor (see "Emergency Management Structure at the State and Federal Levels", below.) By statute, the duties/powers of a municipal CEO include:

- Appointing the local Emergency Management Director;
- Biennial approval of the Local Emergency Operations Plan (next due date is no later than January 1, 2021);
- Declaring a local emergency (See "The Response Phase" for this and the following actions);
- Taking actions necessary to mitigate a major disaster or emergency;
- "Deputizing" help during an emergency;
- Requesting the Governor or DESPP/DEMHS to authorize the temporary use of civil preparedness forces;
- Broad powers under Connecticut General Statutes Title 7.

The local CEO also serves on the Regional Emergency Planning Team as a voting member. See the "Preparedness/Protection Phase."

Local Charter and Ordinances

In addition to the municipal duties and powers found in state law, local charters and ordinances may contain additional emergency provisions.

Federal Stafford Act

Federal emergency management and disaster assistance is governed in large part by the <u>Stafford Act</u>, which is implemented in Section 44 of the Code of Federal Regulations. The Stafford Act amendments include the Post-Katrina Emergency Reform Act, the Sandy Recovery Improvement Act of 2013, related provisions of the Homeland Security Act FEMA 592, August, 2016 and the Disaster Recovery Reform Act of 2018. See Recovery and Mitigation Phases, below, for further information on federal programs.

III. INTRODUCTION TO EMERGENCY MANAGEMENT CONCEPTS

National Incident Management System (NIMS) Basics

The National Incident Management System (NIMS) provides a consistent, nationwide system to enable federal, state, tribal, and local governments, as well as the private sector and non-governmental organizations to work together to prepare for, prevent, respond to, recover from, and mitigate the effects of incidents, regardless of cause, size, location, or complexity. NIMS includes the Incident Command System (ICS), see below.

In many cases, federal funding for emergency management is tied to state and local adherence to the concepts of NIMS through education, planning, training, exercise, and use during actual emergencies.

In June of 2013, Governor Malloy re-enforced the State's commitment to NIMS by issuing **Executive Order No. 34**, which recognizes NIMS and an integrated ICS as vital to emergency management in Connecticut. Among other things, Executive Order No. 34 orders all state agencies to work with DEMHS to ensure that emergency activities and other plans follow NIMS, and that planning, response, and recovery activities, comply with NIMS. Governor Lamont adopted Executive Order No. 34 upon taking office in January of 2019.

At the local level, first responder agencies routinely train, exercise and respond using NIMS and the ICS. Many of the introductory courses are available on line at the FEMA Emergency Management Institute at <u>https://training.fema.gov/is/crslist.aspx</u>, and do not take very long to complete. This training can be particularly helpful for those individuals whose day-to-day duties are not in emergency response, so that they can understand their roles in an emergency. All municipal officials, employees, and volunteers with any role in emergency management should, at a minimum, take the following on-line courses:

IS 100.c - Introduction to Incident Command System, ICS-100 IS 200.c- ICS for Single Resources and Initial Action Incidents, ICS-200 IS 700.b- Introduction to the National Incident Management System (NIMS) IS 800.c - National Response Framework—An Introduction

To gain further knowledge and a more diverse background, municipal officials should also consider taking some or all of the following on-line courses as part of the *Professional Development Series*:

IS-120.c - An Introduction to Exercises

IS-230.d - Fundamentals of Emergency Management

IS-235.c - Emergency Planning

IS-240.b - Leadership and Influence

IS-241 b—Decision Making and Problem Solving

IS-242.b—Effective Communication

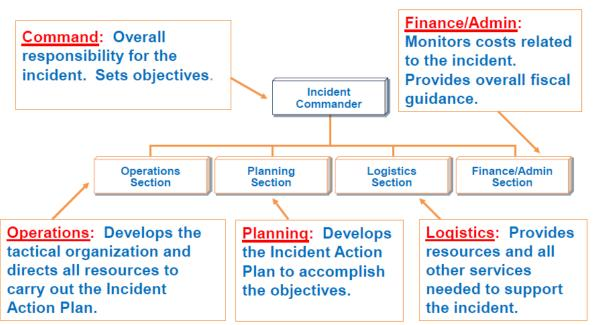
IS-244.b—Developing and Managing Volunteers

Municipal officials who participate in the Unified Command during larger emergencies should take ICS 300- Intermediate ICS for Expanding Incidents and ICS 400-Advanced ICS Command & General Staff for Complex Incidents classes, which teach participants about the Multi-Agency Coordination (MAC) system. These courses are offered throughout Connecticut annually. Many municipalities that have taken this training report that management of major emergencies is much smoother. The State Emergency Operations Center operates under the MAC system (See "The Response Phase," below).

The Incident Command System (ICS)

The Incident Command System (ICS) provides a standardized, flexible organizational structure by which an emergency may be managed, whether on scene by the senior fire official, for example, or at the local Emergency Operations Center by the CEO for a larger event. It is important that, in a major incident, the CEO clearly identify who is occupying the role of the Incident Commander.

The following chart provides a brief description of the major sections under ICS:



Basic Incident Command: Who Does What?

Sample ICS Forms and the Planning "P" can be found in Appendix M. More information on ICS may be found at the FEMA website https://www.fema.gov/national-incident-management-system.

Unified Command and Opening the Local Emergency Operations Center

When an incident occurs in your community that cannot be handled solely on scene, you may need to convene municipal leaders and subject matter experts in order to provide you with situational awareness and to help you make necessary decisions, such as whether to declare a state of emergency or request mutual aid. This group is known under ICS as the municipal Unified Command. The Unified Command allows municipal leaders to jointly provide managerial direction through a common set of incident objectives and strategies. The CEO may convene the Unified Command whenever he/she deems is necessary, including in anticipation of a planned event or potential emergency.

The Unified Command develops an Incident Action Plan, which allows you to determine priority actions that must be taken within a particular operational period, as well as who is responsible for which actions, and how you will all communicate with one another.

It is critical that you have the right people at the table for your Unified Command. For most emergencies, the Unified Command should include at a minimum your EMD, service chiefs (fire, police, EMS), local public health, school superintendent, public works, social services, and perhaps your town attorney and/or a representative(s) from the private sector in your community. If the event is a catastrophic one, representatives from human resources, and your designated long term recovery coordinator should be at the table as early as possible. If you have the ability to plan before the event strikes, as in the case of a potential hurricane, the full Unified Command should be convened to review existing plans and to prepare for potential outcomes.

Another key to coordinated planning and response is the Local Emergency Operations Center (LEOC). Just as the Governor convenes his/her Unified Command at the State EOC (See "Response Phase," below) you can bring your Unified Command and local leaders together at the LEOC to create a unified plan. Opening the LEOC helps to establish a common operating picture; facilitate operations; improve continuity; provide access to all available information, and; promote resource identification and assignment.

The Unified Command and the Local Emergency Operations Center can be used to manage both large and small incidents or events, as well as planned (non-emergency) and emergency events. Using these concepts in preparation for a planned event such as a fair or other community function can provide valuable training for a future unplanned emergency.

Emergency Support Functions

Emergency management professionals at the federal, state, and local levels use the concept of Emergency Support Functions (ESFs) to identify subject matter disciplines in order to coordinate emergency planning and response activities, as well as to organize mutual aid. The following is a list of the most common ESF groups:

- ESF 1: Transportation
- ESF 2: Communications
- ESF 3: Public Works and Engineering
- ESF 4: Firefighting
- ESF 5: Emergency Management
- ESF 6: Mass Care (including Housing and Human Services)
- ESF 7: Resource Support and Private Sector (Logistics Management)
- ESF 8: Public Health
- ESF 9: Search and Rescue
- ESF 10: Oil and Hazardous Materials Response
- ESF 11: Animal and Natural Resources
- ESF 12: Energy and Utilities
- ESF 13: Law Enforcement/Homeland Security
- ESF 14: Long Term Recovery and Mitigation
- ESF 15: External Affairs/Emergency Messaging

IV. EMERGENCY MANAGEMENT STRUCTURE AT THE STATE AND FEDERAL LEVELS

Division of Emergency Management and Homeland Security:

DEMHS is led by the Deputy Commissioner of the Department of Emergency Services and Public Protection (DESPP) with authority over the state's emergency management and homeland security programs, including the Connecticut Intelligence Center (CTIC). The State Emergency Management Director oversees the Office of Emergency Management, which includes, but is not limited to: Operations, Training and Exercise; Planning; Recovery; Hazard Mitigation, and; Radiological Emergency Preparedness (REP) (REP information may be found http://www.ct.gov/demhs/cwp/view.asp?a=1929&q=441512.) The State Emergency Management Director directs staff and operations regarding emergency management, including coordination with state, federal, local, and private sector entities.

DEMHS works under the broad authority of Titles 28 and 29 of Connecticut General Statutes. These laws detail the responsibilities of, among others, the Governor, DESPP/DEMHS, and local governments.

DEMHS has the responsibility for "providing a coordinated, integrated program for statewide emergency management and homeland security." (<u>Conn. Gen. Stat. §28-1a(a)</u>). This includes "the preparation of a comprehensive plan and program for the civil preparedness of the state and integrate and coordinate that plan and program to the fullest extent possible with the civil preparedness plans of the federal government and of other states." (<u>Conn. Gen. Stat. §28-5(b)</u>).

In the event of a serious disaster or of a sudden emergency, when such action is deemed necessary for the protection of the health and safety of the people, and upon the request of the local chief executive authority, the Governor or the Deputy Commissioner [of DEMHS] ...may authorize the temporary use of such civil preparedness forces . . . as s/he deems necessary. (Conn. Gen. Stat. §28-7(f)).

The Governor's authority under Title 28 includes the authority to:

- Declare a state of emergency (<u>Conn. Gen. Stat. §28-9(a)</u>);
- Designate such vehicles and persons as can be permitted to move, and the routes to be followed (<u>Conn. Gen. Stat. §28-9(b)(2)</u>);
- Control, commit and/or regulate resources (for example, <u>Conn. Gen. Stat. §§28-7(f)</u>, <u>28-11</u>);
- Order evacuations (<u>Conn. Gen. Stat. §28-9(f)</u>);
- Modify or suspend state statutes, regulations or requirements (<u>Conn. Gen. Stat. §28-9(b)</u>);
- Request federal assistance (Conn. Gen. Stat. §§28-9a, 28-9b. 28-9c);

- Manage the removal of debris or wreckage (<u>Conn. Gen. Stat. §28-9c</u>);
- Take such other steps as are reasonably necessary to protect the health, safety and welfare of the people of the state, to prevent or minimize the loss or destruction of property and to minimize the effects of hostile action. (Conn. Gen. Stat. §28-9(g)).

Under Title 28, each town or city must appoint an Emergency Management Director and must biennially submit to DEMHS a local emergency operations plan (LEOP) approved by the local emergency management director and the local chief executive officer, which is subsequently approved by the DEMHS Deputy Commissioner. See <u>Conn. Gen. Stat. §28-</u><u>7</u>, "Selecting the Local Emergency Management Director," and "The Local Emergency Operations Plan." The next biennial due date for the LEOP is no later than January 1, 2021.

See also <u>Conn. Gen. Stat. §28-8a</u> for statutory language regarding the powers of a municipal chief executive officer during an emergency. See "Municipal Emergency Management Powers." In 2007, the legislature also created an intrastate mutual aid system, which allows each municipality within the state to give or receive mutual aid. See <u>Conn. Gen. Stat. §28-22a</u> and "Town to Town/Regional/Intrastate Mutual Aid System."

Statewide Emergency Management and Homeland Security Advisory Council (DEMHS Advisory Council)

The DESPP/DEMHS Deputy Commissioner chairs the DEMHS Statewide Emergency Management and Homeland Security Advisory Council, which is comprised of representatives from local, state, federal, and private sector partners. The Advisory Council also supports a number of the DEMHS working groups that are designed to coordinate policy and planning using the Emergency Support Function (ESF) system. Examples of these groups/committees include:

- Public Safety Interoperability Executive Committee (ESF 2)
- Citizen Corps Advisory Council (ESF 5)
- Child Emergency Preparedness Committee (ESF-5)
- Regional Collaboration Committee (ESF-5)
- Incident Management Committee (ESF-5)
- Emergency Management Data Working Group (ESF 5)
- School Security Working Group (ESF 5)
- Homeland Security Working Group (ESF 5)
- Mass Care Working Group (ESF-6)
- Resource Support/Private Sector Committee (ESF-7)
- Medical Reserve Corps (ESF-8)
- Public Health and Medical Services (ESF-8)
- Urban Search and Rescue (ESF-9)
- SERC/HAZMAT (ESF 10)
- Energy and Utilities Work Group (ESF-12)

- State Long Term Recovery Committee (ESF-14)
- Emergency Messaging and External Affairs (ESF 15)
- Cyber Security Committee

For more information on DEMHS, please go to <u>www.ct.gov/demhs</u>.

DEMHS Training and Exercise

DEMHS' <u>Training and Exercise Unit</u> provides training classes and other related assistance to local governments, state agencies, and the public. DEMHS's training page at the agency's website contains course descriptions, a detailed training calendar, and either online or PDF format enrollment applications. Most emergency management training is offered at no cost to the student and most classes are open to the public. Priority for enrollment is given to local government, state agencies, and certain volunteer group applications received by the announced deadline.

The DEMHS Training Unit offers the G-191 Incident Command System/Emergency Operations Center Interface Course. This course can be delivered to one municipality or several municipalities at the same time. The course is designed for 7 hours with short breaks and concludes with a tabletop exercise. Please request this course 2-3 months in advance so that it can be tailored to your communities.

Information and enrollment procedures concerning the wide range of Independent Study and on-campus training courses offered by the national Emergency Management Institute (EMI) can be found at <u>https://training.fema.gov/emi.aspx</u>. On-campus course enrollment applications (FEMA Form 119-25-1) must be sent to the DEMHS Training and Exercise Unit for forwarding to EMI.

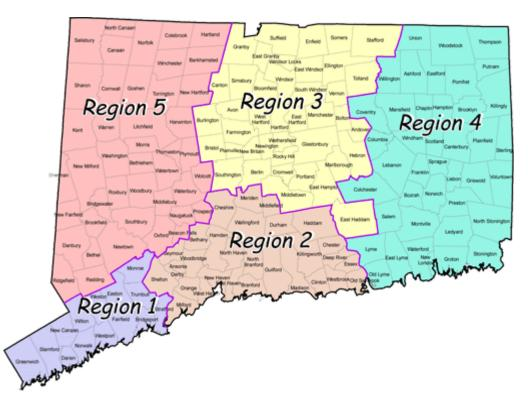
Federal Emergency Management Agency (FEMA)

DEMHS is the point of contact with the **Federal Emergency Management Agency** (**FEMA**). Connecticut is part of FEMA Region 1, which is made up of the New England States. FEMA, and its umbrella agency, the Department of Homeland Security, assign a number of liaisons to serve Connecticut.

Intentionally Blank

V. DEMHS REGIONS AND THE ROLE OF THE REGIONAL COORDINATOR/OFFICE

Connecticut's municipalities and two tribal nations are divided into five emergency preparedness planning regions. The five DEMHS Regional Offices, located in Bridgeport (Region 1), Middletown (Region 2), Hartford (Region 3), Colchester (Region 4) and Waterbury (Region 5), provide administrative support and planning assistance to local governments within their jurisdictions. During emergencies, the Regional Offices serve as resource coordinators and liaisons between towns and the State EOC.



Each Region is assigned a DEMHS Regional Coordinator who is responsible for providing assistance and guidance to local emergency managers within his or her region. Emergency management directors (EMDs) and municipal officials communicate directly with the DEMHS Regional Coordinator during all stages of emergency management. In addition, each DEMHS Regional Office has a planner who assists all communities within the region with planning and other preparedness activities. A secretary also staffs the DEMHS Regional Offices, providing invaluable support to the office and to the municipalities served.

Regional office contact information may be found on the DEMHS Website under the <u>Regional Offices</u> page.

Intentionally Blank

Region 1	Region 2	Region 3	Region 4	Region 5
State Police - Troop G	DESPP HQ	William A. O'Neill Armory*	State Police - Troop K	Rowland Gov Center
149 Prospect Street	1111 Country Club Rd	360 Broad Street	15-B Old Hartford Rd	55 West Main St., 3rd Fl
Bridgeport, CT 06601	Middletown, CT 06457	Hartford, CT 06105	Colchester, CT 06415	Waterbury, CT 06702
203-696-2640 (phone)	860-685-8105 (phone)	860-529-6893 (phone)	860-465-5460 (phone)	203-591-3500 (phone)
203-334-1560 (fax)	860-685-8366 (fax)	860-257-4621 (fax)	860-465-5464 (fax)	203-591-3529 (fax)
		*mailing address:		
		P.O. Box 1236		
		Glastonbury CT		
Region 1 (14)	Region 2 (30)	Region 3 (41)	Region 4 (44)	Region 5 (43)
Bridgeport	Ansonia	Andover	Ashford	Barkhamsted
Darien	Bethany	Avon	Bozrah	Beacon Falls
Easton	Branford	Berlin	Brooklyn	Bethel
Fairfield	Cheshire	Bloomfield	Canterbury	Bethlehem
Greenwich	Chester	Bolton	Chaplin	Bridgewater
Monroe	Clinton	Bristol	Colchester	Brookfield
New Canaan	Deep River	Burlington	Columbia	Canaan
Norwalk	Derby	Canton	Coventry	Colebrook
Stamford	Durham	Cromwell	East Lyme	Cornwall
Stratford	East Haven	East Granby	Eastford	Danbury
Trumbull	Essex	East Haddam	Franklin	Goshen
Weston	Guilford	East Hampton	Griswold	Hartland
Westport	Haddam	East Hartford	Groton City	Harwinton
Wilton	Hamden	East Windsor	Groton Town	Kent
	Killingworth	Ellington	Hampton	Litchfield
	Madison	Enfield	Killingly	Middlebury
	Meriden	Farmington	Lebanon	Morris
	Middlefield	Glastonbury	Ledyard	Naugatuck
	Milford	Granby	Lisbon	New Fairfield
	New Haven	Hartford	Lyme	New Hartford
	North Branford	Hebron	Mansfield Mashantucket Pequot	New Milford
	North Haven	Manchester	· · · · ·	Newtown Norfolk
	Old Saybrook Orange	Marlborough Middletown	Mohegan Tribal Nation Montville	North Canaan
				Oxford
	Seymour Shelton	New Britain	New London North Stonington	Plymouth
	Wallingford	Newington		
	West Haven	Plainville Portland	Norwich Old Lyme	Prospect Redding
	Westbrook	Rocky Hill	Plainfield	Ridgefield
	Woodbridge	Simsbury	Pomfret	Ridgeneid
	moodbhuge	Somers	Preston	Salisbury
		South Windsor	Putnam	Sharon
		Southington	Salem	Sherman
		Stafford	Scotland	Southbury
		Suffield	Sprague	Thomaston
		Tolland	Sterling	Torrington
		Vernon	Stonington	Warren
		West Hartford	Thompson	Washington
		Wethersfield	Union	Waterbury
		Windsor	Voluntown	Watertown
		Windsor Locks	Waterford	Winchester
			Willington	Wolcott
			Windham	Woodbury
1		1	Woodstock	· · · · · · · · · · · · · · · · · · ·

Intentionally Blank

VI. THE PHASES OF EMERGENCY MANAGEMENT

This Handbook reviews emergency management activities under the following four phases:

- Preparedness/Protection
- Response
- Recovery
- Mitigation

See also **<u>Presidential Policy Directive 8 (PPD-8)</u>**, describing the current national preparedness system.

Sometimes **Planning** and **Prevention** are also added as phases of emergency management. Planning occurs in connection with every phase, however, and while prevention is a critical piece of community preparedness, it is not the subject of this Handbook.

Checklists for the Four Phases of Emergency Management

In a collaborative effort by the DEMHS Regional Coordinators, four checklists (Preparedness, Response, Recovery, and Mitigation) have been developed for use by a local Emergency Management Director during an event. The checklists not only provide a guide to actions during a particular phase of an emergency, they also provide an overview of what a local emergency management program should address. The checklists are considered valuable guides before, during and after disasters.

See the following appendices:

Appendix G. Preparedness Checklist

Appendix H. Response Checklist

Appendix I. Recovery Checklist

Appendix J. Mitigation Checklist

Intentionally Blank

VII. THE PREPAREDNESS/PROTECTION PHASE

Key Players/Resources

Selecting the Local Emergency Management Director

As described above, the Local Emergency Management Director is a critical asset to the municipal Chief Executive Officer (CEO), performing "peace time" planning, training and exercise activities, representing the community at local, regional, and state events, operating as the key link to the DEMHS Regional Office, and assisting the CEO in times of emergency.

Under the National Response Framework (see "Emergency Management Legal Authorities" above), the local EMD has the day-to-day authority for overseeing emergency management programs and activities for the municipality. The local EMD does at the local level what DEMHS does at the state level. The local EMD reviews and approves the annual Local Emergency Operations Plan (see below), and serves on the CEO's Unified Command. See "Unified Command and Opening the Local Emergency Operations Center", above.

Among the other duties of the local Emergency Management Director in Connecticut is the administration of the statutory "LOYALTY OATH" (See Appendix F) to local volunteer civil preparedness force members such as the local Community Emergency Response Team (CERT) members. The Connecticut Statewide Citizen Corps Program Handbook, which includes CERT Team Standard Operating Procedures and activation forms are also available on the DEMHS website.

The local EMD is also responsible for recommending activation of volunteers under **Connecticut General Statutes Section 28-7(h)**. It is critical that the local EMD or other authorized local official ensure that volunteers are properly trained for all potential activities, since the EMD provides a certification to that effect at the time of activation.

Volunteer and non-governmental organizations are key resources for the municipal CEO and EMD. See Appendices B, C, D, and E for summaries of just a few such resources: American Red Cross (ARC); United Way 2-1-1; CT Volunteer Organizations Active in Disaster (CTVOAD), and; Connecticut Emergency Management Association (CEMA).

The local EMD works closely with municipal, state, and private sector partners to ensure that the municipality, including staff, volunteers, and the public, have the opportunity to participate in training and exercises throughout the year, in order to increase preparedness and resiliency. See "Emergency Management Structures at the State and Federal Levels – Training and Exercise", above, for information on the DEMHS Training and Exercise Unit.

As part of Governor Malloy's Emergency Planning and Preparedness Initiative (EPPI), DEMHS runs a statewide exercise each year, providing municipal, state, private sector, and federal partners with an excellent opportunity to convene their Unified Commands and review and exercise their plans and procedures.

The Local Emergency Operations Plan and Annexes

As mentioned above, another statutory duty of both the municipal CEO and the local EMD is to review and approve biennially the Local Emergency Operations Plan (LEOP) and its annexes as outlined in <u>Connecticut General Statutes Section 28-7(a)</u>. Under this statute, state or federal funding under Title 28 is contingent on approval of the LEOP.

It is important that the LEOP accurately reflects the municipality's capabilities, and provides up-to-date contact information of those with roles and responsibilities before, during and after an emergency. The best plan is one that is prepared with input from the many municipal emergency management partners including the EMD, CEO, public health director, public works director, human services, Red Cross, school district, fire, police, emergency medical services, and community members including those with access and functional needs.

LEOPs may include the following topics, within the body of the document, or in an annex:

- Direction and Control
- Resource Management
- Communications
- Radiological Protection
- Warning
- Situation Reporting
- Emergency Public Information
- Damage Assessment
- Evacuation
- Hazardous Materials
- Shelter/Mass Care/ Pets
- Health & Medical
- Terrorism/Bio-terrorism
- School Emergency
- Law Enforcement
- Public Works
- Fire Service
- Livestock
- Community Emergency Response Teams
- Functional Needs
- Cyber Security

LEOP annexes include:

- Mass Care, describing the way in which the municipality will address sheltering and feeding needs in an emergency; (click on the links below)
 <u>Mass Care Standards Guidelines</u> <u>Summary Tool</u>
- Energy and Utilities, providing basic contact information and communications flow;

Local Emergency Support Function #12 – Energy

• School Security and Safety. Under Public Act 13-3, Section 87, starting in July of 2014, each school district must annually submit a school security and safety plan for each school in the district. These plans are an annex to the LEOP.

Templates for the Mass Care and Energy and Utilities Annexes can also be found on the DEMHS website.

The LEOP should be available at the local EOC, used as needed and reviewed regularly, including for the annual statewide exercise. The LEOP will also be available at the DEMHS Regional Office.

Regional Emergency Planning Teams (REPT)

Each DEMHS Region convenes a Regional Emergency Planning Team (REPT). The REPT operates under bylaws that provide each municipal CEO within the DEMHS Region with a vote. Copies of the bylaws can be obtained from the DEMHS Regional Office. The REPT also includes other local, state, and private sector representatives from each of the emergency management disciplines. The REPT makes recommendations on how the region should best allocate its emergency management and homeland security federal grant dollars. The REPT also performs key emergency planning functions, including the establishment and implementation of the Regional Emergency Support Plan (RESP), as well as other forms of mutual aid. The REPT meets on a quarterly basis. Most REPTs also have an REPT Steering Committee that meets more frequently to discuss strategic and operational planning.

REPTs have also established Regional Emergency Support Functions (RESFs) that work on issues related to particular emergency management area such as transportation, communications, public works, fire, mass care, public health, search and rescue, etc... See "Emergency Management Structure at the State and Federal Levels", above, for common Emergency Support Functions.

This network provides easy, direct access to all available municipal, regional, State, Federal, and non- governmental resources when determined necessary by the local incident commander, a chief elected official/executive officer (CEO), or, in a declared

state civil preparedness emergency (may be commonly referred to as a disaster declaration), by the Governor.

Active and engaged participation in the REPT, its Steering Committee, and its RESFs ensure that a municipality has a voice in the emergency management planning and funding decisions made by the Region.

Regional Emergency Support Plans (RESP)

The creation of Regional Emergency Support Plans (RESP) is the result of an ongoing collaborative effort by the Division of Emergency Management (DEMHS) and local officials. The goal of this effort has been to provide Connecticut residents with the best possible emergency response during times of crisis, whether man-made or natural. The Plans have been adopted unanimously by CEOs and municipal officials in each of the five Emergency Management Planning Regions and the State of Connecticut. Basic knowledge of this Plan is an essential, valuable tool for every municipal CEO. More information on activation of the RESP is located below "The Response Phase – Activation of the Regional Emergency Support Plan".

Continuity of Operations/Government and Succession Planning

Continuity of operations helps ensure that essential functions continue during an emergency and its immediate aftermath. Essential functions include public safety, business services (payroll and purchasing), communication, computer and systems support, facilities maintenance, safety and security.

The municipal planning team should consider the following:

- Who will assume leadership roles if current leaders are not able to perform their duties?
- What provisions does the municipal charter or other legal authority have for succession?
- What are the priorities for re-establishing essential functions?
- How can municipal leaders ensure that the public will receive essential services during a prolonged incident?

For more information on Continuity of Operations Planning, you may wish to review the following power point from FEMA, <u>Continuity of Operations (COOP) Awareness</u> <u>Training</u> or take the following FEMA course:

IS-546.A: Continuity of Operations Awareness Course

Preparedness Activities at the State Level/State Response Framework

Many state agencies, including DEMHS, are engaged in emergency preparedness activities, including planning, training, and exercises. (See, for example, discussion of DEMHS Training and Exercise Unit, above.) The **State Response Framework (SRF)** describes the interaction of state government with local, federal and tribal governments, nongovernmental response organizations and other private sector partners, the media, and the public in implementing emergency response and recovery functions in times of crisis. In general, the Framework describes how the State of Connecticut and its partners will work together to support local governments and their residents in responding to disasters and emergencies. Appendices to the SRF include "Appendix A: Connecticut State Plans, Resources and Initiatives"; "Appendix B: Pre-Activation Framework"; and "Appendix C: the Governor's State Emergency Operations Center Standard Operating Procedures".

State Response Framework Concepts describes the general emergency operations concepts that normally apply in all disasters and emergencies requiring a state level response are described. The SRF outlines the general responsibilities of the various emergency management partners at the local, state, and federal government level, as well as the private sector.

Appendix A, Connecticut State Plans and Resources, lists the many plans, agreements, and resources available within the State of Connecticut in times of crisis. This section provides a menu of options for emergency planners and decision makers to consider in managing an emergency that has risen to the level of state involvement as well as for local emergency managers who may consider using many of these resources for a local incident (for example, volunteer teams, town-to-town intrastate mutual aid). These plans include the Radiological Emergency Response Plan, the Public Health Emergency Response Plan, and the State Fire Plan among many others.

Appendix B is the Pre-Activation Framework. Under Title 28, Chapter 517 of the Connecticut General Statutes, the Connecticut Department of Emergency Services and Public Protection (DESPP), Division of Emergency Management and Homeland Security (DEMHS), is responsible for emergency management and homeland security for the state. This framework document outlines pre-activation steps and articulates communications and coordination procedures between DESPP/DEMHS internal and external partners for a potential emergency. These activities are dependent upon the current situation status and may be scaled up or down at the discretion of the DESPP Commissioner, DESPP Deputy Commissioner for DEMHS, and the State Emergency Management Director.

Appendix C of the Framework contains the Standard Operating Procedures (SOPs) for the Governor's State Emergency Operations Center (SEOC). These SEOC SOPs provide the "operating instructions" for the Division of Emergency Management and Homeland Security (DEMHS) in management of the SEOC, including a description of the general roles and responsibilities of DEMHS personnel and others staffing the SEOC in response to any emergency.

Appendix D of the Framework contains the ESF 12 All Hazards Energy and Utility Annex, including the Make Safe Protocol, in order to facilitate the clearing of blocked roads and restoration of utilities in the aftermath of a major event.

The Radiological Emergency Preparedness (REP) Annex contains the State of Connecticut's Radiological Emergency Response Plan (RERP). Connecticut's REP program and plan is based on planning standards and evaluation criteria from federal quidelines (NUREG 0654/FEMA REP-1). It describes the regulations and responsibilities and capabilities of Connecticut's licensees, local and state government and private organizations in a radiological emergency. Nuclear licensees in CT (currently Dominion/Millstone and Connecticut Yankee ISFSI), contribute to a Nuclear Safety Emergency Fund which supports the maintenance of the RERP and equipment and supplies to support an emergency response at the local and state levels. The RERP details alert and notification systems, emergency responder equipment, a potassium iodide program, training, drills, exercises, public information and education. It is important to note that the plan also includes details on Connecticut's response to a radiological release from Indian Point in Buchanan, NY. DEMHS is responsible for the maintenance, training and exercising of these plans, and the Department of Energy and Environmental Protection; Radiation Division is responsible for participating in the development of the plans monitoring the nuclear power station, and maintaining the trained personnel and equipment to be able to measure environmental impacts and dose rates of any radiological release in order to protect the health and safety of the public.

The State Response Framework may be viewed in its entirety on the **DEMHS website**.

Governor's Emergency Planning and Preparedness Initiative (EPPI)

In the wake of Tropical Storm and the October Nor'easter in 2011, Governor Dannel P. Malloy directed State Emergency Management Director William J. Hackett of DEMHS to implement a comprehensive emergency planning and preparedness initiative (EPPI), including the creation of an all-hazards Energy and Utilities Annex to the State Response Framework, increased communications with utilities, and the institution of an annual statewide emergency preparedness exercise. State and municipal leaders supported these initiatives, which greatly enhanced the state's ability to respond to and recover from subsequent storms such as Super Storm Sandy and the February 2013 record-breaking blizzard.

The EPPI includes the establishment of working groups to address policy issues ranging from mass care to resource support. State, local, and private sector representatives serve on these groups providing valuable insight. In times of emergency, task forces

may be convened at the State EOC. These task forces are mission-centric groups, activated to address specific subject matter issues as they arise during an emergency.

DESPP/DEMHS Grants and Planning/Community Preparedness

Municipalities participate in a number of federal grants programs that focus on emergency management and/or homeland security. As discussed above, the Regional Emergency Planning Teams convene to consider how best to spend federal Homeland Security Grant Program funds at the local level. In addition, municipalities are eligible under the federal Emergency Management Performance Grant (EMPG) for funds to support their emergency management programs.

The DEMHS Regional Collaboration Subcommittee, made up of municipal, state, and private sector members, meets regularly to address planning and grants policy issues related to the DEMHS Regions.

Emergency management/homeland security grants that may be available to eligible communities include the following:

The State Homeland Security Grant Program (SHSGP)

The SHSP assists state, tribal, territorial, and local preparedness activities that address high-priority preparedness gaps across all core capabilities that support terrorism preparedness. All supported investments are based on capability targets and gaps identified during the Threat and Hazard Identification and Risk Assessment (THIRA) process, and assessed in the State Preparedness Report (SPR). For Connecticut, the local share of SHSGP funds are sub granted to a fiduciary for the Regional Emergency Planning Team (REPT) in each of the five DEMHS regions to support the sustainment of regional programs and projects.

Emergency Management Performance Grant (EMPG)

This federal funding directly supports the emergency management community. This critical assistance sustains and enhances state and local emergency management capabilities. Emergency Management Performance Grants (EMPG) Program provides funding to assist state and local governments in enhancing and sustaining their all-hazards emergency management capabilities. In Connecticut, 122 municipalities currently participate in the EMPG program. Municipalities can utilize their EMPG subgrants to support emergency management staff positions and municipal Emergency Operations Center (EOC) operations. DEMHS staff members work very closely with municipalities to assist in the implementation of this program.

Transit Security Grant Program

The Connecticut Department of Transportation is an eligible applicant for this competitive grant program as part of a cooperative effort with New York and New Jersey. This program provides funding for security and preparedness enhancements for designated transit systems.

Port Security Grant Program

The Port Security Grant Program (PSGP) is a risk-based grant program to support maritime security risk management. The vast majority of U.S. maritime critical infrastructure is owned or operated by state, local, and private sector maritime industry partners. PSGP funds available to these entities are intended to improve port-wide maritime security risk management; enhance maritime domain awareness; support maritime security training and exercises; and maintain or reestablish maritime security mitigation protocols that support port recovery and resiliency capabilities.

Disaster Funding

For more information on these programs, please see the following Recovery and Mitigation sections.

- Public Assistance (FEMA)
- Individual Assistance (FEMA)
- Small Business Administration (SBA)
- Hazard Mitigation Grant Program (FEMA)
- Disaster Community Development Block Grants
- Disaster Social Service Block Grants

For additional grants information, please see:

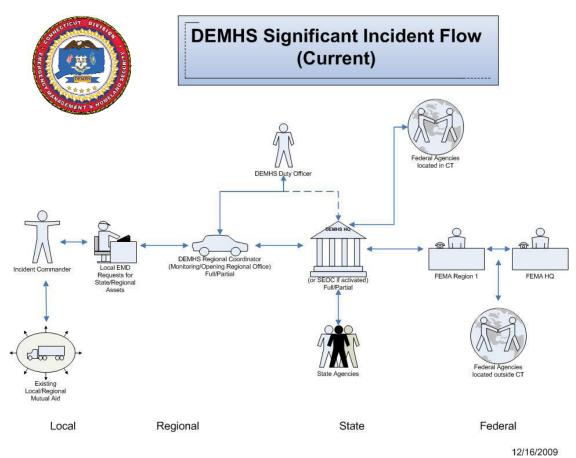
https://portal.ct.gov/DEMHS/Grants/Grant-Programs

Flood Mitigation Assistance

For more information on these programs, please see the Recovery and Mitigation sections which follow.

VIII. THE RESPONSE PHASE

The following chart shows the flow of an incident in Connecticut, starting with the local incident commander, and ending, if necessary, with a request for federal aid:



Municipal Emergency Powers under Title 28

Connecticut General Statutes <u>§28-1(8)</u> defines "local civil preparedness emergency" or "disaster emergency" as "an emergency declared by the chief executive officer of any town or city in the event of serious disaster affecting such town or city."

Under Connecticut General Statutes <u>§28-8a(a)</u>, "The chief executive officer of the municipality in which a major disaster or emergency occurs, or his designee, may take action as he deems necessary to mitigate the major disaster or emergency and to secure and preserve any documents and evidence pertinent to and necessary for a future investigation."

Under Conn. Gen. Stat. $\underline{\$28-7(f)}$ in the event of a serious disaster or of a sudden emergency, when such action is deemed necessary for the protection of the

health and safety of the people, and <u>upon request of the local chief executive authority</u>, the Governor or the Commissioner of DEMHS may authorize the temporary use of such civil preparedness forces, including civil preparedness auxiliary police and firefighters, as the Governor or Commissioner deems necessary.

All local CEOs and EMDs should obtain a copy of the Connecticut General Statutes, as amended, and refer to it for further reference. In particular, local officials should review Connecticut General Statutes <u>§§ 28-7</u> and <u>28-8a.</u>

Declaring a Local Emergency

Under Conn. Gen. Stat. §28-22a, "in the event of a serious disaster affecting any political subdivision of the state, the chief executive officer of that political subdivision may declare a local civil preparedness emergency." Once a local emergency has been declared, the affected jurisdiction is authorized to request aid and assistance from any other municipality within the state under the intrastate mutual aid system described in the Act. A municipal CEO may declare an emergency in anticipation of an event, in order to expedite and support the planning and preparation process.

When declaring a local emergency, immediately advise the DEMHS Regional Office, who will then notify the State Emergency Operations Center. The municipal charter or ordinances may contain additional information on the powers of the CEO or other municipal official in an emergency.

When an emergency is declared, alerting residents of the significance of the emergency should be paramount. A declaration of emergency helps to inform them of the significance of the event. (See Appendix F for a sample Local Declaration of Emergency)

Convening the Unified Command and Opening the Local Emergency Operations Center

Unified Command represents the best tool for managing any emergency or large scale event. It brings together local subject matter experts to help make decision making easier and well-coordinated. The Unified Command allows municipal leaders to jointly provide managerial direction through a common set of incident objectives and strategies. It is important to bring the right people to the table for the incident, including the EMD, Fire, Police, EMS, Public Health, Public Works, Red Cross, CERT Coordinator, School Superintendent, Social Services, Human Resources, utilities, and anyone else who is involved in public safety for the event in question.

Opening your local Emergency Operations Center (LEOC) has a number of benefits. Once the EOC is open, a request can be submitted for a utility representative to staff the EOC, providing enhanced communications regarding power status and restoration. The EOC helps to establish a common operating picture, facilitates long-term operations, provides ready access to available information, promotes resource identification and assignment, and brings the Unified Command and other local leaders together to create a unified plan and stronger problem solving.

It is important to create a unified Incident Action Plan (IAP) for a particular operational period (depending on the status of the crisis, this could be anywhere from a number of hours to a number of days). The IAP answers the questions: What do we want to do? Who is responsible for doing what? How do we communicate with one another?

Interfacing with Utilities

Maintaining a good working relationship with utilities is a key activity before, during, and after an emergency. Working with a group of local, state, and utility representatives, DEMHS created a **local ESF- 12 Energy and Utilities Annex** to the Local Emergency Operations and an E S F - 1 2 A n n e x t o t h e S t a t e R e s p o n s e F r a m e w o r k. The state annex includes a <u>Make Safe Protocol</u>, designed to coordinate road clearing among state, local, and utilities partners in order to speed up the restoration process. The Make Safe Protocol begins on p.33 of the ESF-12 Annex to the State Response Framework, which is linked above.

Local Mutual Aid Resources

Under the Connecticut Intra-state Mutual Aid System, codified in Connecticut General Statutes <u>§28-22a</u>, any city/town in Connecticut can provide any municipal asset to any other city/town, even if they do not have an existing written mutual aid agreement. The system does not affect any existing agreements, and is not limited in its effect to traditional mutual aid assets such as police and fire, but instead can be used to provide, for example, public works or other municipal assets to assist in an emergency response or recovery effort.

Activation of Volunteer Civil Preparedness Force Members/CERT



There are a number of volunteer civil preparedness groups that assist municipalities during emergencies. For example, over 6000 Connecticut residents have been trained as Community Emergency Response Team (CERT) volunteers in communities across the state. CERT teams are established under the auspices of a local official such as the fire chief or local emergency management director. CERT Teams can receive advanced training and provide assistance in shelter management, pet sheltering (ESF 11) and other missions.

If a properly trained CERT Team is activated by DEMHS in accordance with the Standard Operating Procedures which can be found in the <u>Connecticut Statewide</u> <u>Citizen Corps Program Handbook</u>. Team members can receive liability and workers compensation protection from the State. In order to receive these protections, a

volunteer civil preparedness force member must take a statutory loyalty oath. See Appendix E.

Also, under Connecticut General Statutes Section <u>28-8a</u>, a municipal CEO or his/her designee may request a person who is not a civil preparedness force member to render aid in any major disaster or emergency, and the person will receive certain workers compensation and liability protections, provided that s/he registers with the municipality as soon as practicable.

Activation of the Regional Emergency Support Plan (RESP)

NOTE FROM COST AND CCM: The Connecticut General Statutes explicitly assign responsibility for the welfare and protection of residents squarely on the shoulders of the First Selectman, Mayor, or Chief Executive Officer. Recognizing this, the Council of Small Towns (COST) and the Connecticut Conference of Municipalities (CCM) support maintaining and enhancing the Regional Emergency Support Plans (RESPs) that exist in each DEMHS Region. COST and CCM urge each responsible official to nurture, train, exercise, and use the Support Plan capability whenever possible in order to ensure these capabilities are fully understood and utilized by state and local officials during an emergency.

The RESP is the mechanism agreed to by the State and Local governments to provide the best possible timely response for our townspeople. It is imperative that local officials understand, train and frequently exercise their RESP.

The RESP lays out an overarching emergency support structure. This structure conforms to and is aligned with the National Incident Management System (NIMS) and the Incident Command System (ICS). A local CEO or incident commander (IC) may activate an RESP when he or she determines more assistance is needed than usual mutual aid may provide. In this situation, the following process may be followed:

- The IC informs the appropriate notification point to activate the RESP.
- The notification point alerts the Regional Duty Officer and the DEMHS Regional Coordinator who contacts the IC to ascertain what support is needed. [Some DEMHS Regions have established a Regional Duty Officer system, while others have not. In any case, once the RESP is activated, the DEMHS Regional Coordinator must be notified.]
- The Regional Duty Officer or the DEMHS Regional Coordinator then contacts the appropriate RESF Committee Chairs and tells them the IC's needs. The Regional Duty Officer may also activate a Regional Coordination Center if one exists. [Some DEMHS Regions have established a Regional Coordination Center, while others have not.]
- The RESF Chairs may call upon municipal, regional, or private resources as

requested by Incident Command.

- The Regional Duty Officer also contacts the DEMHS Regional Coordinator and requests any needed State resources.
- All requests should be generated through the local Incident Command System. Requests flow to the RESF committee at the Regional Coordination Center. As an additional benefit, RESF staff at the Regional Coordination Center may engage in planning to anticipate future local needs as the local situation evolves and future impacts to the region are identified. This planning takes place in collaboration with the local Emergency Operations Center.

The RESP is "municipal based", meaning the plan relies primarily on municipal-decision making and utilizing available municipal and regional resources. In any situation, local officials decide which of their resources are available. The Plan is synchronized with the four other DEMHS regions, so if sufficient resources are not available within one Region's towns, neighboring regions may contacted through their similar RESF support capability. All towns have pledged to respond similar to fire departments responding across town lines today. The RESP provides for integration of State and Federal support resources through the Regional Coordinator and DEMHS.

Other sub-regional plans, existing local plans, and existing "County" plans may be incorporated as annexes within the Appendix to the RESP. These existing plans give added strength and support to the RESF structure. The Plan does not usurp local Incident Command or operational aspects of existing plans. Like traditional mutual aid, the RESP is another support tool for the local CEO and IC and does not interfere with local management of an emergency.

Contact your DEMHS Regional Coordinator for copies of your RESP.

Using the Emergency Notification System

CT-Alert is Connecticut's statewide emergency notification system (ENS) program providing municipalities and the state with the ability to alert citizens in times of emergency. Commonly but incorrectly referred to as Reverse 911, CT-Alert allows incident commanders to send messages about evacuations, emergency shelter



Locations and other emergency public safety message to land-line, cellular and VOIP telephones. Messages can also be sent via email or FAX to any number of recipients within a specified geographic area. As municipal access to the CT-Alert system is through the local 9-1-1 Center serving the particular municipality, every CEO and EMD should consult with their

appropriate 9-1-1 Center before an emergency strikes to learn how to use the system. Additional information is available at <u>www.ctalert.gov</u>.

Commodities Distribution

Through its ESF 7 Resource Support Working Group, the State can implement commodities distribution in response to large scale emergencies. See <u>State</u> <u>Commodities Distribution Standard Operating Procedure</u>. At the local level, municipalities should identify possible points of distribution, as well as the personnel and equipment necessary to distribute commodities to their residents.

Mass Care/Sheltering

Mass care and sheltering are among the most important responsibilities that municipalities have during the response and recovery phases of an emergency. DEMHS convenes a Mass Care Working Group made up of local and state subject matter experts, as well as private sector representatives. One of the products of this Working Group is a Mass Care Annex to the Local Emergency Operations Plan. This Annex is designed to assist municipalities in planning their mass care responses to disasters, including feeding and sheltering. The Annex also provides guidance regarding warming/cooling/recharge centers, which can be opened by a community during the day to allow residents to eat, shower and recharge their electronic equipment before returning to their homes to sleep. These centers have been very successful during prolonged power outages.

DEMHS has also worked with its partners to create a template for a **multi-jurisdictional shelter** agreement, providing a mechanism for towns to join together to provide mass care to their residents. You can obtain the template from your DEMHS Regional Coordinator.

Local Situation Reports/Web EOC

In the event of a major disaster or emergency in the state, emergency responders at the local level of government will initially assess the situation and identify the need for response operations. One of the ways in which communities and state agencies can communicate with the State Emergency Operations Center is through Web EOC, a computer-based real-time information platform.

There are instances when an emergency or a disaster situation is greater than the response capabilities of local government, their mutual aid partners, or the DEMHS Regions. In the event of such an emergency, DEMHS is the state agency that local governments can contact to begin the process of effectively securing resources through the State Emergency Operations Center (State EOC). To begin this process, municipalities submit local Situation Reports to the DEMHS Regional Coordinator.

The local Situation Reports will be used to help determine the scope of the problem and to begin the process of obtaining supplemental state and federal disaster assistance.

The completed Situation Report should be submitted on Web EOC or emailed/faxed to the appropriate DEMHS regional office based upon the situation. Local Situation Report Instructions:

Initial Reports are to be submitted to the Regional Coordinator after the start of the emergency. Thereafter, regular reports are submitted until a final report is submitted. Reports may be submitted by phone, particularly early in an incident, in writing by email or fax, or on Web EOC once an incident has been opened. During large incidents, relying on a phone call to the DEMHS Regional Office may not be practical, since many people may be calling in at the same time. Web EOC allows both the municipalities and DEMHS to have a more accurate real-time picture of the effect of an incident on a regional or statewide basis. For prolonged events, municipalities should consider using standard ICS Forms to assist in the operational planning and response process. These forms are available on Web EOC as well as on the DEMHS website. In situations in which a municipality has lost communications capabilities such as Internet, phone, or fax, the high-band radio should be used to communicate with the DEMHS Regional Office.

DEMHS Communications

Each DEMHS Regional Office has multiple means of communication, which may include the following:

Telephone

The primary means of communication to a DEMHS Regional Office is over phone lines. The Regional Coordinators can also be reached 24-hours via cell phone.

Email

Each DEMHS employee has an email address. All Regional Coordinators and operations staff have 24-hour availability to send and receive emails. Local officials are reminded this is an excellent means of communications to use in contacting Regional Coordinators or state EOC personnel.

Web EOC

During emergencies, a Web EOC incident may be opened up, allowing towns to share information and providing a statewide situational picture.

DEMHS VHF Band Radio

DEMHS VHF radio system is comprised of five unique radio frequencies, one assigned to each DEMHS Region. This frequency is **used for emergency situations only** and not for local emergency operational channels. To call a DEMHS Regional office simply state: "Branford emergency manager to Region 2." Region 2 will respond. Then communicate your request. Keep in mind that every other Emergency Management Director in the region and the State EOC can hear what is being said. It is also likely that the Regional Coordinator may use this

system to call all or one local Emergency Management Director to communicate important information. At times, this will be faster than calling each local official.

State Trunked Radio System

Each town has been issued up to four portable radios on the 8Cal90/8Tac, a state trunked radio system, formerly known as Itac/Icall. These radios were issued to the Police Chief, Fire Chief, EMS and Emergency Management Director. This system provides radio interoperability at an incident, allowing communications between local and state command level personnel on scene. It also serves as a back up to the DEMHS VHF radio system.

Strategic Technical Reserve

DEMHS maintains a Strategic Technical Reserve (STR) of modern radio equipment which can be utilized following a catastrophic disaster to provide a means of communications. To request this resource, a Mission Request must be submitted to your Regional Coordinator. All equipment deployed from the STR must be returned in the same condition as it was received or it must be replaced.

Mobile Communications Vehicles

DEMHS maintains six Mobile Communications Vehicles (MCV) that are designed to support tactical communications. Although they are equipped to support a Command Post, they are not Command Post vehicles. The MCVs are strategically located in each DEMHS Region and operated by teams from host municipalities. To request this resource, a Mission request must be submitted to your Regional Coordinator.

Fax Machines

Fax machines can serve as a means to submit situation reports and requests for services as well as initial assessments. These reports should be faxed to the Regional Office who will review and if unable to provide assistance forward to the state EOC. Make sure to maintain and test your fax machines on a regular basis so they are available in the event of an emergency.

HAM Radio

The State EOC works with Amateur Radio Emergency Services (ARES) and Radio Amateur Civil Emergency Services (RACES) during local, regional, and national civil emergencies and natural disasters. ARES consists of licensed amateurs who volunteer their services and equipment for communications duty when disaster strikes. RACES is administered by local and state emergency management agencies and is supported by FEMA.

Satellite Phone System

Satellite telephones are also available for use by the staff at the state EOC. Each Regional office has two phones, one in the office and one in the Coordinator's vehicle. These numbers are to be used as a last resort communication system.

State Level Response

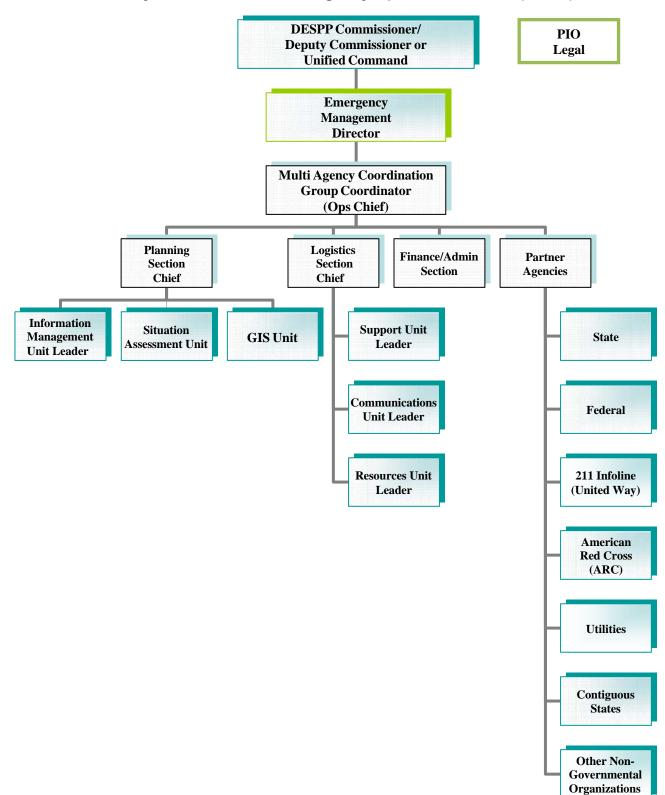
Governor's Unified Command:

Just as the municipal CEO convenes his or her Unified Command, the Governor convenes the state Unified Command, made up of state agency heads, utility executives, and officers from nongovernmental organizations, at the State Emergency Operations Center (SEOC). The Governor's Unified Command briefs the Governor on status and issues, providing the basis for informed decision making. In accordance with the State Response Framework, the Governor holds municipal conference calls as needed, in order to identify and address local needs. Public information also is coordinated from the SEOC, because it is critical that a consistent, accurate message is provided. The DESPP/DEMHS Public Information Officer works with the Governor's Public Information staff, as well as with other public information officers from state, local and non-governmental entities. DEMHS also uses social media such as Twitter.

<u>Multi-Agency Coordination Group System and the State Emergency Operations</u> <u>Center:</u>

DEMHS is part of the State of Connecticut's Multiagency Coordination Group (MAC) System under the Command and Management component of the National Incident Management System (NIMS). DEMHS' role is to coordinate and support incident management and lead Connecticut's MAC system and act as the MAC Group Coordinator. DEMHS has primary responsibility for development and implementation of the state's emergency management and homeland security program.

DEMHS works closely with local government emergency management directors, other state agencies, tribal nations, and federal agencies such as the Department of Homeland Security (DHS), to ensure a comprehensive, efficient, and effective response to emergencies and disasters throughout Connecticut.



MAC System in the State Emergency Operations Center (SEOC)

State Emergency Operations Center (SEOC)

The Governor's State Emergency Operations Center (SEOC) in Hartford provides the main coordination center which serves as a location from which the Multi Agency Coordination system (MAC) can operate. The five DEMHS Regional Offices are also part of the facilities component of the MAC, as are each State agency's individual EOCs and command centers. During an emergency, DEMHS staffs the SEOC, which is located in the **William O'Neill National Guard Armory, 360 Broad Street in Hartford**. If the incident warrants full activation, the State EOC is staffed 24 hours a day, seven days a week to respond to requests for assistance received from the 169 local governments and 2 Tribal Nations through the DEMHS Regional Offices. During non- emergency periods, DEMHS staff can be reached 24 hours/7 days per week through their office or cell phones, through the DEMHS Regional Offices, or by calling 860-566-3180.

During emergencies, the SEOC is also staffed with representatives (liaisons) of key state and private agencies. In addition, Emergency Support Function (ESF) Task Forces may be convened. The SEOC maintains communications with other single state agency EOCs, federal agencies and facilities, and private agency EOCs. Communications are maintained with the towns, cities and Tribal Nations of the state through the DEMHS Regional Offices.



The Connecticut Division of Emergency Management and Homeland Security website (www.ct.gov/DEMHS), Twitter, Facebook, and the Connecticut 211 Infoline are avenues of public information.

The State EOC staff coordinates everything from sandbags and generators to bulldozers for debris removal and helicopters used in rooftop rescues. As the state primary warning point, the State EOC:

- Transmits National Weather Service warnings and watches to localities.
- Monitors the Flood Observing and Warning System.
- Provides a state-level entry point to the Emergency Alert System (EAS).
- Links to the federal government for emergency alerts and resources.

Requesting Assistance from the State

During an emergency, when resources are currently not available within a municipality, assistance may be requested from the State. The request is made through the DEMHS Regional Office, and may include a request for specialized equipment or personnel, commodities, or additional mutual aid.

The State has a number of resources that may be available if needed, including the following assets:

Urban Search and Rescue (CT-TF-1)

The Urban Search and Rescue (USAR) Program is coordinated by the Connecticut Division of Emergency Management and Homeland Security (DEMHS). To request activation of the USAR team, please contact your DEMHS Regional Coordinator.

It is the primary mission of USAR Connecticut Task Force One (CT-TF-1) to provide a coordinated effort of personnel and resources to locate, extricate and provide immediate medical treatment to victims trapped within collapsed structures.

To accomplish this mission, volunteer CT-TF-1 members can deploy efficient and effective rescue technologies in a planned and measured response that mirrors the FEMA's guidelines on Urban Search & Rescue consistent with existing National Fire Protection Association Standards. Task Force capabilities include rapid mobilization to assist in natural or technical disasters.

Members of CT-TF-1 conduct search and rescue operations in a professional, ethical, and compassionate manner that will protect the dignity of the victims and the communities served.

Members of CT-TF-1 develop and maintain the highest level of skills and capabilities required when deployed to natural or technical disasters, including hurricanes, floods, conflagrations, explosions, earthquakes, or the use of weapons of mass destruction that result in events that are beyond the capability of local emergency service resources.

The USAR Team is based out of Brainard Airport located in Hartford, Connecticut.

USAR membership is a voluntary appointment, and it is the policy of CT-TF- 1 to accept and review all applications for team membership from all emergency service and related disciplines.

More information on CT-TF-1 may be found at:

https://portal.ct.gov/DEMHS/Emergency-Management/Resources-For-Officials/Urban-Search-and-Rescue

Medical Reserve Corps



The Medical Reserve Corps (MRC) provides teams of local volunteer medical and public health professionals who can contribute their skills and expertise throughout the year and during times of community need. There currently 23 MRC teams operating in each of the five DEMHS regions in Connecticut.

Under **§28-1(5)**, the state Department of Public Health (DPH) and its local and intrastate regional health partners are responsible for establishing and tracking the professional qualifications of MRC members. In order to be eligible for Title 28 protections and benefits, an MRC member must also satisfy the loyalty oath requirements of **§28-12**.

The following is a <u>summary</u> of the flow of a request for MRC activation by DEMHS, which is described in more detail in the Standard Operating Procedure found on the DEMHS website. For purposes of Title 28 protection, "activation" means both training in preparation of, and response to, an emergency. It is not anticipated that Title 28 protection will be sought for routine, regularly-scheduled meetings of the MRC:

- The local Emergency Management Director submits request for activation to DEMHS Regional Coordinator. Request includes roster of MRC members likely to be activated;
- DEMHS Regional Coordinator reviews and if approval is recommended, submits request to DPH;
- DPH reviews and if approval is recommended, submits request to DEMHS State Emergency Management Director,
- DEMHS State Emergency Management Director reviews and approves or disapproves, and notifies the DEMHS Regional Coordinator, who notifies the requesting jurisdiction of approval or disapproval.

If the request is an imminent emergency, the local EMD may orally request the approval of the DEMHS Regional Coordinator, who will notify the DEMHS Director immediately. The local EMD must follow up with a written request as soon as possible, but not more than 48 hours after the initial request is made.

Behavioral Health Regional Crisis Response Teams

These teams operate under the auspices of the state Department of Mental Health and Addiction Services and the Department of Children and Families, and are available to assist municipalities during crises. To request activation of a team, please contact your DEMHS Regional Coordinator.

Incident Management Teams

During complex or lengthy emergencies, the incident commander may request the assistance of a regional volunteer incident management team. These teams do not replace the incident commander, but they can provide support and expertise in the form of trained personnel who can assist in the management of the incident. To request activation of a team, please contact your DEMHS Regional Coordinator.

Mobile Field Hospital



The Ottilie W. Lundgren Memorial Field Hospital is a mobile hospital under the auspices of the Department of Public Health. The hospital is transportable and has the ability to provide safe shelter and medical care in the event of an emergency. The hospital can be activated in 25-bed units. In

its full capacity, the mobile hospital can hold up to 100 hospital beds and is able to support medical equipment necessary to treat patients in a large-scale event. To request activation of all or part of the field hospital, please contact your DEMHS Regional Coordinator.

Interstate Mutual Aid - Emergency Management Assistance Compact (EMAC)

The Emergency Management Assistance Compact (EMAC) provides form and structure to interstate mutual aid. Currently, all states are members of EMAC. In Connecticut, the provisions of EMAC can be found in Title 28, Conn. Gen. Stat. **§28-23a**. It establishes procedures whereby a disaster-affected state can request and receive assistance from other member states quickly and efficiently. It resolves two key issues up front: liability and reimbursement.

- The requesting state agrees to assume liability for out-of-state workers deployed under EMAC.
- The requesting state agrees to reimburse assisting states (once proper, EMAC-specific documentation is provided) for all deployment-related costs.

Self-dispatching responders are not entitled to any protections under Title 28.

States may only request EMAC interstate assistance or respond to a request for EMAC assistance with the permission of the Governor.

Each member state has a number of authorized contacts who can implement the EMAC process for their state.

If a state suffers or expects to suffer a major disaster and needs assistance from another state, the State Emergency Management Director or other authorized representative of the affected state may request the deployment of an EMAC advance team, which will coordinate EMAC request/assistance.

DEMHS has established a team of EMAC officers in Connecticut to receive requests and request services when needed.

More information on EMAC may be found www.emacweb.org.

International Emergency Management Assistance Compact

Working with the New England states and the eastern Provinces of Canada, the State of Connecticut, through DEMHS, is a member of the **International Emergency Management Group (IEMG)**, which operates under the International Emergency Management Assistance Compact (IEMAC) to provide mutual aid to one another in times of emergency. The IEMAC is found in Connecticut General Statutes §28-22d. Intentionally Blank

IX. THE RECOVERY PHASE

Identifying a Long Term Recovery Coordinator

One of the first steps in establishing a strong recovery program in a community is to identify a long term recovery coordinator. In most municipalities, this is a volunteer position. Although this individual will work closely with the local emergency management director, the long term recovery coordinator does not need to be an expert in emergency management, but rather someone who has a strong basis in community development and knowledge of the community's demographics, such as a municipal planner.

Recovery is something to plan for and think about before an event, so that plans can be implemented when the community is at its most vulnerable. Recovery plans should therefore occur before an emergency happens, and communities should continue to include recovery planning during typical emergency management planning.

The long term recovery coordinator may perform these functions:

Pre-Disaster Responsibilities:

- Serve as a primary point of contact for disaster recovery preparedness;
- Establish and maintain contacts for disaster recovery resources and support systems. When contracting for recovery services careful attention must be paid to compliance with FEDERAL PROCUREMENT REQUIREMENTS (guidance can be found at on the DEMHS website).
- Promulgate principles and practices that further resiliency and sustainability in development and strategic planning initiatives.

Post-Disaster Responsibilities:

- Lead the creation and coordinate the activities of local recovery-dedicated organizations and initiatives;
- Work with state officials to develop a unified and accessible communication strategy;
- Participate in damage and impact assessments with other recovery partners;
- Organize recovery planning process for the community;
- Ensure inclusiveness in the community recovery process;
- Communicate recovery priorities to the State and Federal partners;
- Incorporate critical mitigation, resilience, sustainability and accessibility-building measures into the recovery plans and efforts;
- Lead the development of the communities recovery plans and ensure that they are publicly supported, actionable and feasible based on available funding and capacity;
- Collaborate with State, Federal and other stakeholders to raise financial support for the communities recovery;
- Work closely with the recovery leadership at all levels to ensure well-coordinated, timely and well executed recovery; and
- Develop and implement recovery progress measures and communicated adjustments and improvements to applicable stakeholders and authorities.

Debris Management

In the event of a disaster, the Governor may activate the state debris management and state debris monitoring contracts and will authorize the Interagency Debris Management Task Force (IDMTF). IDMTF members include DESPP/DEMHS, the Department of Energy and Environmental Protection (DEEP), the Department of Administrative Services (DAS), and the Department of Transportation (ConnDOT.) During the recovery phrase, the IDMTF will disseminate debris management information periodically to the towns through the DESPP/DEMHS Regional Coordinators, CCM, COST, and other channels of communication. For more debris management information, see Appendix O, and DEEP's disaster debris management website.

FEMA strongly encourages and expects local municipalities to have a coordinated debris management plan developed in advance of a debris-generating event to expedite the response and recovery process. The type of pre-event preparation and planning undertaken by local municipalities includes:

- Pre-identifying potential Debris Management Sites (DMS) preferably on municipal property, but also on private property (under lease agreement) when suitable;
- Preparing pre-event contracts for debris management and removal and for the monitoring of the debris removal contractors; and
- Pre-planning communication, with the use of various methods of information dissemination, about debris clean-up to residents and businesses.

Donations and Volunteer Management

Effective management of unsolicited donations and volunteers is a key component to recovery. The State of Connecticut has an agreement with Adventist Community Services to assist with large scale donations management within Connecticut. In addition, DEMHS encourages the establishment of trained Community Emergency Response Teams and other recognized volunteer civil preparedness forces to assist communities in times of emergency. For the federal perspective on donations and volunteer management, please see www.fema.gov for the Volunteer and Donations Management Support Annex.

In addition, under state law, a municipal Chief Executive Officer or his/her designee may request an individual to provide aid in any major disaster, emergency or attack, and, if the person registers with the municipality, may receive certain compensation benefits. See Connecticut General Statutes Section **28-8a**.

Presidential Major Disaster Declarations and Preliminary Damage Assessments (PDAs):

The purpose of a Preliminary Damage Assessment (PDA) is to assess the overall impact of an event on the State and its municipalities, tribal nations, and residents. Information collected during the PDA is used to support any gubernatorial request for a Presidential major disaster declaration under the federal Stafford Act, which may provide federal disaster assistance to municipalities, state agencies, eligible non-profit organizations, businesses, and/or individuals. PDA results are used by federal officials to determine if federal damage thresholds or "indicators" have been met. PDAs must be conducted in accordance with, and as required by, federal regulations.

PDAs are organized, systematic field surveys of the affected area(s) by joint Federal/State PDA teams. These Teams are assisted and guided by local officials who have knowledge of where the significant damage areas are and how best to move around and through their jurisdiction safely and efficiently.

Generally, the PDA is accomplished in two steps. First, the State will send out Initial Damage Assessment (IDA) surveys to municipalities, requesting that the forms be completed and returned to the State for initial evaluation. Data from the IDA is used to identify the nature, scope, and location of damages and will assist in, among other things, identifying the number and type of PDA Teams needed and where they need to be deployed. Joint Federal/State PDA teams will develop cost estimates of response and recovery operations with the cooperation of, and based on the input provided by, local officials. These official results will be compiled into financial impact data by county and statewide, which will then be compared to established indicators and provide a basis for the Governor to develop a request for a Presidential Disaster Declaration and for the President to evaluate the need for Federal assistance with the recovery effort.

There are two types of PDA teams, Individual Assistance Teams (IA) Teams and Public Assistance Teams (PA) Teams. IA Teams assess impacts upon private property including homes, individuals, and businesses. PA Teams assess damages to public infrastructure and estimate other public expenditures for such things as debris removal, emergency response efforts, etc.

Municipalities may be surveyed by IA Teams, PA Teams, or both depending upon the nature of damages sustained. IA and PA teams will usually arrive independently of one another.

Chief Executive Officers (CEOs) and/or the Emergency Management Directors (EMDs) of disaster-impacted communities will be contacted by the PDA coordination team or the appropriate DEMHS Regional Coordinator, who will work with the municipality to schedule the IA/PA Team's visit. CEOs and/or EMDs provide the name and phone number of a local point of contact for each PDA team to call prior to the team's arrival in the municipality.

The Federal/State PA teams

Local officials collect the following information and personnel to be available for the PDA Teams at the time the teams reach the agreed- upon rendezvous point:

- A breakdown of the local budget (minus education figures) showing <u>amounts</u> <u>appropriated for the current fiscal year and current balances for</u>:
 - the Highway/Public Works Department;
 - road maintenance;
 - total local budget (minus education);
- Public works director or town engineer, and other local officials desiring to participate in the assessment of damages to municipal facilities;
- Local road maps for use by the PDA team;
- A comprehensive list of infrastructure, facilities, and equipment damaged as a direct result of the event;
- Most recent bridge inspection reports for any damaged bridges;
- Information regarding insurance coverage on municipal facilities;
- Careful documentation of all disaster response and recovery costs should be initiated at the onset of any event, this will facilitate receipt of maximum reimbursement should a Federal Disaster Declaration result from the event;
- Estimates of payable hours or overtime worked and still to be worked by local government employees in response to the event;
- Other costs to local government of responding to the emergency including the costs of purchases, rentals and emergency work by contractors.

The Federal/State IA teams will require the following:

- Local road maps;
- Logs of trouble calls from residents and businesses to local fire, police or other municipal agencies;
- Information regarding the number of shelters/centers opened by the municipality or with other municipalities, including estimated numbers of occupants/visitors;
- Escort by local officials with knowledge of areas affected by the disaster.

Local officials should guide both IA and PA teams to <u>all areas of significant damage</u> in the municipality. To ensure that acceptably accurate estimates for repair or replacement of public facilities are developed, the local public works director or other qualified municipal official(s) should participate in the PDA. Such local participation is essential to adequately describe for Federal/State PA teams a damaged or destroyed public facility as it existed prior to the disaster.

Presidential Disaster Declarations

Under the Stafford Act, the Governor may request that the President issue an Emergency Declaration, including a Pre-landfall Declaration. This type of declaration may provide direct federal assistance to the state, including the pre-staging of assets, as well as limited reimbursement of some emergency protective measure expenses incurred at the state and local levels. As with the Presidential major disaster declarations, FEMA has set very specific thresholds that must be met before such a declaration will be issued.

Disaster Relief Funding

If the state receives a Presidential Major Disaster declaration, certain FEMA funding programs may be opened. In addition, Small Business Administration loans may become available, both in the wake of a major disaster or, in some cases, as the result of business losses from a fire or other more localized emergency. Disaster relief funding may come from a variety of sources, including the federal Departments of Housing and Urban Development (HUD), Agriculture, Health and Human Services, the Federal Highway Administration, or the Natural Resource Conservation Services.

In order to qualify for FEMA Disaster Assistance programs, the State must demonstrate disaster damage thresholds and the impact of the disaster on the residents, communities, businesses etc. The Governor must submit a request for a Presidential Disaster Declaration specifying the counties and Disaster Programs requested.

Public Assistance

The mission of the Federal Emergency Management Agency's (FEMA) Public Assistance (PA) Grant Program is to provide assistance to State, Tribal and local governments, and certain types of Private Nonprofit organizations so that communities can quickly respond to and recover from major disasters or emergencies declared by the President.

Through the PA Program, FEMA provides supplemental Federal disaster grant assistance for debris removal, emergency protective measures, and the repair, replacement, or restoration of disaster-damaged, publicly owned facilities and the facilities of certain Private Non-Profit (PNP) organizations. The PA Program also encourages protection of these damaged facilities from future events by providing assistance for hazard mitigation measures during the recovery process. There is usually a 75-25 cost split between FEMA and the municipality or state agency.

Individual Assistance

If the President declares a Major Disaster Declaration and authorizes Individual Assistance (IA), residents in declared counties can register with FEMA for disaster assistance. Assistance may include Housing Assistance (HA) and Other Needs Assistance (ONA). The maximum amount of assistance that a person/household may receive is adjusted annually and published in the Federal Register.

Small Business Administration Disaster Loan Program (SBA)

When the Individual Assistance Program is authorized, the SBA Disaster Loan Program is also released in declared counties. The Disaster Loan Program includes Physical Damage Loans for homeowners, renters, and businesses and the Economic Injury Disaster Loan Program for businesses.

When a disaster does not meet FEMA thresholds for a disaster, the State may seek an SBA only declaration. The SBA declaration criteria for the number of damaged units is much lower and can provide disaster assistance in the form of loans following smaller scale disasters.

National Disaster Recovery Framework and State Disaster Recovery Framework

Recognizing that recovery may involve many federal agencies in addition to FEMA, the federal government has created a National Disaster Recovery Framework (NDRF). The NDRF identifies a number of recovery support functions, and creates the positions of Federal Disaster Recovery Coordinator and State Disaster Recovery Coordinator to aid in the long term recovery of affected municipalities. The State Disaster Recovery Framework, ESF 14, which provides a framework for state-level support of recovery efforts through partnerships with local, state, non-governmental and federal organizations, can be found on the DEMHS website.

Statewide Long Term Recovery Committee

The State Long Term Recovery Committee (SLTRC) is a group of local, state, federal, and private sector partners working together to enhance long term recovery from previous disasters and to plan and prepare for future events. The SLTRC is the state's ESF-14 entity.

X. THE MITIGATION PHASE

State and Local Mitigation Plans

The State Natural Hazard Mitigation Plan (NHMP) not only identifies strategies and mechanisms for successful implementation and continuation of preparedness, response and recovery measures due to a natural hazard, but also enables the State to receive Federal assistance for permanent work under the FEMA Public Assistance program, and secure Federal Hazard Mitigation Assistance funds which support rebuilding efforts and foster long term recovery.

In order to secure HMGP, FMA or PDM funding, a municipality must have a current Local Natural Hazard Mitigation Plan or be a part of a Regional plan that has been approved by FEMA. This plan also ensures that a community is better prepared for all types of natural disasters that may affect its residents.

Pre-Disaster Mitigation (PDM)

The PDM Program is designed to assist States, Territories, Tribal governments, and local communities to implement a sustained pre-disaster hazard mitigation program to reduce overall risk to the population and structures from future hazard events, while also reducing reliance on Federal funding in future disasters. Although the program is competitive, states receive a set aside of \$575,000 federal share.

Flood Mitigation Assistance (FMA)

The goal of the FMA program is to reduce or eliminate claims under the National Flood Insurance Program (NFIP). Eligible applicants include States, Indian Tribal governments, and local communities. Projects must directly benefit structures insured under the NFIP.

Hazard Mitigation Grant Program (HMGP)

The Hazard Mitigation Grant Program (HMGP) provides grants to states and local governments to implement long-term hazard mitigation measures after a major disaster declaration. The purpose of the HMGP is to reduce the loss of life and property due to natural disasters. The HMGP is authorized under Section 404 of the Robert T. Stafford Disaster Relief and Emergency Assistance Act. This funding represents a percentage of the FEMA Public Assistance disaster funding received in the state as the result of a Presidential Major Disaster Declaration.

Public Assistance 406 Mitigation (PA 406 HMP)

Mitigation measures which are associated directly with the damaged element of a public facility may be incorporated into the rebuilding efforts during the direct aftermath of a Presidentially Declared disaster when FEMA Public Assistance funds are authorized.

Intentionally Blank

APPENDIX A

Connecticut Volunteer Organizations Active in Disaster (CTVOAD)

CTVOAD Mission

To provide a liaison with the volunteer organizations that provide disaster services in Connecticut so that their capabilities and resources will be effectively coordinated with local, state and federal agencies to meet the needs of disaster victims.

Organization

- The Connecticut Voluntary Organizations Active in Disaster (CTVOAD) is an organization whose purpose is to coordinate the interaction between voluntary disaster relief agencies and government disaster response activities in accordance with the local, state, and federal disaster response plans. The CTVOAD is an affiliate of the National Voluntary Organizations Active in Disaster (NVOAD).
- Members of the CTVOAD include the major organizations that have resources, developed plans and implemented preparatory actions to provide assistance in disasters that occur in Connecticut. The capabilities of these organizations include sheltering; mobile and fixed feeding; repair and reconstruction of homes; clean-up; counseling; storage and distribution of bulk food; clothing and household goods; child care and many other services. They are frequently called on by their parent organizations to respond to disasters in neighboring states and often provide funding and relief supplies for disaster victims worldwide.

Concept of Operations

- During normal operations, the CTVOAD will participate in statewide exercises to assist in the development of local and state disaster response capabilities.
- The CTVOAD will receive all situation reports, weather briefings, notifications and alerts that are distributed by the State Emergency Operations Center (State EOC) to state agencies.
- When disaster strikes, the CTVOAD contact designates a liaison to continue communication with the State EOC and report to the State EOC if necessary.
- Each member organization maintains contact persons and resource lists to respond to requests from the liaison at the State EOC. Each member organization coordinates the response of its services and provides status reports to the liaison at the State EOC.
- The CTVOAD functions in the State EOC as part of the ESF 6 Mass Care Task Force.

- The CTVOAD liaison will link member organizations with local emergency managers, local voluntary agencies, and state and federal agencies that are providing assistance in the affected areas.
- The CTVOAD liaison will coordinate with other support functions in the State EOC to provide assistance to member organizations (i.e. transportation, communication resources, information on road conditions, etc.).
- The CTVOAD will collect, compile and report information on the status of activities and resources of CTVOAD member organizations in accordance with the CEOC requirements.
- When there is no government disaster declaration, the CTVOAD will continue to assist member organizations that provide additional assistance in meeting disastercaused needs that are beyond the resources of the individual disaster victims.
- When the President declares a major disaster and the Federal Emergency Management Agency implements a range of assistance programs available to individuals and families, the CTVOAD will continue its liaison role with member organizations active in the disaster area.
- When the response and recovery phases of the disaster operation are completed, CTVOAD will participate in evaluation procedures initiated by DEMHS.

Ken Dumais, Strategic Planning and Community Preparedness **CT Department of Emergency Services and Public Protection** Division of Emergency Management and Homeland Security 1111 Country Club Rd Middletown, CT 06457 Phone: 860-685-8151 Email: kenneth.dumais@ct.gov

APPENDIX B

Structure of American Red Cross in Connecticut

www.redcross.org/local/connecticut 1-877-CT-REDCROSS

The American Red Cross, as an independent voluntary agency, in cooperation with town and local governments, will provide Red Cross Disaster relief in keeping with its Mission Statement and its Disaster plan. The Red Cross will function either cooperatively or unilaterally, with its own supervision.

MISSION STATEMENT OF THE AMERICAN RED CROSS

The American Red Cross, a humanitarian organization led by volunteers and guided by its Congressional Charter and the Fundamental Principles of the International Red Cross Movement, will provide relief to victims of disaster and help people prevent, prepare for, and respond to emergencies.

SERVICES PROVIDED BY THE AMERICAN RED CROSS

Disaster relief assistance will include emergency mass care and assistance for individuals with urgent and verified disaster-caused needs. It is provided to:

- Sustain human life.
- Reduce the harsh physical and emotional distress that prevents those affected by disasters from meeting their own basic needs.
- Promote the recovery of those affected by disasters when such relief assistance is not available from other sources.

American Red Cross services not specifically defined below may be addressed on a case-by-case basis.

Mass Care:

- Provides shelter operations, fixed, and mobile food service to those affected by disasters and emergency workers in the disaster area.
- May provide for bulk distribution of supplies and commodities to people affected by the disaster.

Disaster Health Services:

- Provides for the delivery of American Red Cross health services in Red Cross facilities on a disaster relief operation.
- Arranges for emergency and additional assistance in meeting individual or family health needs.
- Provides health services staff in Red Cross shelters.

Disaster Mental Health Services:

- Provides for the delivery of mental health services on a disaster relief operation.
- Collaborates with local community mental health providers in ensuring that appropriate human and material resources are available to meet the emergency and/or long-term emotional needs of the affected individuals, families, and communities.
- The Red Cross is the coordination Disaster Mental Health agency for all aviation disasters (per Federal Aviation Act of 1996).

Disaster Reunification:

- Provides response to inquiries from immediate family members outside a disaster area about the health and well-being of individuals and families within a disaster area.
- Collects information about such persons, as it becomes available, to facilitate reunification services within the affected area.

Recovery:

- Provides emergency relief assistance to affected individuals and families.
- Refers persons affected by the disaster to the resources of government and/or nongovernment agencies on a case-by-case basis.
- Assistance is based on urgent, verified, disaster-caused needs.
- Participates in unmet needs committee after the disaster.

Disaster Assessment:

- Assesses the size, scope and geographical boundaries of a disaster area.
- Red Cross workers must have access to the affected area.
- Determines the level of damage to residential dwellings within the affected areas.
- Develops and distributes statistical data related to the effects of a disaster and demographics of the affected population.

Blood and Blood Products:

 Hospitals will have access to blood and blood products as per existing agreements with American Red Cross Blood Services – Connecticut Region.

Government Liaison:

 The American Red Cross will coordinate its relief activities with federal, state, and local authorities and government units through designated Red Cross government liaisons. In addition, the Red Cross collaborates with other non-governmental partners including the VOADs.

Advocacy/Mitigation:

 The American Red Cross will advocate effective federal, state, and local government programs that will meet the recovery needs of disaster victims. It also will advocate programs and legislation that may mitigate future disaster damage and loss of life including providing preparedness information and educational programs.

EXCLUSIONS

All American Red Cross disaster relief assistance is based on the premise that those affected by disasters are ultimately responsible for their own recovery. Disaster relief assistance will be provided in a uniform fashion using nationwide standards. However, disaster relief assistance will **not** include:

- Transportation of disaster victims and non-Red Cross Emergency workers.
- Shelter for people who, due to medical or mental health conditions, are unable to care for themselves. The health of the community is the responsibility of the local public health authority. Red Cross shelters are typically not used for people evacuating from hospitals, nursing homes, assisted living and other situations requiring medical attention.*
- Shelter for animals other than certified service animals.*
- Decontamination or radiological monitoring of victims or emergency workers.
- Services in areas that have been deemed unsafe.
- Assign of dollar figures to damages. Complete damage assessment is the town's responsibility.*
- Notification of a fatality to friends and relatives.*

*Note: The Red Cross may assist in the areas noted above in collaboration with local officials and via the Unified Command structure.

All American Red Cross Assistance is free.

The American Red Cross in Connecticut To contact your local office, call 1-877-287-3327 (1-877-

CTREDCROSS) or visit <u>www.ctredcross.org</u>

Office	Address	DEMHS Region
Bridgeport	158 Brooklawn Avenue	1
Darien	39 Leroy Avenue	1
Milford	1 Plymouth Place	2
Farmington	209 Farmington Avenue	3
Montville	1031 Route 32	4
Southbury	385 Main St. South	5

Intentionally Blank

APPENDIX C

United Way 2-1-1



The Connecticut Infoline (211) provides a single point of contact for the general public to call and receive current, accurate information regarding a specific event or threat. DEMHS determines the need for

a public inquiry operation in a disaster or emergency situation and initiates activation of the 211 Infoline based on that need.

The 211 Infoline serves a dual purpose. It disseminates information by responding to requests from the public and gathers information by identifying trends, inaccurate information, misunderstandings, or misperceptions reported by the public or reflected by their inquiries.

What is 2-1-1 Connecticut's role in disasters or emergency events?

- Connecticut's free, confidential information and referral and crisis intervention service.
 - During emergencies or disasters, residents can dial 2-1-1 or visit www.211ct.org to get information about the emergency/disaster and where and how to access the resources to assist residents to meet their basic needs, including food, clothing and emergency shelter locations.
 - During disaster activations and drills, a 2-1-1 liaison is present at the state Emergency Operations Center to help facilitate the flow of information. For example, 2-1-1 Connecticut participates in the state's annual Millstone nuclear power plant drills.
 - Through an MOU with the Department of Emergency Management and Homeland Security (DEMHS), during emergencies 2-1-1 serves as the State's resource for centralized rumor control and information dissemination. In addition, 2-1-1 analyzes caller data to identify emerging needs and trends. This information is provided to DEMHS to help inform the response and/or recovery efforts.
 - 2-1-1 is able to adapt non-emergency information gathering and services delivery procedures to meet the circumstances of specific emergencies or disasters. For example, as requested by DEMHS, 2-1-1 collects storm damage reports or volunteer offers of support by developing customized surveys specific to the event. During emergencies, 2-1-1 aggressively seeks new and updated information and disseminates such information to individuals/agencies impacted by the emergency or disaster. Municipalities can ensure that their disaster related services and information are available to the public via 2-1-1 by submitting new information and updates to infodepartment@ctunitedway.org.

- Connecticut's Core Features
 - Maintains the State's most comprehensive database of human service resources.
 - Searchable database available at www.211ct.org.
 - Accessed toll-free from anywhere in Connecticut.
 - Operates 24 hours a day, 365 days a year.
 - Provides information and referral and crisis intervention services.
 - Specialized services in childcare, child development, health and Emergency Mobile Psychiatric Services for Youth.
 - Multilingual call specialists and TDD access available.
 - Trained, professional call specialists.
 - Flexible data collection system

2-1-1 Connecticut Disaster Liaisons

Contact:

Tanya Barrett Senior Vice President United Way of Connecticut 860-571-6062 (office) 860-209-9847 (cell)

APPENDIX D

Connecticut Emergency Management Association (CEMA)



CEMA promotes and supports the goals of saving lives and protecting property during times of emergencies and disasters in Connecticut. CEMA is an organization of over 100 professional emergency managers of local, state and private

organizations. The organization pursues their goals through promoting education for our members, providing networking opportunities, and working on issue of interest to our members at the state and federal level.

Mission

It shall be the mission of the organization to provide a forum for the emergency management community to foster cooperation, encourage communication, coordination, collaboration and program enhancement.

The following objectives will serve to provide a framework for creative and innovative problem solving on emergency management issues.

COMMUNICATION: To provide a network whereby its members may communicate with local, regional, state, and national emergency management organizations.

COORDINATION & COLLABORATION: To provide an environment for the coordination and collaboration among emergency management agencies in the development of mitigation, preparation, response, and recovery strategies.

REPRESENTATION: To represent the membership in matters pertaining to public policies on issues relating to emergency management.

EDUCATION: To develop a system of informing and/or providing the membership with professional development opportunities.

Who Should Join?

Building and Zoning Officials City and County Managers Communications Officials Emergency Managers Emergency Medical Officials Environmental Officials Fire Department Officials Hospital/Medical Officials

Industrial Representatives Insurance Officials Law Enforcement Officials Meteorologists Military Officials Planners Public Works/Utility Officials Voluntary Agency Officials

CEMA Web Site: https://www.cemaonline.org./

Intentionally Blank

APPENDIX E Loyalty Oath

"I,______, do solemnly swear (or affirm) that I will support and defend the Constitution of the United States and the Constitution of the State of Connecticut, against all enemies, foreign and domestic; that I will bear true faith and allegiance to the same; that I take this obligation freely, without any mental reservation or purpose of evasion; and that I will well and faithfully discharge the duties upon which I am about to enter."

Authority:

• Connecticut General Statutes Title 28, §28-12

Intentionally Blank

APPENDIX F

SAMPLE ORDINANCE REGARDING DECLARATION OF LOCAL DISASTER EMERGENCY

Declaration of local disaster emergency—Authority.

The chief executive officer of the municipality is authorized to declare a local disaster emergency in accordance with the terms of Conn. Gen. Stat. sections 28-8a(a), 28-1(8) and 28-22a.

NOTE: Section 28-8a(a) contains a very broad provision that allows the chief executive officer in which a major disaster or emergency occurs, or his\her designee, to, among other things, take such action as he or she deems necessary to mitigate the major disaster or emergency. Section 28-1(8) defines a local civil preparedness emergency or disaster emergency as "an emergency declared by the chief executive officer of any town or city in the event of a serious disaster affecting such town or city." Section 28-22a is the Intrastate Mutual Aid Compact, which provides a statutory structure for each political subdivision within the state to provide mutual aid to any other political subdivision.

Declaration of local disaster emergency—Effect.

Upon the declaration of a local disaster emergency by the chief executive officer of the municipality, the chief executive officer and the local emergency management director shall exercise all powers and authority granted to the municipality and/or its chief executive officer under Title 28 of the Connecticut General Statutes.

Activation of emergency operations center; determination of need for declaration of local disaster emergency.

In times of serious disaster or civil emergency, the chief executive officer of the municipality is authorized to activate the municipal emergency operations center. The chief of the municipal police, the chief of the municipal fire department, the municipal health officer, the emergency management director, or their designated representatives, shall assist the chief executive officer in evaluating the need for the declaration of a local disaster emergency.

Coordination with Regional Coordinator.

In times of serious disaster or civil emergency, the chief executive officer of the municipality will coordinate his or her response activities with the appropriate Regional Coordinator from the state Division of Emergency Management and Homeland Security (DEMHS) within the Department of Emergency Services and Public Protection (DESPP).

NOTE: This is merely a sample ordinance, based on ordinances from other jurisdictions. Any proposed ordinance should be reviewed and approved by your municipal attorney.

SAMPLE LOCAL DECLARATION OF EMERGENCY

Connecticut General Statutes Section 28-8a(a) contains a very broad provision that allows the chief executive officer in which a major disaster or emergency occurs, or his\her designee, to, among other things, take such action as he or she deems necessary to mitigate the major disaster or emergency. Section 28-1(8) defines a local civil preparedness emergency or disaster emergency as "an emergency declared by the chief executive officer of any town or city in the event of a serious disaster affecting such town or city."

Connecticut General Statutes Section 28-22a Intrastate Mutual Aid Compact establishes a mutual aid system among the State's municipalities "in the prevention of, response to, and recovery from, any disaster that results in a declaration of a local civil preparedness emergency" subject to that municipality's criteria for such a declaration.

Each municipal CEO and EMD should work with municipal legal counsel (1) to determine what charter sections, ordinance or other local guidance may apply to that municipality's declaration of emergency and (2) to approve in advance a template for a local declaration of emergency.

The following is a sample template for a local declaration of emergency:

In accordance with Connecticut Generation	al Statutes Sections 28-8a(a), 28-1(8), and 28-22,	as
well asADD LOCAL CHART	ER OR ORDINANCE IF APPLICABLE	,
and as a result of the	DESCRIBE THE CIRCUMSTANCES THAT	
CONSTITUTE AN EMERGENCY SITU	JATION, I hereby declare that a civi	I
preparedness emergency exists in the	Town of	

Signature Name and Title of Chief Executive Officer

DATE and TIME signed

Affix Town Seal

NOTE: Remember to terminate the state of emergency!

APPENDIX G

Preparedness Checklist

	Action	Completed		
Re	view the Contents of the LEOP/RESP:			
•	Review threat assessment - flood plains, storm surge areas, etc.			
•	Develop, identify and implement preparatory actions			
•	Check and list critical forms needed – Declaration, situation report, etc.			
•	Determine possible area(s) of impact			
•	Verify the availability of pre-designated sites for temporary debris			
	storage, or contact DEEP to predesignate sites (See Appendix O).			
Ve	rify Communications Pathways (Up, Down, Lateral) with:			
•	Surrounding localities			
•	Supporting agencies			
•	Operations components—All disciplines, including fire, police, Public Works, Radio Amateur Civil Emergency Services (RACES),			
•	Public information plan/hotlines			
•	Establish and Test Information Resources (in and out), including:			
	o Internet/Web site			
	o Weather			
	o Media, Print, TV, Cable and Radio, including direct radio			
Est	ablish Briefing Schedules:			
•	Chief Executive officialswatches/warnings, Declaration process,			
•	Elected officials			
•	Public safety elements			
•	Emergency Operations Center participants.			
De	termine Staffing Levels:			
•	EOC augmentation/activation/recall			
•	Shift changes for public safety and other response personnel			
•	Estimate shelter demands (local ARC Chapter, volunteers, RACES,			
•	Establish public facility closing and opening times			
Ch	eck Critical Systems Readiness:			
•	EOCcritical staff, resources and reports			
•	Public safety			
•	Utilities/PW/private/Local Emergency Planning Committee (LEPC);			
٠	Media			
٠	Mass care/schools/public health (food holdings/power)			
•	Power generationservice ability/fuel levels			
•	Review and confirm contracted services			
٠	Accounting and cost capture processes			
Im	plement Continuity of Operations Plan (COOP)/Continuity of Govt.			
	clare a Local Emergency			
Ac	Activate Staff and Logistical Support for the EOC			
Pre	epare for Response			

APPENDIX H

Response Checklist

Action	Completed
Establish Extent of Damage by implementing a Preliminary Damage Assessment Plan	
Determine Response Capabilities and Priorities	
Deaths and injuries.	
 Damage to lifelines—Communications, Transportation, Power, Public Safety 	
Damage to critical facilities.	
Agricultural damage.	
Extent of overall damage.	
Determine Evacuation Requirements	
Determine Shelter Activation Needs	
Identify Immediate Shortfalls in Resources and Capability	
Brief Officials	
Alert Community Emergency Response Team (CERT) Coordinator	
Activate and Implement Mutual Aid Agreements, including statutory intrastate mutual aid, available under Connecticut General Statutes §28-22a, Public Act 2007-56	
Formally Request Assistance from State using Regional Office	
Monitor Personnel and Material Resources Usage and Availability	
Prepare Situation Reports	
Maintain Public Awareness Programs	
Establish Re-Entry Priorities	
Determine Duration/Sustainment of Response Operations	
Determine long-term goals and needs	
Prepare for Recovery	
Commodity Distribution	
 Debris Management Contact DEEP for authorization to use sites for temporary storage and final sites for debris (See Appendix O). 	

APPENDIX I

Recovery Checklist

Action	Completed
Appoint Long Term Recovery Coordinator	
Gather Impact Area Data. (including addresses of affected private dwellings)	
Continue Needs Assessment	
Human Needs.	
Individual Assistance	
Public Assistance.	
Critical Infrastructure.	
Determine Priorities for and Monitor Restoration of Utility Services	
Amend Initial Reports and Maintain Reporting Program to Regional Coordinator	
Identify Immediate and Long-Term Economic Impacts.	
Determine Long-term Goals and Priorities for Recovery Effort	
Continue Public Information Plan Implementation	
Prepare for Local Community Meetings	
Determine Shelter Usage/Continuing Citizen Support Needs	
Manage Voluntary Organizations Active in Disaster (VOAD) and Donated Goods	
Activate or Establish a Local Disaster Recovery Task Force	
Capture Response and Recovery Expenditures	
Identify Locations for Disaster Recovery Center (DRC).	
Implement Policy for Codes Compliance on Restoration/Repairs	
Review Staffing Requirements	
Determine Unmet Needs	
Conduct an After-Action Review (AAR) of Response and Recovery Performances	
Plan for Demobilization or Plan for Long Term Recovery	
Return to Normal	

APPENDIX J

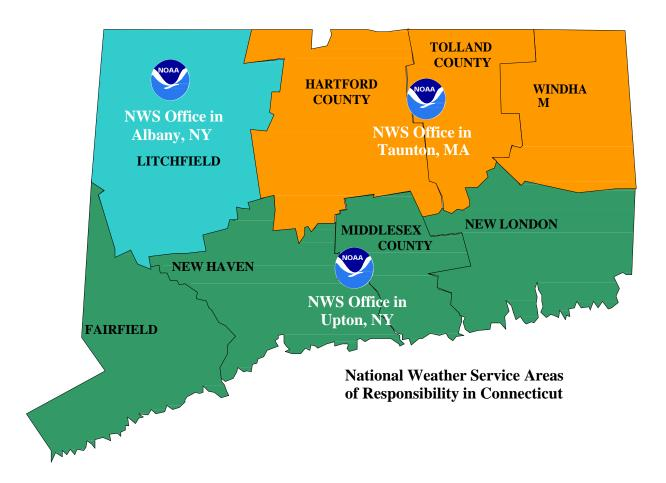
Mitigation Checklist

Action	Completed
Implement Changes to Local Emergency Operations Plan (LEOP) highlighted in After-Action Report (AAR).	
Update as needed, and Implement Local Mitigation Plan	
Identify Financial Support Sources	
Develop Mitigation Priorities and Strategy	
Commence Implementation of Mitigation Strategy	

APPENDIX K

The National Weather Service (NWS)

DEMHS uses the National Weather Service (NWS) as the official source of forecast, watch and warning information for the State of Connecticut. Three NWS Weather Forecast Offices (WFO's) and the Northeast River Forecast Center (NERFC) serve Connecticut. The service areas for each NWS office are shown on the map below.



Each NWS WFO has a service area of responsibility within Connecticut. The NERFC has responsibility for providing river and stream forecasts for all of Connecticut; however the flood watches and warnings resulting from the NERFC forecasts are issued by each WFO within their service area. A Warning Coordination Meteorologist (WCM) at each NWS WFO is the emergency manager liaison for state and local emergency managers in that WFO's area of responsibility.

NATIONAL WEATHER SERVICE OFFICE IN <u>ALBANY</u>, NY NOAA/National Weather Service 251 Fuller Road, Albany, NY 12203-3640 24 Hours – (800) 239-2123 or (518) 435-9581 (Unlisted) FAX (518) 435-9587 Web Site: <u>www.weather.gov/aly/</u>

NATIONAL WEATHER SERVICE OFFICE IN <u>TAUNTON</u>, MA NOAA/National Weather Service 445 Myles Standish Blvd. Taunton, MA 02780 24 Hours – (800) 243-1686 or (508) 823-2262 (Unlisted) FAX (508) 824-7206 Web Site: <u>www.weather.gov/box/</u>

NATIONAL WEATHER SERVICE OFFICE IN <u>BROOKHAVEN</u>, NY NOAA/National Weather Service 175 Brookhaven Ave, Building NWS #1 Upton, NY 11973 24 Hours – (631) 924-0383 (Unlisted) or Alt 24-Hour - 1-800-226-0217 FAX (631) 345-2869 Web Site: <u>www.weather.gov/okx/</u>

NATIONAL WEATHER SERVICE NORTHEAST RIVER FORECAST CENTER IN TAUNTON, MA NOAA/National Weather Service 445 Myles Standish Blvd. Taunton, MA 02780 (Co-Located with NWS WFO) 24-Hours (508) 823-2262 (Unlisted) FAX (508) 823-2321 Web Site: www.weather.gov/nerfc/

Definition of Watch and Warning:

A **Watch** indicates that conditions are favorable for the particular weather event in and near the Watch area, and which may pose a risk to life and property. Watches are issued up to 48 hours in advance with forecaster confidence around 50%.

A **Warning/Advisory** indicates that a particular weather event is imminent or occurring. **Advisories** are issued if the weather event will lead to nuisance conditions, while **Warnings** are issued for significant weather events which will pose a risk to life and property. Warnings and Advisories are issued up to 48 hours in advance with forecaster confidence of at least 80%.

Note: Watches and Warnings issued for Severe Thunderstorms, Tornadoes, and Flash Flooding have much shorter lead times, on the order of hours for Watches or even minutes for Warnings.

APPENDIX L

CONTACT INFORMATION

Department of Emergency Services and Public Protection Division of Emergency Management and Homeland Security (DESPP/DEMHS):

Deputy Commissioner: Regina Y. Rush-Kittle regina.rush-kittle@ct.gov Tel: 860-685-8531

State Emergency Management Director: William J. Hackett william.j.hackett@ct.gov Tel: 860-685-8531

DEMHS Legal Counsel: Brenda Bergeron brenda.bergeron@ct.gov 860-685-8531

Telecommunications/Field Support Manager: John G. Gustafson: john.g.gustafson@ct.gov 860-538-9432

Public Information Officer: Scott Devico scott.devico@ct.gov 860-685-8531

DEMHS Regional Office contact information may be found here

APPENDIX M

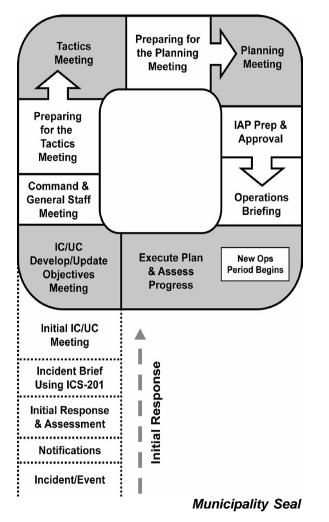
Sample ICS Forms and the Planning "P"

On the next page is a graphic of the NIMS Planning "P", which provides a guide to the process and steps involved in planning for an incident. The leg of the "P" describes the initial response period:

Once the incident/event begins, the steps are Notifications, Initial Response & Assessment, Incident Briefing Using ICS 201, and Initial Incident Command (IC)/Unified Command (UC) Meeting.

At the top of the leg of the "P" is the beginning of the first operational planning period cycle. In this circular sequence, the steps are IC/UC Develop/Update Objectives Meeting, Command and General Staff Meeting, Preparing for the Tactics Meeting, Tactics Meeting, Preparing f or the Planning Meeting, Planning Meeting, IAP Prep & Approval, and Operations Briefing.

At this point a new operational period begins. The next step is Execute Plan & Assess Progress, after which the cycle begins again.



Municipality SAMPLE INCIDENT ACTION PLAN

#1

Severe Storm 0800 EDT 11/01/2011 – 0759 EDT 11/02/2011

Municipality Emergency Operations Center 360 Broad Street Hartford, CT 06105

Incident Commander Signature

Planning Section Chiefs Signature

1. Incident Name:	2. Operational Perio	od: Date From: Time From:	Date To: Time To:	
3. Objective(s):		Time Trent.		
4. Operational Period Command Emphas	sis'			
Operational r enou command Emphas				
General Situational Awareness				
5. Site Safety Plan Required? Yes No Approved Site Safety Plan(s) Located				
6. Incident Action Plan (the items checked		this Incident Action D	lon).	
	a below are included in			
$\square $		Other Attachments		
$\square \text{ ICS 203} \qquad \square \text{ ICS 207}$ $\square \text{ ICS 204} \qquad \square \text{ ICS 208}$		_		
☐ ICS 204 ☐ ICS 206				
	ast/Tides/Currents			
		Qi	gnature:	
	7. Prepared by: Name: Position/Title: Signature: 8. Approved by Incident Commander: Name: Signature:			
8. Approved by Incident Commander: Na ICS 202 IAP Page		Signati	ມເ ບ	

INCIDENT OBJECTIVES (ICS 202)

ICS 202 Incident Objectives

Purpose. The Incident Objectives (ICS 202) describes the basic incident strategy, incident objectives, command emphasis/priorities, and safety considerations for use during the next operational period.

Preparation. The ICS 202 is completed by the Planning Section following each Command and General Staff meeting conducted to prepare the Incident Action Plan (IAP). In case of a Unified Command, one Incident Commander (IC) may approve the ICS 202. If additional IC signatures are used, attach a blank page.

Distribution. The ICS 202 may be reproduced with the IAP and may be part of the IAP and given to all supervisory personnel at the Section, Branch, Division/Group, and Unit levels. All completed original forms must be given to the Documentation Unit.

Notes:

- The ICS 202 is part of the IAP and can be used as the opening or cover page.
- If additional pages are needed, use a blank ICS 202 and repaginate as needed.

Block Numbe	Block Title	Instructions
1	Incident Name	Enter the name assigned to the incident. If needed, an incident number can be added.
2	 Operational Period Date and Time From Date and Time To 	Enter the start date (month/day/year) and time (using the 24-hour clock) and end date and time for the operational period to which the form applies.
3	Objective(s)	Enter clear, concise statements of the objectives for managing the response. Ideally, these objectives will be listed in priority order. These objectives are for the incident response for this operational period as well as for the duration of the incident. Include alternative and/or specific tactical objectives as applicable.
		Objectives should follow the SMART model or a similar approach:
		Specific – Is the wording precise and unambiguous?
		Measurable – How will achievements be measured?
		A ction-oriented – Is an action verb used to describe expected accomplishments?
		Poplistic le the outcome achievable with given available
4	Operational Period Command Emphasis	Enter command emphasis for the operational period, which may include tactical priorities or a general weather forecast for the operational period. It may be a sequence of events or order of events to address. This is not a narrative on the objectives, but a discussion about where to place emphasis if there are needs to prioritize based on the Incident Commander's or Unified Command's direction.
	General Situational Awareness	General situational awareness may include a weather forecast, incident conditions, and/or a general safety message. If a safety message is included here, it should be reviewed by the Safety Officer to ensure it is in
5	Site Safety Plan Required? Yes ^{~~} No [~]	Safety Officer should check whether or not a site safety plan is required for this incident.
	Approved Site Safety Plan(s)	Enter the location of the approved Site Safety Plan(s).

Block Number	Block Title	Instructions
6	Incident Action Plan (the items checked below are included in this Incident Action Plan): 	Check appropriate forms and list other relevant documents that are included in the IAP. ICS 203 – Organization Assignment List ICS 204 – Assignment List ICS 205 – Incident Radio Communications Plan ICS 205A – Communications List ICS 206 – Medical Plan ICS 207 – Incident Organization Chart ICS 208 – Safety Message/Plan
7	Prepared byNamePosition/TitleSignature	Enter the name, ICS position, and signature of the person preparing the form. Enter date (month/day/year) and time prepared (24-hour clock).
8	Approved by Incident Commander 8.Name 9.Signature 10.Date/Time	In the case of a Unified Command, one IC may approve the ICS 202. If additional IC signatures are used, attach a blank page.

ASSIGNMENT LIST (ICS 204)

1. Incident Name:		2. Operational Po	eriod:	3.
		Date From:	Date To:	Branch:
		Time From:	Time To:	
4. Operations Persor	nnel: <u>Name</u>		Contact Number(s)	Division:
Operations Section C	hief:			Group:
Branch Dire	ctor:			Staging Area:
Division/Group Superv	/isor:			
5. Resources Assign				Reporting Location,
Resource Identifier	Leader	# of Persons	Contact (e.g., phone, pager, radio frequency, etc.)	Special Equipment and Supplies, Remarks, Notes, Information
6. Work Assignment	5:			
g				
7. Special Instruction	ns:			
8. Communications (radio and/or phone contact numbers needed for this assignment):				
Name/Function		a supervision description of the state of the	ontact: indicate cell, pager, or radio (fi	requency/system/channel)
/				
/				
/		·		
/				
9. Prepared by: Nam	-			ature:
ICS 204	IAP Page	Date	e/Time:	

ICS 204 Assignment List

Purpose. The Assignment List(s) (ICS 204) informs Division and Group supervisors of incident assignments. Once the Command and General Staffs agree to the assignments, the assignment information is given to the appropriate Divisions and Groups.

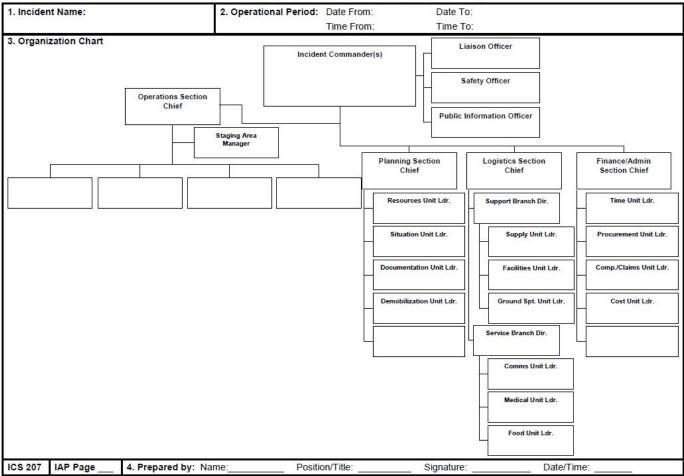
Preparation. The ICS 204 is normally prepared by the Resources Unit, using guidance from the Incident Objectives (ICS 202), Operational Planning Worksheet (ICS 215), and the Operations Section Chief. It must be approved by the Incident Commander, but may be reviewed and initialed by the Planning Section Chief and Operations Section Chief as well.

Distribution. The ICS 204 is duplicated and attached to the ICS 202 and given to all recipients as part of the Incident Action Plan (IAP). In some cases, assignments may be communicated via radio/telephone/fax. All completed original forms must be given to the Documentation Unit.

Notes:

- The ICS 204 details assignments at Division and Group levels and is part of the IAP.
- Multiple pages/copies can be used if needed.
- If additional pages are needed, use a blank ICS 204 and repaginate as needed.

Block Number	Block Title	Instructions
1	Incident Name	Enter the name assigned to the incident.
2	Operational PeriodDate and Time FromDate and Time To	Enter the start date (month/day/year) and time (using the 24-hour clock) and end date and time for the operational period to which the form applies.
3	Branch Division Group Staging Area	This block is for use in a large IAP for reference only. Write the alphanumeric abbreviation for the Branch, Division, Group, and Staging Area (e.g., "Branch 1," "Division D," "Group 1A") in large letters for easy referencing.
4	Operations Personnel Name, Contact Number(s) Operations Section Chief Branch Director Division/Group Supervisor 	Enter the name and contact numbers of the Operations Section Chief, applicable Branch Director(s), and Division/Group Supervisor(s).
5	Resources Assigned	Enter the following information about the resources assigned to the Division or Group for this period:
	Resource Identifier	The identifier is a unique way to identify a resource (e.g., ENG-13, IA-SCC-413). If the resource has been ordered but no identification has been received, use TBD (to be determined).
	Leader	Enter resource leader's name.
	• # of Persons	Enter total number of persons for the resource assigned, including the leader.
	• Contact (e.g., phone, pager, radio frequency, etc.)	Enter primary means of contacting the leader or contact person (e.g., radio, phone, pager, etc.). Be sure to include the area code when listing a phone number.
5 (continued)	 Reporting Location, Special Equipment and Supplies, Remarks, Notes, Information 	Provide special notes or directions specific to this resource. If required, add notes to indicate: (1) specific location/time where the resource should report or be dropped off/picked up; (2) special equipment and supplies that will be used or needed; (3) whether or not the resource received briefings; (4) transportation needs; or (5) other information.



INCIDENT ORGANIZATION CHART (ICS 207)

ICS 207 Incident Organization Chart

Purpose. The Incident Organization Chart (ICS 207) provides a visual wall chart depicting the ICS organization position assignments for the incident. The ICS 207 is used to indicate what ICS organizational elements are currently activated and the names of personnel staffing each element. An actual organization will be event-specific. The size of the organization is dependent on the specifics and magnitude of the incident and is scalable and flexible. Personnel responsible for managing organizational positions are listed in each box as appropriate.

Preparation. The ICS 207 is prepared by the Resources Unit Leader and reviewed by the Incident Commander. Complete only the blocks where positions have been activated, and add additional blocks as needed, especially for Agency Representatives and all Operations Section organizational elements. For detailed information about positions, consult the NIMS ICS Field Operations Guide. The ICS 207 is intended to be used as a wall-size chart and printed on a plotter for better visibility. A chart is completed for each operational period, and updated when organizational changes occur.

Distribution. The ICS 207 is intended to be wall mounted at Incident Command Posts and other incident locations as needed, and is not intended to be part of the Incident Action Plan (IAP). All completed original forms must be given to the Documentation Unit.

Notes:

- The ICS 207 is intended to be wall mounted (printed on a plotter). Document size can be modified based on individual needs.
- Also available as 8½ x 14 (legal size) chart.
- ICS allows for organizational flexibility, so the Intelligence/Investigative Function can be embedded in several different
 places within the organizational structure.
- Use additional pages if more than three branches are activated. Additional pages can be added based on individual need (such as to distinguish more Division/Groups and Branches as they are activated).

Block Number	Block Title	Instructions
1	Incident Name	Print the name assigned to the incident.
2	Operational Period Date and Time From Date and Time To 	Enter the start date (month/day/year) and time (using the 24-hour clock) and end date and time for the operational period to which the form applies.
3	Organization Chart	 Complete the incident organization chart. For all individuals, use at least the first initial and last name. List agency where it is appropriate, such as for Unified Commanders. If there is a shift change during the specified operational period, list both names, separated by a slash.
4	Prepared by • Name • Position/Title • Signature • Date/Time	Enter the name, ICS position, and signature of the person preparing the form. Enter date (month/day/year) and time prepared (24-hour clock).

APPENDIX N

MUNICIPAL CEO/EMD QUICK REFERENCE GUIDE FOR EMERGENCY MANAGEMENT

This Quick Reference Guide provides an overview of the process, procedures, and resources available to you as an emergency decision maker. For more detailed guidance, please see the Local Emergency Director and Municipal Official Handbook, which can be found on the DEMHS website.

• Size up the incident. What is the threat to life and/or property? What is your initial estimate of the time frame of the incident? Establish communications with the following, which may include convening a Unified Command meeting:

<u>Chief Executive Officer</u>: Name: Contact Numbers: Email:

<u>Emergency Management Director</u>: The local EMD is a key asset to the CEO both for emergency planning and preparedness, as well as during times of emergency, exercising duties found in state law and providing a critical link to resources such as your regional partners through the Regional Emergency Support Plan, and the State Division of Emergency Management and Homeland Security (DEMHS). Name:

Contact Numbers: EOC Number: Email:

<u>DEMHS Regional Coordinator:</u> Your Regional Coordinator will provide assistance and guidance to local EMDs and municipal officials both in times of "peace" and during emergencies. The Regional Office is your connection to state resources and other mutual aid, and is available on a 24/7 basis. Name:

Contact Numbers: Email:

Incident Commander: This position will depend on the type of emergency and is often the highest ranking person on the scene, at least initially. He or she will be able to tell you the status of the incident and what additional resources may be needed. If you are facing a serious emergency, make sure to clearly designate who is the Incident Commander.

<u>Unified Command</u>: It is important for the CEO to convene his/her Unified Command whenever needed. The Unified Command meeting represents your best tool for managing any emergency, because it brings together subject matter experts to help make decision-making smooth and coordinated. Depending on the event, your Unified Command may include fire, police, public health, school superintendent, public works, utilities, emergency medical services, Red Cross, human resources, social services, CERT or other volunteer team coordinators, business sector liaison, public information, legal. Remember to keep your finance department in the loop and to keep good records.

- Review your Local Emergency Operations Plan and any other appropriate plans or annexes with your EMD.
- Do you need to declare an emergency or take any other action? When you declare an emergency, you establish the significance of the incident and may be able to request additional mutual aid from any other municipality in the state. You can declare an emergency or take other actions prior to the onset of the actual emergency in order to mitigate its potential effect. Do you need to ask for mutual aid? What public messaging is needed? Do you need to use the municipality's emergency notification system?
- If the incident appears to be escalating or to be longer term, should you open your Emergency Operations Center (EOC)? Once you open your EOC, you may request outside agency representatives to respond to the EOC to assist in an incident, such as a utility representative, who will provide enhanced communications re power status and restoration. The EOC helps to establish a common operating picture, facilitates long- term operations, provides ready access to available information, promotes resource identification and assignment, and brings the Unified Command and other local leaders together to create a unified plan and stronger problem solving.

It is important to create an Incident Action Plan (IAP) for a particular operational period (depending on the status of the crisis, this could be anywhere from a number of hours to a number of days). The IAP answers the questions: What do we want to do? Who is responsible for doing what? How do we communicate with one another?

- Log onto WebEOC. Web EOC provides you with real-time situational awareness and an additional method of communication with the State, municipalities, and other emergency management partners. Please contact your DEMHS Regional Coordinator for login credentials and instructions.
- Do you need to activate any volunteer resources such as your CERT team? http://www.ct.gov/demhs/cwp/view.asp?a=2610&q=527962
- Will you need to provide sheltering or a warming/cooling/showering/power charging center? Review your Mass Care Annex—link to the template: <u>https://portal.ct.gov/-</u> /media/DEMHS/EPPI/LEOPESF6MASSCAREStandardsGuidelinesV1pdf.p df?la=en
- As the emergency winds down, what do you need to do to terminate the incident? Remember that in a major disaster which meets FEMA thresholds, there may be an opportunity for federal disaster assistance, so keep good records of your expenses and assess the damages to your municipality and its residents. Be prepared to participate in a FEMA Preliminary Damage Assessment.

APPENDIX O

Debris Management Concept of Operations (CONOPS) for small scale events

This CONOPS outlines the steps for municipalities to take in planning for and conducting debris management operations for small scale events that result in storm related debris. **Preparedness Phase**:

- **Pre-designate** sites for **temporary storage and management of disaster debris.** When responding to a storm event, the municipality must contact CT Department of Energy and Environmental Protection (CT DEEP) and request an Emergency Authorization (EA) be issue for the site(s).
 - Guidance on Site Selection for Debris Management Sites (DMS) <u>CT DEEP Fact Sheet –Site</u> <u>Selection Guide for DMS</u>
 - Site considerations such as:
 - Avoid environmentally sensitive areas (wetlands, flood plain, historic, etc.)
 - Consider ingress/egress for heavy truck traffic
 - Consider site location and impacts from noise, dust, traffic
 - Public property, generally 10 acres or more, though smaller sites may be appropriate based on the type of waste being managed and space constraints
 - o Private Property (must have lease agreement)
 - $\circ\quad \text{CT DEEP Contact information}$
 - Other CT DEEP Fact Sheets for review:
 - Management of Downed Trees and Other Vegetative Debris
 - Solid Waste Management Household Garbage & Storm Debris
- Review Federal Debris Contracting Guidance
 - Debris removal and monitoring contracts must meet the rules for federal grants as provided for in 44 CFR 13.36, Procurement in order to be eligible for reimbursement under the Public Assistance Program.
 - Federal Emergency Management Administration (FEMA) Training Session Presentation: Procurements under FEMA Awards.

Response and Recovery Phases:

- IMPORTANT Request Emergency Authorizations (EA) from CT DEEP for use of Sites/Managing Storm Generated Debris. EAS authorizes the holder to stage and manage the storm related debris at the DMS, a solid waste facility, for a specified period of time. Request must be made prior to use of temporary staging areas, storage sites, predesignated sites and final disposal site(s).
- To Obtain an EA Contact CT DEEP with DMS location(s) prior to use of the site(s). For additional guidance and CT DEEP contact information review <u>CT DEEP Factsheet-Emergency Authorizations for</u> Managing Storm Generated Debris
- Use of State Contracts:
 - Municipalities choosing to use debris management services from the State's contractors will contract directly with AshBritt for Disaster Debris Response and Management Services and Tetra Tech for Disaster Debris Monitoring (and documentation) Services. The state contracts have been competitively bid and municipalities simply need to enter a mutual agreement with the State contractors.
 - These contracts are available for municipalities to use during localized events.

• State Contracts:

- o Debris Management Services AshBritt, Inc. DAS Contract Award #14PSX0060
- Monitoring debris removal Operations -Tetra Tech DAS Contract Award #14PSX0059

Additional Information on Debris Management can be found on the <u>CT DEEP website</u>.



APPENDIX P

Cyber Incident Reporting A guide for CT partners



The State of Connecticut's Department of Emergency Services and Public Protection / Division of Emergency Management and Homeland Security (CT DESPP/DEMHS) and the Connecticut Intelligence Center (CTIC) are providing this document as a guide for reporting cyber incidents within the state. A cyber incident can be reported at various stages; however, those that involve the transferring of money are time sensitive. Notifying CTIC is critical to the state's ability to combat cyber actors and understand threats. When reported, this information will be used to brief task force members, to identify and share trends, and disseminate products that can help defend against further attacks.

What to Report: To identify the cyber trends in Connecticut and across the country, CTIC requests that all cyber incidents, even unsuccessful attempts, are reported to CTIC. Helpful information includes: name and contact information (phone number, email address); location of the incident (affected agency); brief description of the incident (ransomware, spear phishing, etc.); how and when the incident was initially detected; the extent of the incident (what data was possibly affected); what response actions have already been taken; and who has been notified (local law enforcement, FBI, CTIC, etc.).

When to Report: Cyber incidents, especially those involving the transference of money, should be reported to the appropriate authorities *as soon as possible*. If a cyber incident is reported within 48 hours, it will greatly increase the state's ability to assist. However, agencies are encouraged to report all cyber incidents to CTIC, no matter the timing.

If the cyber incident involves the direct transference of money: It is essential for information to be submitted to the Federal Bureau of Investigation (FBI)'s Internet Crime Complaint Center (IC3) as soon as possible. The faster these incidents are reported to IC3, the greater probability any money that was transferred can be recovered. After incident information has been reported to IC3, contact your local Law Enforcement Agency (LEA) and CTIC. If you have any questions regarding cyber incident reporting and the communications flow, please refer to Table 1 on page 2.

Internet Crime Complaint Center (IC3)	https://www.ic3.gov
---------------------------------------	---------------------

If the cyber incident does not involve the transference of money: The affected agency should first notify their local LEA, then CTIC. This allows the local LEA to collect initial information and assign a case number, while also providing CTIC the opportunity to simultaneously share the reported issue with all its partners. Municipalities, tribal nations, or private sector entities can report cyber incidents to the state at:

Connecticut Intelligence Center (CTIC)	Cyber Crimes Investigation Unit (CCIU)
Email: <u>ctic.cyber@ct.gov</u>	Email: cybercrime@ct.gov
Phone:(860) 706-5500	Phone:(860) 685-8450

State of Connecticut's Cyber Disruption Response Plan (CDRP): CT DESPP/DEMHS developed the

CDRP, which describes the framework for cyber incident response coordination among state agencies, federal/local/tribal governments, and public and private sector entities (<u>https://portal.ct.gov/-</u>

<u>/media/DEMHS/_docs/Plans-and-Publications/EHSP0006-Cyber-Disruption-Response-Plan-2018.pdf?la=en</u>). This plan establishes the state's Cyber Disruption Task Force (CDTF), which is a group of subject matter experts from various disciplines involved in cyber preparedness, detection, alert, response, and recovery planning and implementation activities. Upon detection of an impending threat or significant event within the state or on the state's computer network, the CDTF may be activated to determine appropriate actions to respond to, mitigate, and investigate damage. If an event overwhelms a local community or is widespread, the State Emergency Operations Center (SEOC) may be opened to coordinate a unified response.

January 2020



Cyber Incident Reporting A guide for CT partners



Taken from the CDRP, Table 1 outlines the communications flow for reporting cyber incidents, and Table 2 provides the Cyber Security Threat Matrix. Once notified, CTIC will make all appropriate notifications to its partners as outlined in Table 1 below. State agencies experiencing a significant cyber event *must* report it to the CT Department of Administrative Services/Bureau of Enterprise Technology (CT DAS/BEST) and to their Information Technology Unit. Entities should also contact their trusted partners as appropriate (e.g. cyber insurance providers, legal counsel, etc.).

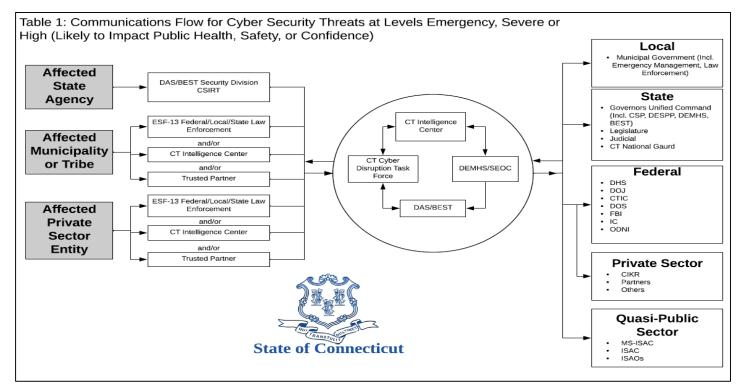


Table 2: Connecticut Cyber Security Threat Matrix

The Connecticut Cyber Security Threat Matrix consists of 5 distinct threat levels, which are affected by internal and/or external cyber security events. The matrix provides general guidance of the communication and anticipated responses activities for each threat level.

Threat Level	Description	Potential Impact	Communication Activity	Anticipated Response Activity
Emergency	Poses an imminent threat to the provision of wide-scale critical infrastructure services	Wide spread outages, and/or destructive compromise to systems with no known remedy, or one or more critical infrastructures sectors debilitated.	SEOC coordinates all communications CDTF activated	SEOC, Governor's Unified Command activated and is represented at SEOC
Severe	Likely to result in a significant impact to public health or safety	Core infrastructure targeted or compromised causing multiple service outages, multiple system compromises or critical infrastructure compromises	Notify and convene by phone or otherwise the CDTF Notify DAS/BEST Security Division	Voluntary resource collaboration amount CDTF members Info sharing Communications/messaging Possible SEOC Activation
High	Likely to result in a demonstrable impact to public health, safety or confidence	Compromised Systems or diminished services	Notify CDTF Notify DAS/BEST Security Division	Real-time collaboration via phone and email as required. Activity can be conducted remotely.
Medium	May affect public health, safety or confidence	Potential for malicious cyber activities, no known exploits, identified or known exploits identified but no significant impact has occurred.	Contact CTIC, share with CDTF and other partners as appropriate	Informational only. No follow up activity required. No real-time collaboration.
Low	Unlikely to affect public health, safety or confidence	Normal concern for known hacking activities, known viruses, or other malicious activity	None required	None expected

January 2020

APPENDIX Q

SEVERE WEATHER AND HURRICANE PREPAREDNESS CONSIDERATIONS FOR MUNICIPALITES

As Connecticut enters the time of year when we are most likely to experience a hurricane or similar tropical storm, with potential flooding, storm surge, wind damage, and power outages, state agencies, local communities, tribal nations, and the private sector have all been working to enhance our readiness and capabilities. The following recommendations are provided to help guide municipalities as they perform key preparedness activities:

- Meet with the local Unified Command team (including Police, Fire, Emergency Management, EMS, Public Works, Social Services and functional needs organizations, etc...) to review your local emergency operations plan (LEOP). The LEOP template contains 4 Emergency Phase Checklists to address preparation, response, recovery and mitigation actions. These checklists are located on page 88 of the LEOP Template under the heading GO Documents: Emergency Phase Checklists.
- Review procedures for opening, staffing and equipping your local Emergency Operations Center. Review response, communications, and coordination procedures. Test equipment, including back-up communications systems for local responders, with regional and state partners. Make sure that staff has refreshed their training on the use of Web EOC.
- Review the Local EMD/Municipal Officials Handbook (an updated version will be released shortly) which contains easy-to-follow checklists and a quick reference guide for local CEOs and EMDs.
- Review evacuation protocols for residential areas and critical infrastructure in areas in town that are susceptible to flooding or storm surge; coastal towns review storm surge (SLOSH) maps and make sure residents and visitors in flood-prone areas are aware of that fact and know their evacuation routes. The SLOSH maps are also available on the DEMHS website (Click Here for Shoreline Evacuation Maps).
- Communicate with residents and visitors about basic preparations, and review procedures and methods for communicating with them before an event, as well as back-up methods for communicating after a storm event if communications systems are disrupted. Test the systems. Some towns use town employees or officials to assist with this. Make sure you are able to communicate with diverse communities and those with functional needs.
 - Reinforce the message to local residents to MAKE A PLAN for their families and businesses; GET A KIT (with basic supplies such as food, water, and medications to be on their own for at least 3 days); <u>STAY INFORMED</u>, including having sufficient batteries and charging capabilities in order to be aware of warnings and possible evacuation notices, and; be ready to CHECK ON YOUR NEIGHBORS.

- Review and update as needed your critical points of contact, including Red Cross and other volunteer organizations, energy and other utility liaisons, key vendors, businesses, transportation and community/social service partners. Review procedures for mutual aid, including communications with mutual aid resources if they are operating in your community.
- Review procedures/authorities for declaring local states of emergency, disaster damage and costs assessments, as well as methods to collect damage information from residents.
- Review and confirm prioritization of power restoration and road clearing in the event that roads are rendered impassable by fallen trees and debris.
- Review locations, staffing and supply plans, existing equipment, and communication methods with local community shelters and volunteer organizations.
- Review local commodities points of distribution and staffing plan to run these locations, and consider how your community will sustain logistics for recovery following a major event.
- Confirm who will take on the role of long term recovery coordinator (for example, town planner or other official) to lead the community's long term recovery if needed.

CT RISES: PLANNING for LONG-TERM DISASTER RECOVERY

A GUIDE AND TOOLKIT

by

CT Rises Volunteers and Survivors of Superstorm Sandy

Companion Volume to The Local Emergency Management Directory and Local Municipal Official Handbook

CT RISES: PLANNING FOR LONG-TERM DISASTER RECOVERY

A Guide and Toolkit

Supplement to The Local Emergency Management Directory and Municipal Official Handbook



FEMA

by

CT Rises Volunteers and Survivors of Superstorm Sandy 2019

CT Rises, a long-term recovery non-profit, developed this guide and toolkit based on Superstorm Sandy recovery efforts. It is a grant deliverable funded by the State of Connecticut Department of Housing through a Community Development Block Grant—Disaster Recovery (CDBG-DR) grant.

www.ctrises.org



Second Edition ISBN: 9781072173540 PLANNING FOR LONG-TERM DISASTER RECOVERY

PREPARING FOR LONG-TERM DISASTER RECOVERY

ACKNOWLEDGMENTS

Funding for this guidebook was provided by the United States Department of Housing and Urban Development (HUD), through the Community Development Block Grant Disaster Recovery (CDBG-DR) Program administered by the State of Connecticut Department of Housing (DOH). Grant: B-13-DS-09-0001

> Ned Lamont, Governor Seila Mosquera-Bruno, Commissioner of Housing Hermia Delaire, Programs Manager–CDBG-DR

CT Rises Board members:

Fletcher Watton - *Chairman and President* (25 years with AmeriCares and HomeFront) Daria Smith - *Vice Chair* (Executive Director, CT State Independent Living Council, Inc.) Bruce Stratford- *Treasurer* (Helping Hands, The Church of Jesus Christ of Latter-day Saints) Terron Jones- *Secretary* (City of Bridgeport, Dept. of Homeland Security) Rev. Tom Vencuss – (NY Conference, UMCOR) Richard Branigan- (Director, CT Red Cross) Lisa Farren, (Jewish Community Foundation of Greater Hartford)

Individuals who have made significant contributions and edits to this document:

Theresa Ranciato-Viele Susan Shaw John Mucci Melissa Marshall Marcie Roth

Special thanks to: Elizabeth Swenson, CT Department of Housing George Bradner, Co-Chairman, CT Long-term Recovery Group Brenda Bergeron, Ken Dumais, and Rita Stewart, CT Division of Emergency Management and Homeland Security

This document is available in a print and an electronic format. Links which are live in the electronic PDF version are available in the appendix of the print edition as BIT.LY links that are easily entered into a browser.

PREPARING FOR LONG-TERM DISASTER RECOVERY

TABLE OF CONTENTS

1.	INTRODUCTION: AN OVERVIEW OF EMERGENCY MANAGEMENT IN CONNECTICUT1
2.	TROPICAL STORM SANDY— A CASE STUDY5
3.	ADDITIONAL CHALLENGES POST-SANDY10
4.	PROGRAM GUIDANCE, RECOMMENDATIONS AND LESSONS LEARNED
5.	DISASTER RECOVERY CENTERS (DRCS)
6.	LONG-TERM RECOVERY GROUPS (LTRG)25
7.	ECONOMIC RECOVERY
8.	MUNICIPAL POST-DISASTER MITIGATION: PLANNING AND ACTIVITIES43
9.	HEALTH IMPACT ASSESSMENTS (HIAS) AND ACQUISITION46
10.	DEFINING AND FOSTERING COMMUNITY & MUNICIPAL RESILIENCE48
11.	BUSINESS PREPAREDNESS & COMMUNITY RECOVERY60
12.	THE ROLE OF THE STATE IN DISASTER CASE MANAGEMENT PROGRAMS63
13.	DISASTER AND MITIGATION PROGRAMS INDIVIDUAL ASSISTANCE
14.	FEMA NATIONAL FLOOD INSURANCE PROGRAM (NFIP)78
15.	RECOMMENDATIONS FOR THE LONG-TERM RECOVERY COMMITTEE81
16.	APPENDIX 1: ACRONYMS86
17.	APPENDIX 2: RECOMMENDATIONS90
18.	APPENDIX 3: TOOLKIT OF FORMS AND SUPPORT DOCUMENTS103
19.	CHECKLISTS AND RESOURCES

EXECUTIVE SUMMARY

CT Rises prepared this guide and toolkit to provide guidance to local and regional Recovery Coordinators in the State of Connecticut. The goal of this companion-volume to the Local Emergency Management Director and Municipal Official Handbook (Local EMD and CEO Handbook), is to provide insight into the consequences of disaster and guidance to prepare for future disasters. It was prepared by CT Rises funded through the State of Connecticut Department of Housing under the Community Development Block Grant-Disaster Recovery (CDBG-DR) program, and is intended to do the following:

- 1. Provide an overview and analysis of Superstorm Sandy response and recovery efforts
- 2. Provide best practices, lessons learned and recommendations based on the response to Superstorm Sandy
- 3. Provide Local and Regional Recovery Coordinators with a community-based framework for recovery
- 4. Report on innovative national disaster recovery tools and programs
- 5. Share stories of recovery and the impact on people and programs

This document supports efforts to engage communities to be prepared for future disasters by examining and learning from previous natural disasters in Connecticut, especially Hurricane Irene, in August 26, 2011, and Superstorm Sandy, which made landfall October 28, 2012.

It's clear that continuing to fund crisis-to-crisis is not only insufficient, but unsustainable. Funding for disasters must be more strategic—and with an eye to mitigating loss through disaster preplanning, building community resilience, as well as Non-Governmental Organization (NGO) partnerships and collaborations.

Preparedness is a shared responsibility; it calls for the involvement of everyone — not just the government — in preparedness efforts. By working together, we can help keep the nation resilient when struck by hazards, such as natural disasters, acts of terrorism, and pandemics. Planning necessitates taking stock of not only the potential hazards, but also the response and recovery capabilities of local government. Recovery planners should include all stakeholders in preparing and updating emergency plans— the planning process should involve the Whole Community.

The phrase "whole community" appears frequently in preparedness materials, as one of the guiding principles. For the purpose of this guide, "Whole Community" includes:

- Individuals and families, including those with access and functional needs
- Businesses
- Faith-based and community organizations
- Nonprofit groups
- Schools and academia
- Media outlets
- All levels of government, including state, local, tribal, territorial, and federal partners



Photo: Bridgeport CT. Channel 12 News

1. Introduction: AN OVERVIEW OF EMERGENCY MANAGEMENT IN CONNECTICUT

There are two phases of recovery:

Short-term recovery. During short-term recovery, many emergency and relief programs complete their work. Restoration of infrastructure and vital life support systems happen in this phase. The community identifies local resources to form a long-term recovery group (LTRG), and initiation of plans for permanent housing begins.

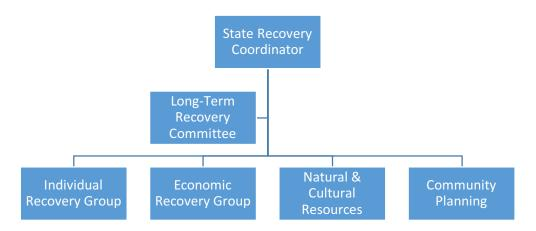
Long-term recovery. Transition occurs between the presence of national organizations and the local community. Implementation begins for disaster case management (DCM) and recovery initiatives administered by the local community.

Construction activities include repairing, rebuilding or relocating homes, proceeds during this phase. Resumption of the routines of daily life characterizes this phase. Human, material, and finan-

cial resources come into a community after a disaster, but will decrease as public awareness diminishes over time. A strong, well-organized Long-Term Recovery Group can ensure that available resources are utilized to address recovery needs.

State Response Framework (SRF)

In Connecticut, emergency management at the state level, is implemented through the State Response Framework (SRF). The SRF describes the interaction of state government with local, federal and tribal governments, nongovernmental response organizations and other private sector partners, the media, and the public in implementing emergency response and recovery functions in times of crisis. The Department of Emergency Services and Public Protection, Division of Emergency Management and Homeland Security (DESPP/DEMHS) has the primary responsibility for the development and implementation of the state's emergency management program. DEMHS is supported by the DEMHS Advisory Council and its various sub-committees including the Long-Term Recovery Committee.



The State Long-Term Recovery Committee

The State Long-Term Recovery Committee (SLTRC), a subcommittee of the DEMHS Advisory Council, is comprised of local, state, federal, and private sector partners working together to enhance long-term recovery and prepare for future events. The SLTRC is co-chaired by the state Department of Insurance and the state Department of Economic and Community Development, under the auspices of the State Disaster Recovery Coordinator. The State Long-Term Recovery Committee conducts regular meetings to discuss and review plan updates, best practices and next steps in ensuring that Connecticut is better prepared for future disasters.

Planning

The structure of the SRF aligns with the <u>National Response Framework</u> (NRF). The SRF describes how the State and its partners will work together to support local government and residents in responding to disasters and emergencies. In addition to State plans, each DEMHS Region has developed a Regional Emergency Support Plan (RESP) which outlines enhanced mutual aid within the region. Each municipality in the State has developed and maintains a Local Emergency Operations Plan (LEOP). An <u>LEOP template and resources</u> can be found on the DESPP/DEMHS website. The State and municipalities organize their emergency response under the standards of the National Incident Management System (NIMS). Under NIMS, response capabilities are organized into Emergency Support Functions (ESFs). **ESF-14** is the Recovery support function. As part of the SRF, the State of Connecticut Disaster Recovery Framework and ESF-14 outlines the following activities:

- 1. Training and Exercises
- 2. Emergency Plan Updates
- 3. Community Education and Awareness
- 4. Assessment of State and Local Hazards and Risks
- 5. Partnerships with Response and Recovery Partners on Local, Regional, State and Federal Levels
- **6.** Identification, recruitment and Training of Volunteers in Disaster Response and Recovery

The most important preparedness activity for State, Regional and Local recovery planners is advance planning. Planning necessitates taking stock of not only the potential hazards, but also the response and recovery capabilities of local government. Recovery planners should include all stakeholders in preparing and updating emergency plans— the planning process should involve community members including residents, regional partners, state agencies and organizations. Whole community partners should also be included in training on the emergency plans. Exercises help to identify planning gaps and corrective actions. The After-Action Reports and Improvement Plans that are developed as a result of exercises should be utilized to update these plans.

The mantra of recovery is: "All disasters start and end locally." While federal, state and regional recovery agencies will provide coordination and assistance, municipal leaders are the ones whose abilities and skills will shape long-term recovery outcomes.

United Way 2-1-1

Under the SRF, United Way's 2-1-1 is the statewide point of access for information and resources on emergencies or disasters by phone or online (www.211ct.org). 2-1-1 provides information and referrals to residents and businesses during and after disasters. This system provides a critical service throughout the recovery process. United Way 2-1-1 has a seat at the State Emergency Operations Center during drills and activations.

For more on 2-1-1, see Appendix C or visit 2-1-1's website at http://www.211.org/.

CT VOAD

The mission of CT Voluntary Organizations Active in Disaster (CT VOAD) is to provide a liaison with volunteer organizations that provide disaster services and local, state and federal agencies. CT VOAD has a seat at the state Emergency Operations Center (EOC), at the State LTRC and at the IR (Individual Recovery) Working Group. Its mission is to foster efficient, streamlined service delivery

while eliminating unnecessary duplication of effort through cooperation in the four phases of disaster: preparedness, response, recovery and mitigation. Recovery begins and ends with voluntary organizations.

American Red Cross and other non-profit organizations that are active in disaster response are members of the CT VOAD. For more information on Red Cross see Appendix B, or visit The Connecticut Red Cross online at www.ctredcross.org. Additional information on CT VOAD is contained in Appendix A and on the CT VOAD website, at ctvoad.communityos.org.

CT RISES

Working in collaboration with CT VOAD, CT Rises is a statewide long-term recovery non-profit and is comprised of non-profit and governmental partners. CT Rises was formed immediately after Superstorm Sandy, a disaster that, along with two major disasters that preceded it (Tropical Storm Irene in August of 2011 and the October Nor'easter of 2011), affected our state and its residents and changed the way we look at disasters.

> CT Rises is an organization dedicated to resilience and long-term recovery. What this means for Connecticut is that the next time disaster strikes declared or otherwise—we will be able to assist with effective collaboration, and revitalize our towns and cities more completely.

CT Rises provides guidance and assistance to local and regional recovery coordinators, as well as local and state partners for all types of disasters: natural, man-caused, small or large, as well as declared or non-declared. Working with the State, CT VOAD, as well as private and governmental partners, CT Rises assists in the coordination of recovery activities. For more information, visit www.ctrises.org.

While the focus of this report is on Superstorm Sandy recovery, the guidance and lessons learned are useful in any type of event that overwhelms a community. This guide is intended to be a resource which can be used in conjunction with:

- The Local Emergency Management Director and Municipal Official Handbook
- The Local Emergency Operations Plans
- The Regional Emergency Support Plans
- The <u>State Response Framework</u>, including ESF 14 <u>State Disaster Recovery Framework</u>.

It is important to note that "individuals having access and functional needs" refers to persons who may have additional needs before, during and after an incident in functional areas, including but not limited to: maintaining health, independence, communication, transportation, support, services, self-determination and medical care.



Post/Bayview area of Milford

2. TROPICAL STORM SANDY— A CASE STUDY

Challenges as a result of an expedited declaration

Superstorm Sandy made landfall in New Jersey on October 29, 2012; by 6:00 P.M., winds statewide reached tropical storm force strength. Although the storm was not hurricane strength when it hit Connecticut, the ravages of wind and water were severe. Recovery efforts continued through the end of 2018, with mitigation initiatives continuing thereafter.

Due to the unusual severity of Superstorm Sandy, the State of Connecticut received an expedited Major Disaster Declaration which included both Public Assistance (municipal and state assistance) and Individual Assistance (assistance for households) for the four shoreline counties. As part of the declaration, the Small Business Administration Disaster Loan Program was also released.

An expedited declaration is when a major disaster is declared:

- Without the normal process of collecting damage data from municipalities
- Without conducting Joint Preliminary Damage Assessments (PDA)
- Without submitting a formal declaration request

Although this released federal disaster assistance programs sooner, the lack of PDAs did present some challenges.

- The number of impacted residents and the full extent of damages was not immediately known.
- The need for disaster case management services exceeded original expectations
- The ability to access other disaster programs, many of which required assessments, was affected and resulted in delays
- Unmet needs of impacted residents were not fully realized in the initial stages of recovery
- The demand for additional municipal support was not anticipated (land use, building official)
- The Emergency Management Director in many municipalities also took on the role of the Recovery Coordinator (in smaller scale disasters this was commonly done)
- The ability to share vital information with residents was impacted

Based on information gathered in the Joint PDAs, FEMA can project the number of registrations they may receive. Without the PDAs, estimating the level of uninsured damages and impacted households was more difficult and affected the State's application for a supplemental program under Individual Assistance (IA). The State applied for FEMA's Disaster Case Management Program (DCMP), a supplemental program under IA, that would provide 18 months of funding for disaster case management. As outlined in the program guidance, FEMA conducted an assessment of the need for the program and the capacity of non-profit organizations currently providing disaster case management services in the State. After reviewing the State's application and the assessment, FEMA advised that the assessment results were very low and the State's application was denied. The denial was based on FEMA's estimate of the number of potential cases and their assessment of the capacity of existing non-governmental organizations to provide Disaster Case Management.

The State filed an appeal, demonstrating that as further data became available, there was a clear and continuing need for the Disaster Case Management program in Connecticut. Additional factors such as the complexity of disaster programs available and the fact that residents were still recovering from the impact of Tropical Storm Irene were also cited. Although the appeal was successful, there was a significant delay in implementing the program.

This was the State's first application for FEMA's DCMP. With past disasters, our Individual Assistance staff and volunteer organizations had been able to address resident concerns and provide referrals for assistance. Following this disaster, residents needed additional support and guidance in rebuilding their lives.

Sandy Residents and Case Management

The resiliency of shoreline residents has been impacted by recurrent disasters. Superstorm Sandy impacted Connecticut's shoreline in areas that had been devastated by Tropical Storm Irene just one year earlier. Residents who were still in the process of rebuilding their lives and homes were again hit by a disaster. These residents needed additional guidance to help them navigate the various federal, private, foundation programs that are available to affected residents.

Over 1,200 Connecticut residents registered via 2-1-1 or through recovery groups for Disaster Case Management services (DCM) with \$7 million in direct aid provided.

Demand on Municipal services

The first weeks following a disaster revolve around taking care of urgent needs: clearing streets of debris; assessing damage to residences, businesses and infrastructure; and working with State and Federal agencies. The level of damages sustained from Tropical Storm Sandy created additional demands for municipal services.

Many municipalities faced the following:

- Difficulty in balancing recovery efforts while continuing to manage day-to-day city operations, including land use, economic and emergency management departments
- Slow transition from emergency and response functions to long-term recovery management
- The challenge of managing donations and linking residents to local resources
- Assessment of damages and the scope of unmet needs

Particularly in the area of repair and reconstruction, there were a number of issues post-Sandy, such as:

- Many individuals and city officials began undertaking recovery too soon. Post-Irene, building
 officials were issuing permits for storm repairs without a complete damage report. In some
 cases, homeowners were not aware that if the cost of repairs exceeded 50% of the value of
 their home, their work would be stopped by the building department and the homeowner
 would need to elevate.
- There were instances of homeowners opting to demolish their condemned homes; however, they were unaware of the need to inform their mortgage company. Some of these residents faced foreclosure.
- Residents started repair work without understanding the total costs involved, leaving them unable to complete repairs
- Residents hired the 'cheapest' contractors and found their homes not were not in compliance with building codes
- Homeowners did immediate repair work, such as mold remediation, that either did not meet standards or was unnecessary due to the home needing extensive repairs
- Municipalities found themselves unprepared for zoning issues. For instance, many homes in the Bayview area of Milford were multi-family. The town was confronted with residential demands to rebuild while zoning regulations prohibited the rebuilding of non-conforming structures and non-conforming uses. The confusion surrounded rebuilding of garages and fences also stymied local officials and frustrated residents.
- For those homeowners who were unable to afford the full cost of rebuilding or needed to mitigate their homes, there was a lack of understanding of the available grants programs such as Community Development Block Grant Disaster Recovery (CDBG-DR) and the Hazard Mitigation Grant Program (HMGP). Post-Irene, many homeowners applied for HMGP to

help defray the costs of mitigation but were not aware that homes that had been substantially damaged were ineligible for the program.

Local Recovery Coordinators

The Emergency Management Directors in many municipalities also served as the Recovery Coordinator. In small scale disasters, this may have worked fine. Due to the severity of Superstorm Sandy, the need for dedicated recovery staff became apparent.

Local and Regional Recovery Committees

Post-Sandy, CT Rises and all 4 local Long Term Recovery Committees (LTRG) operated unmet needs committees. These committees were operated by volunteers who did not serve in an official capacity with the city. Unmet Needs Committees were set up in Norwalk, Fairfield, Bridgeport, and Milford. As originally envisioned, funding for resident unmet needs would be sourced through the LTRG in their community.

CT Rises operated a state-wide unmet needs group that worked to meet the needs of CT residents living outside of towns with LTRGs as well as providing additional assistance, if needed, to residents who had exhausted funding through their local LTRG.

Given the scope of damage and limited resources, it was not possible for any one agency to handle the unmet needs of residents. Participating agencies providing disaster case management services included: The American Red Cross, Catholic Charities of Fairfield County, United Way, UMCOR (United Methodist Committee on Relief), and The Salvation Army.

The process during Sandy was agency-centric, with agency DCMs undertaking recovery planning and providing assistance based on their own agency's criteria. Residents were referred to other agencies as needed for additional financial assistance. Unmet needs groups tended to be the last funding resource, although not in every case.

This process was in part necessitated by the late start of some community's unmet needs groups. It would have been preferable for these groups to be used as a first stop for recovery planning and resources. LTRGs and their unmet needs groups have a wider array of expertise available as well as the ability to provide a forum for other funders who can provide assistance.

The result was residential recovery not initially handled by local recovery groups and partner recovery agencies who participated through LTRGs. This posed several issues and challenges:

- Recovery planning, including all recovery assets that would be available through the unmet needs committee was not readily resourced. Agencies used their own resources to meet the needs of clients.
- Eligibility for assistance varied from agency to agency. In some cases, an agency would deny assistance without referring to other agencies whose help may have been available.

- Reviewing recovery plans with local recovery coordinators and unmet needs groups helps arrive at more efficient and at times less costly ways to provide assistance—this was missing in the agency-centric approach.
- LTRGs were unable to track recovery in their own community
- American Red Cross-funded unmet need committees were required to demonstrate need and spend money within a certain time frame; when agencies failed to use these earmarked funds, they depleted their own funds (those which could be used for residents not served by an LTRG)

CT Rises found that many case managers disliked using unmet needs groups; some of the reasons included:

- Case managers were handling more than 35 cases each in the first two years, and did not feel they had the time to prepare for unmet needs groups who met on a monthly basis.
- Paperwork was considered cumbersome, and in the first months of meetings each unmet needs group had different criteria and paperwork
- Processes were streamlined and templates provided, resulting in greater efficiencies

3. Additional Challenges Post-Sandy

Complexity of Disaster Assistance Programs and Funds

Due to the severity of damage brought by Superstorm Sandy, more sources of disaster assistance were available than in previous disasters. Foundation funds (Robin Hood) and Federal Programs under the Sandy Recovery Act such as the Community Development Block Grants (CDBG-DR were newer disaster programs to the State. The various eligibility requirements and program criteria could be confusing to residents trying to find the best program to meet their needs.

Unlike many states, Connecticut does not have a county government structure to handle the distribution of recovery funding. In its after-action report, the City of Bridgeport commented, "When recovery funding became available, it was left to be determined how the funds would be distributed within each municipality. Not having dealt with this magnitude of a disaster before, there were largely no mechanisms in place."

Challenges with Navigating Federal Programs - Hazard Mitigation Grant Program (HMGP)

- Applicants needed to provide estimates and plans at the time of grant submission—which went through the municipalities grants administrator
- There were out-of-pocket costs for residents just to be able to submit the application; plans (including in some cases engineered drawings) cost more than \$5,000
- The time between application, plan review, and final approval was years. This meant for some residents, if not most, that the costs for elevation had increased
- Many homeowners did not have the ability to pay full costs of mitigation (on average \$100,000); but reimbursements were so slow that municipal officials told residents they should be prepared to pay the entire costs
- To be compliant with HMGP rules, the only activity that the homeowner could undertake was elevation—changes to the structure cannot be made (regardless of who is paying for those changes)
- For some homeowners, there were approval delays for changes to stairways or decks due to the planned elevation. This was true when mechanicals needed to be elevated and new outside structures needed to be built.
- The complexities of managing HMGP projects have caused some municipalities to refuse to offer HMGP to their residents

Most municipalities were very familiar with dealing with reimbursable grants; but HMGP was, according to many city economic development directors, too difficult and time-consuming to navigate

Challenges with Post-Disaster Volunteer Deployment

CT Rises, in its development of a volunteer program, encountered some barriers, including:

- The lack of tracking tools
- Hesitation from municipalities and home owners about utilizing volunteer groups, due to concerns with liability, and possible proselytizing

The lack of tracking tools made it difficult to match projects with appropriate volunteers. For instance, when HomeFront (homefrontprogram.org/), a community-based home repair program providing free home repairs to low-income residents, was available for roof repairs, CT Rises sent an inquiry to disaster case managers concerning:

- Clients that needed repairs to roofs
- Clients that met HomeFront's income guidelines
- Clients' location

Using the tools that they had, DCM groups could not readily identify appropriate clients. There was some difficulty in matching repair needs with available and suitable volunteer groups

Integrating volunteer projects into assistance was perceived by some case managers and recovery coordinators as burdensome. For instance, paying for a contractor to repair or replace the roof was sometimes faster than coordinating with available volunteer groups.

There was also skepticism about volunteer repair and rebuild on the part of clients, as well as disaster case managers and some municipal recovery leaders. CT Rises, working with local churches, was able to locate a home in Hamden for Methodist repair groups, because volunteers found it difficult to work in some areas of the state due to a lack of available and affordable housing.

Some municipal leaders were also skeptical. For example, WorldRenew (www.worldrenew.net/), an international disaster recovery organization, was initially turned away from providing door-to-door assessments that were designed to help both case managers and CT Rises to understand the scope of the disaster. Municipal leaders, who had just completed their own city-wide assessments, were concerned that residents would be confused by additional assessments and that the results might impact federal disaster assistance. There was also a concern about possible proselytizing. CT Rises was able to address many of the concerns, and World Renew ended up providing assistance to hard-hit communities.

Other challenges faced while deploying volunteers:

- *Clients Above Area Median Income (AMI).* Some programs (such as HomeFront) were exclusively for lower income residents (those at 80% or below AMI); however, CT Rises had many clients at or above AMI who were unable to recover without charitable assistance
- Lack of quality communication with available volunteer groups. Although CT Rises, in coordination with other CT VOAD partners, began to develop and implement volunteer operations, this did not occur until late in 2014.
- *Need for a central database.* It is evident that there is a need for a central database, to be updated at every instance of a disaster, to match resources and needs efficiently

- No clear direction for Volunteer groups. Hoping to provide assistance in the early months following the disaster, Volunteer groups were sometimes stymied since there was no clear direction on specific needs or where they were most required. As a consequence, volunteer groups moved on to other areas where volunteer opportunities were better defined.
- Obtaining Permits and work quality. Some volunteer groups worked directly with homeowners which resulted in issues. In some cases, the work was not permitted, or had not been completed, or some of the work was found to be deficient.

Challenges – Need for Rental Assistance

Many Connecticut residents did receive FEMA rental assistance, under IA, well over half of clients in disaster case management were registered with FEMA. However, in a review of the clients assisted by CT Rises and other groups, there were others eligible who did not obtain assistance, due to the following:

- Many residents reached their maximum grant under IA (using funds for home repairs)
- Many residents were not aware of the IA program's limited registration period
- There were delays in implementing FEMA's Disaster Case Management Program (DCMP)
- Some residents were hesitant to register for FEMA or any type of government assistance
- Some residents thought their home repair would take only a few months and did not anticipate needing rental assistance
- Some NGOs began paying for rentals from other funds, that in some cases rendered the client ineligible for FEMA housing assistance (to avoid duplication of benefits)
- Monthly rental caps for FEMA housing did not meet costs associated with housing in certain areas of the state. In these cases, DCM would try to help bridge the gap.
- FEMA closed its rental assistance in April 2014. This closure coincided with the end of The Salvation Army's Move in Assistance Program (MIAP), which also helped to pay housing costs

By the middle of 2014 (18 months after Superstorm Sandy) no stand-alone rental or housing program remained. However, CDBG-DR OORR and HMGP were just getting under way; neither program had funding earmarked for rental assistance during the repair and mitigation of homes.

Contractors and Rebuilding

In their after-disaster report, Bridgeport noted the following:

"A central system for identifying contractors and others is important, so case workers don't have to search for resources. This could be a database with people who are vetted almost like an Angie's List. Too much time was wasted with case workers having to figure things out." In some cases, residents had issues with contractors. Some clients of CT Rises reported they felt "taken-in" by their contractors. In some cases, work had been done without permits, or contractors did not complete a project or did sub-standard work. The lowest bid was not always the best option.

Mold was an issue for many residents impacted by Superstorm Sandy. Approximately \$1 million in mold remediation was funded by charitable organizations. Mold remediation can be expensive. Many residents, in the days and weeks post-flood, hired mold remediation services— sometimes costing over \$20,000—only to find out that the work was insufficient or not needed. Some mold remediation companies promised homeowners the costs would be covered by their insurance; however, for a variety of reasons, that was not always the case. There are volunteer groups trained to remove mold, but there were not enough in state at the right time in the wake of Superstorm Sandy.

List of Key Recovery Challenges Post-Sandy

- 1. Lack of affordable housing
- 2. Lack case managers trained on what is legally required when serving people with access and functional needs
- 3. Lack of appropriate accessibility for those with access and functional needs
- 4. Need for improved communications addressing the needs of those with hearing and visual impairments
- 5. Lack of partnerships and collaborations with organizations that can provide expertise and assistance addressing the needs of seniors, people with functional needs, etc. Lack of connection to peer support
- 6. Lack of housing that accepts pets
- 7. Lack of transportation options for displaced residents
- 8. Chronic unemployment or underemployment
- 9. Affordable child care
- 10. A need for pro-bono professional services—legal, financial, mortgage

Best Practices:

Housing—temporary and permanent—will be the toughest and most expensive challenge. Look at your most vulnerable housing pre-disaster and begin thinking about solutions, if that housing is destroyed.



4. PROGRAM GUIDANCE, RECOMMENDATIONS AND LESSONS LEARNED

A key factor in community resiliency is the ability of local government to confront the challenges of disaster. The strength and capacity of local, regional and state partnerships will all play a role in how recovery operations function.

Key Steps for Municipalities to Build Resiliency

In addition to the items outlined in the Recovery Checklist (Appendix 3), municipalities should consider the following steps to increase resiliency:

- Appoint or maintain a local Recovery Coordinator as the municipal link to regional, state and federal agencies—including the State Long-Term Recovery Committee and Individual Recovery Working Group
- Coordinate with the DESPP/DEMHS to pre-identify locations for FEMA's Disaster Recovery Centers (DRC).
- Review the guidance for setting up a municipal or regional Resource Center or a Municipal Assistance Resource Center (MARC) to provide extended assistance.
- Improve pre- and post-recovery communications with local and regional partners participate in CT VOAD, Regional Emergency Planning Team (REPT) and other regional meetings.
- Review construction/rebuilding permitting and confront possible zoning issues that may hinder recovery efforts

- Expand the recovery role of Economic Development department, through participation in Joint PDAs. Designate department staff to develop an understanding of federal and state recovery programs, including loans and grants that may become available after a disaster
- Explore ways to reach more residents through the use of the town website, social media to:
 - Provide updated information
 - Encourage the use of 2-1-1 as a resource
 - Encourage residents to visit FEMA's Disaster Recovery Centers (DRC) for information on disaster assistance programs. (when applicable)
 - Encourage residents to apply for assistance (when applicable)
- Establish or partner with adjoining communities to form effective Long-Term Recovery Groups
- Recruit and train new CERT (Community Emergency Response Team) members and sustain existing members with participation in advanced training, exercises and activations (see the Citizen Corps Program and Handbook for additional information)
- Maximize non-monetary resources, including local and state-wide volunteers
- Solicit and manage donations

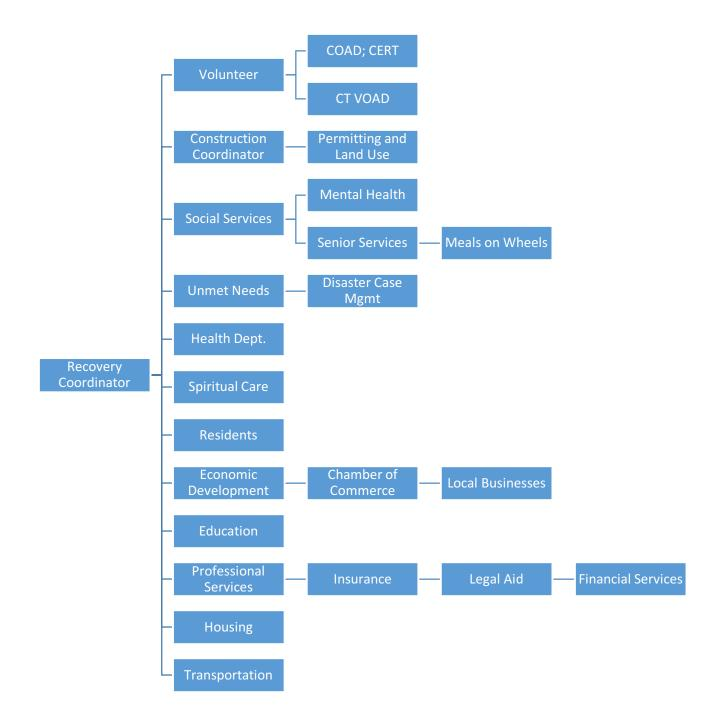
Local Recovery Coordinator

Municipalities are encouraged to appoint a Local Recovery Coordinator. This effort has already begun in many municipalities through coordination of the Regional Emergency Planning Teams (REPTs). REPTs are multi-jurisdictional, multi-disciplinary planning teams in each of the five planning and preparedness regions of the Connecticut Division of Emergency Management and Homeland Security (DEMHS) The person selected to serve as the long-term recovery coordinator should not have a competing disaster response role. For example, a municipality should not select its Emergency Management Director to serve as the long-term recovery coordinator since their response role will prevent them from the proper focus on recovery.

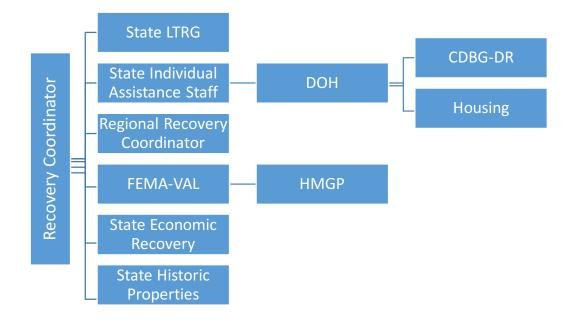
Role of the Recovery Coordinator

The State ESF-14 identifies the Recovery Coordinator as the lead in both pre-disaster planning and post-disaster recovery operations. Local Recovery Coordinator will coordinate with local, regional and state partners:

PREPARING FOR LONG-TERM DISASTER RECOVERY



PREPARING FOR LONG-TERM DISASTER RECOVERY



Long-term recovery coordinators do not need to be experts in emergency management, but rather people who have a strong basis in community development and knowledge of the community's demographics, such as a municipal planner.

Recovery planners must be proactive in reaching out to all community stakeholders prior to a disaster. They should address long-term recovery planning with the same focus as preparing for emergency response. Regional and state recovery agencies assist local communities to develop the tools and training needed to ensure competent recovery planning, and must link to the State Long-Term Recovery Framework early, and throughout the process.

Ensuring inclusion of the whole community is the cornerstone of any successful recovery effort. Understanding legal obligations and sharing best practices when planning and implementing recovery strategies to avoid excluding groups is critical.

It is critical to provide current information on shelters, resources, etc. to United Way 2-1-1

> FOR ACRONYMS SEE APPENDIX 1 Page 17

A CONCISE TO-DO LIST

- Do not tell your residents that everything will be made better in 1, 3 or 6 months. Tell them recovery takes time and you will work together toward that goal. Recovery is a marathon, not a sprint.
- Identify a long-term recovery coordinator who is NOT an emergency services employee. They will be busy with response. Do this now, prior to disaster.
- Introduce yourself to your DEMHS Regional Coordinator. He or she is your link to the State.
- Have your assessor, your planner, and your building inspector ready to work with all disaster assessment teams – including the American Red Cross, FEMA and World Renew.
- Remember: thorough assessments based on proper documentation will mean more funding opportunities.
- Work with the State, FEMA, 211, VOADS and the American Red Cross on a regional Multi-Agency Resource Center to get it up and running. Get yourself and your people there. The volunteers are on their way.
- Volunteers and Donations. Using Volunteers correctly can save your town or city the 25% that FEMA will not reimburse for public assistance. Donations: people will want to help and donate. Cash is the best kind of donation, as you don't want what you can't use or store. The more quickly you can organize a Long-Term Recovery Group, the sooner volunteers and donations can be organized and distributed.
- Call your local movers and shakers the Rotary Club, the Lions' Club, religious leaders, PTA heads and seniors active in the community. Find out what their neighbors are saying and what they need. Ask them for suggestions for recovery committee members.
- Inclusion and diversity matter. Your Long-Term Recovery Group should be comprised of members that represent the whole of the community. This may mean venturing out of your political or social circles.
- Invite CT Rises to meet with your committee. Do not re-invent the wheel the sooner your committee has its credentials, the sooner they can expect assistance.
- Ask what FEMA can provide and make sure your regional representative and your emergency director advocate loudly for these programs. The worst scenario for a politician is to have it said that they didn't do enough.
- If you have local large businesses and corporations, call on them. Ask them to consider directing some funding to your local long-term recovery groups the LTRG will be there to the end helping their employees.
- Most disasters are widespread look at recovery options with a regional eye. Resources can and should cross town lines.
- Regardless of the type of disaster, housing—temporary and permanent—will be your biggest challenge. Current rebuild programs take years to be completed.

- Silver Lining: Use this opportunity to fix what was broken or missing before the disaster. Is the street torn up? Put in sidewalks where there were none! Seniors out of unsafe homes? Look now for developers and funding opportunities for senior housing.
- A disaster may have an effect on the physical, mental and emotional health of your citizens. Be empathetic in dealing with all who have been affected.



5. DISASTER RECOVERY CENTERS (DRCs)

FEMA opens DRCs in coordination with the state following an IA declaration. These centers are designed as a central location where residents and businesses can receive information and ask questions on disaster assistance programs.

In order to facilitate the opening of DRCs within 48 hours of a declaration, DESPP/DEMHS has entered into to a Memorandum of Understanding with community colleges and interested municipalities. The MOU outlines FEMA's requirements and expectations for DRC operations.

For more information on DRCs – see the State Disaster Recovery Framework (ESF 14) (https://portal.ct.gov/DEMHS/Emergency-Management/Resources-For-Officials/Planning-For-All-Hazards) (https://bit.ly/2WydrsX)

Best Practices: Attend a CT VOAD meeting in "blue skies" and work to identify a local, long-term recovery coordinator.

Assistance Centers

Following a disaster, a municipality may choose to open up a resource center to provide additional, longer term assistance to residents. The American Red Cross has developed a Multi-Agency Resource Center (MARC) protocol on setting up a center. Ideally, these 'centers' are located at neutral locations and are places where a full range of disaster resources are represented. In order to be fully accessible, centers need to comply with the ADA and the federal Rehabilitation Act. These include the ability to provide equally effective communications, admitting service animals, modifying policies and practices when necessary to provide accommodations to residents with access or functional needs.

Ideally, MARCs are operational within the first weeks after a disaster event.

- Planning for where and how these centers operate and who should be represented at these Centers should be coordinated pre-disaster
- At a MARC and working with professionals, residents can formulate a recovery plan and begin the process of recovery

MARCs can differ by community, but some of the professionals and others who should be present include:

- Representatives from mental health agencies
- State Independent Living Council, Centers for Independent Living Centers and other statewide support organizations that understand access, effective communication and policy and practices for people with disabilities
- Case management agencies (i.e. The Salvation Army, Centers for Independent Living) who will be representing clients with unmet needs
- The American Red Cross and other assistance agencies (or their materials re: available assistance)
- Volunteers from the legal, banking, and mortgage and insurance industries to answer questions from residents
- A volunteer or representative from state agencies assisting in disaster
- A member or representative from VOAD
- Volunteers to assist in child care
- Seniors or older adult representatives through Area Agencies on Aging and other aging organizations
- A representative from the building trades
- An agency or person to fully coordinate the MARC

Specific types of assistance and services provided at a MARC are determined by participating agencies based on community needs and available resources. The resources may commonly include:

- Information about the casework process, how to obtain assistance, and referrals to other off-site services as available
- Assistance with navigating grant and federal or state programs that provide assistance to residents and businesses
- Mental health services and peer recovery specialists
- Emotional and spiritual care, as well as other health and mental health services (with a provision for MARC staff to receive support and prevent emotional fatigue)
- Access to systems that support reunification including, but not limited to, email accounts, social media sites, and reunification tools such as the American Red Cross "Safe and Well" website, which enable those affected by the disaster to register and notify family members of their condition and location.
- Office areas provided for paperwork management
- Distribution of bulk supplies
- A location that serves as a meeting place for families, friends and community members

While different communities may determine additional principles, most MARCs are designed to:

- Expedite individual, family and community recovery following a disaster
- Provide efficient, effective assistance to individuals and families affected by a disaster in a single, "one stop shop" location
- Minimize the time and travel distance needed for affected individuals and families to obtain assistance after a disaster
- Aid the reunification of family and friends
- Maximize the use of collective resources and expedite the ability of organizations to deliver services

All MARCs have an obligation to provide physical, program and effective communication access. It is critically important to note that individual, family and community needs cannot be expedited unless access and functional needs are met and people have equal access to disaster services.

Response-to-Recovery Phase Communications

As part of their Local Emergency Operations Plan (LEOP), the Emergency Support Function (ESF) 15 outlines emergency messaging and external affairs. The following should be considered under ESF 15:

- Equally accessible communication strategies for people with visual and speech impairments. This includes sign language interpreters on screen and in-person, website with screen reader compatible and accessible to people with visual needs.
- Strategies for use of the municipal web site, including Podcasts and web-streaming
- The use of social media such as Facebook and Twitter, to disseminate preparedness, response, and recovery information
- Regular website updates during the recovery phase to provide information relating to recovery ery resources, building permits, businesses re-opening, municipal recovery activities, and programs for residential recovery

- Methods of communicating with faith-based organizations and community organizations
- Providing translators or translated information to provide preparedness, response, and recovery information
- Communication tools to support secure and consistent communication among municipal staff
- Methods of sharing information on damage assessment, permitting, and inspection information to residents and business owners
- Use of the municipality's emergency notification system to provide key information
- Regular media updates and press releases (ask local news outlets to provide a regular feature updating recovery efforts and relaying key information)
- Flyer distribution to: hotels and motels; door to door; cafés and other community meeting places; all municipal offices

The information provided, especially in the early phase of recovery, should be focused on:

- Encouraging residents to contact 2-1-1 for information
- Identifying the types of disaster assistance available
- Advising residents to contact their insurance carriers
- Stressing the importance of registering with FEMA.gov (if a major disaster has been declared authorizing Individual Assistance)
- Ensuring that displaced residents are not forgotten
- Reuniting families and loved ones

As with an emergency communications plan prior and during a disaster, a post-event communication strategy should include outreach to:

- People with limited literacy
- Speakers of other languages (as well as the deaf community)
- People with functional needs

An example of an effective communication tool is "Show Me." This booklet serves as a communication tool for emergency shelters.

Effective and accessible communication for all residents must continue throughout a disaster.

Those impacted by disaster should not feel—or be—forgotten.

Keeping the disaster recovery process in the minds of residents also helps keep disaster assistance flowing into the community, in the form of direct donations or volunteers.

Best Practices: In a symposium on Katrina, participants urged that a pre-disaster community center be formed. This center would provide post-disaster contact information as well as taking resident contact information. Too many people who could not return to their homes were "lost" to their community and friends.

Registering with FEMA

Following a declaration authorizing Individual Assistance, FEMA opens its registration process. Unfortunately, despite press releases and other forms of outreach, many impacted households do not register for assistance. In some cases, residents may be overly optimistic about what it will take to recover from a disaster, or what their share of the costs may be to rebuild their homes. Depending on the disaster, a variety of disaster programs may be available.

Key messaging following an IA disaster declaration includes encouraging affected residents to contact their insurance company and register for FEMA assistance.

It is important that residents gain an understanding of the types of disaster assistance programs available through FEMA and non-governmental organization disaster programs. Information can be accessed through United Way's 2-1-1 (a confidential, free, 24-hour service to connect residents to human services). A variety of resources maybe available; depending on the disaster, this may include:

- Financial assistance for clean-up, repair and rebuild
- Rental assistance and other housing needs
- Information on rebuilding and mitigation grants
- Mold testing and remediation
- Advocacy
- Recovery guidance
- Legal and mortgage assistance
- Access to spiritual care and mental health professionals
- Donated goods such as clothing

Best Practices:

Following a disaster declaration, residents should contact their insurance companies and register with FEMA.

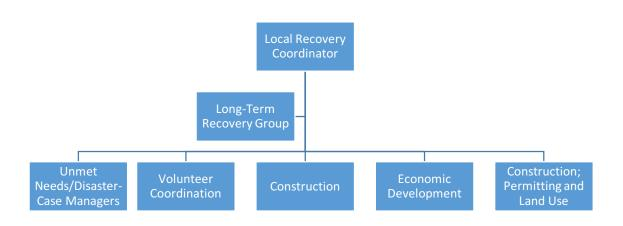
Outreach to residents is not one-way. Those assisting in the response-recovery phase have the opportunity to get a first-hand assessment of the types of needs and populations that are most affected. Communication of residents' needs with the local and regional Recovery Coordinators will aid in the recovery process.



6. LONG-TERM RECOVERY GROUPS (LTRG)

Establishing a municipal Long-Term Recovery Group (LTRG) is central to recovery. Its formation will set the tone and pace of recovery. The unmet needs group will provide the framework and criteria for addressing the needs of impacted families—either through direct financial assistance or by providing access to professional services, donations or volunteers.

The Recovery Coordinator can identify governmental and non-governmental individuals to participate in the LTRG.



LTRGs should include representatives from:

- Businesses
- Faith-based organizations
- Professional services such as financial and legal, social services, community advocates, education, and residents

While the LTRG is a mechanism for the municipality to move forward, public-sector participation is imperative in order to have an involved and informed citizenry.

An ideal board would consist of a mix of local citizens, members of the volunteer community, and representatives of the "helping community," including mortgage, insurance, banking, and construction.

What you need in a long-term recovery group is community knowledge and flexibility, an ability to seek solutions. A bureaucratic or government-centric long-term recovery group may not always allow for this.

The LTRG should also designate committees; these committees should be led by non-governmental organizations and residents. Key committees are: Unmet Needs/Case Management; Construction and Land Use; Volunteer Management and Coordination; Economic Development.

Under Connecticut's Disaster Recovery Framework, the local Recovery Coordinator will be the person to convene a long-term recovery group. Post-Superstorm Sandy, the State had four local LTRGs, and CT Rises served as the statewide LTRG, providing assistance to communities with an LTRG, as well as communities that did not have recovery groups or unmet needs funding.

Importance of DCM-LTRG Partnership

The interaction between disaster case managers and long-term recovery groups is vital in disaster recovery. LTRGs often coordinate recovery resources for voluntary agencies in a community during the long-term recovery process. It is therefore imperative that clear, collaborative processes and policies are in place for case managers to access resources on behalf of clients.

Best Practices: Ocean City NJ's Long-Term Recovery Group assigned a disaster case manager to walk residents through the often-cumbersome process of applying for the state's rebuilding program.

There is no single "correct" way to structure the collaboration of DCM and LTRGs. The most appropriate structure is dependent on the nature of the disaster, the local community, the resources available, and the voluntary agencies working on the recovery. The following points should be considered:

- The Disaster Case Manager is the primary point of contact, assisting the client in coordinating necessary services and resources to address complex disaster recovery needs. Therefore, the Disaster Case Manager serves as the central link between the individual and family and the LTRGs.
- LTRGs must ensure that resource allocation is only provided to clients that have been approved through the case management process
- Identifying client information presented through the unmet needs process must be kept confidential. The LTRG shall not provide case specific information to any other entity external to the LTRG.
- Each LTRG should have an unmet needs review process consisting of members experienced in reviewing cases and approving funds according to pre-determined criteria
- There should be a fair and equitable process through which disaster case managers from various organizations may present cases to the LTRG in order to access recovery funds on behalf of their clients
- There should be a standard LTRG unmet needs application used by all Disaster Case Managers for their clients in order to access funds
- LTRGs have the responsibility of case presentation, including the forms and resources specific to the LTRG unmet needs process

Case Management Advisory Group

LTRGs are most effective when they are supported by a case management advisory group. Subject matter expertise of this group may serve one or more of the following functions:

- Provide support, guidance, resource development, and opportunities for training
- Offer the opportunity for peer review of cases to be presented to the unmet needs table.
- Coordinate with the other functions and committees of the LTRG
- Appoint a representative to serve within the LTRG leadership structure. The optimal LTRG structure is dependent upon the needs of the local community as well as the scale, nature, and resources of the disaster and recovery efforts.

Resources such as **SustainableCT** (www.sustainablect.com), provide municipalities with a variety of voluntary actions, designed to assist them to become more sustainable. It provides resources and tools that municipalities can use to implement actions, advancing programs for the benefit of all residents. The organization certifies and recognizes municipalities for their ongoing sustainability achievements.

There are a number of ways that disaster case managers can coordinate with LTRGs:

- Disaster case managers from various voluntary agencies access the LTRG through an established unmet needs committee, but operate case management services separately from the LTRG administration and infrastructure
- Voluntary agencies may pool their resources and hire one or more disaster case managers to work as employees of the LTRG
- One or more voluntary agencies may offer to provide case management services to individuals and families on behalf of the LTRG

LTRGs are encouraged to consider other factors, including but not limited to:

- Conflict of interest and dual relationships
- Capacity of the disaster case managing organization to provide services throughout the recovery phase (limited by available resources)
- Capacity of the disaster case managing organization to support the disaster case management personnel (limited by available resources)
- Capacity of the case managing organization to implement services in accordance with National VOAD Case Management Committee Guidance (<u>https://bit.ly/2C0J8p0</u>)
- Applicable State and Federal laws for hiring, retention and termination of staff relative to the time-limited nature of disaster recovery
- Equitable access to recovery resources whether the case manager is a representative of the LTRG or of a voluntary organization

Rebuilding—Permits and Ordinances

Planning and permitting services in the aftermath of a disaster will present a challenge to municipalities. Staffing levels in the building and land use departments are a major concern post disaster. Regular permitting operations in the local town halls will be overwhelmed by the volume and range of requests for assistance.

The municipality should consider planning for two approaches to handle the demand. First, if a DRC or Assistance Center is set up in the municipalities, provide staff from the departments and/or trained volunteers. Second, the building and zoning departments should plan for additional staff and extended hours, into the evening and on weekends.

Municipalities should consider entering into contracts or Memoranda of Understanding (MOU) with private companies or other entities, to supplement existing staff resources in the aftermath of a large-scale disaster. Services covered under an MOU could include providing adequate support for recovery-related data collection and mapping, damage assessment, permit review and processing, and property inspection services. Pre-positioning contracts and mutual-aid agreements to support recovery activities should be designed to address the nature of services required; the skills and experiences of staff; requirements for training and certification to ensure readiness and performance.

Considerations for Land Use Departments

- Additional staffing and extended hours including weekend hours
- Mutual aid agreements established with other municipalities
- Ensure land use staff understand DEEP (Department of Energy and Environmental Protection) and NFIP (National Flood Insurance Program) building requirements
- Provide on-line permit process, if possible (many residents may be displaced and living outside of the community)
- Plan for extra staff to handle inspections
- Consider prioritizing disaster plan reviews
- Explore Disaster Ordinance or regulations with the town attorney

Disaster Ordinance / Regulations

In order to establish emergency powers for extraordinary actions facilitating short-term recovery, Disaster Ordinance or regulations may be set in place to help to intervene in matters affecting private property and protecting public safety, and ensuring desired long-term recovery outcomes.

> Temporary and special regulations are at the heart of the early recovery process.

This type of ordinance is designed specifically to fill a void that often appears during immediate post-disaster hours, days, and weeks when it is difficult to obtain necessary quorums to adopt emergency authorizations to protect public health and safety.

Ordinances can provide special regulatory tools through which a municipality can enact temporary regulations following the declaration of a local emergency. These regulations will strike a balance between regulatory streamlining needed to facilitate recovery and protection of the underlying zoning laws.

Temporary and special regulations are at the heart of the early recovery process. Although state law or town ordinances may authorize certain incidental emergency functions, it is desirable to have a source of regulation enabling implementation of recovery. These can be achieved either through modification of existing regulations to expedite recovery or intervention on matters dealing with private property to protect public health and safety. Among these special regulations are provisions dealing with:

- **1. Environmental clearances**. Inland Wetlands, Zoning, and Coastal Area Management are some approvals that residents may need in order to rebuild after disaster
- 2. Debris clearance and hazard abatement. In compliance with state statues regarding access to private property, a municipality will need to work with the owners to remove debris appropriately and in accordance with the law
- **3. Damage assessment and placarding**. Assessing damage and classifying the level of damage must be consistent with FEMA's definition for affected minor, major and destroyed structures (see section on Damage Assessment). It is important to identify damage severity and what type of information is needed to assure public health, access and safety.
- 4. Temporary use and repair permits. This type of permitting will aid in the immediate restoration of critical facilities in an area adversely impacted by a major disaster (police, fire, emergency medical, or emergency communications facility). The placement of a recreational vehicle, trailer or a short-term storage facility on a residential or commercial property for use during rebuilding is an example of a temporary use permit.
- 5. Deferment of permit fees for repair and rebuilding. Fees for repair and reconstruction permits may be deferred until issuance of certificates of occupancy. There is often pressure to waive processing fees after a disaster when victims are unsure of their sources of financing for rebuilding. As an alternative, local governments defer fees to allow repairs and rebuilding to continue. Deferral of fees until occupancy permit issuance allows time to locate alternate funding sources without impacting necessary revenue flows to the municipality.
- 6. Continuity of nonconforming buildings and uses, accompanied by safety upgrades. In many older parts of cities and towns, buildings might be nonconforming legally in terms of use, height, number of stories, lot area, floor area, residential density, or other zoning requirements. This can be more common in beach communities and neighborhoods with rental properties. In theory, disasters are seen as an opportunity to eliminate legal nonconforming buildings and uses. In reality, following a disaster, property owners may seek to

reestablish the previous development pattern, including nonconforming buildings and uses. It is critically important to determine the existing programs and how they can be used to enhance hazard mitigation and public safety.

- 7. Development of moratoria to assure public health and safety. A moratorium is a temporary hold, for a defined period of time, on the issuance of building permits, approval of landuse applications or other permits and entitlements related to the use, development, and occupancy of private property in the interests of protection of life and property. This approach may be utilized to allow an examination of existing building and life safety codes. A new development moratorium might be useful based upon the results of damage assessment and recommendations from the municipal Building Official and the Recovery Coordinator. If all inspectors are working on disaster assessment, daily business tasks may need to be put on hold.
- 8. Emergency contractor certification. The Purpose of this measure is to reduce unscrupulous post disaster predator activity. It requires contractor certification in disaster clean up and reconstruction. In this process, the town or city verifies that contractors are properly registered and/or licensed with the state contractors' licensing agency of the state. Contractors must comply with state licensing.

Although temporary regulatory modifications outlined here are associated with the municipal code, federal and state disaster assistance will be contingent upon compliance with requirements of federal laws and programs, such as the National Flood Insurance Program, Stafford Act, National Environmental Policy Act, National Historic Preservation Act, and Endangered Species Act.

Changes to local ordinances, though temporary, will not change these federal requirements. For a detailed analysis of 2018 Connecticut Regulations and Recommendations for Future CT Regulations, see the University of Connecticut Institute for Resilience and Climate Adaptation (UCONN/CIRCA), Law and Policy White Papers: "Statutory Adoption of Updated Sea-Level Rise Scenarios," "Height Restrictions on Elevated Residential Buildings in Connecticut Coastal Floodplains," "Floodplain Building Elevations Standards – Current Requirements and Enhancement Options for Connecticut Shoreline Municipalities," and "Oceanfront State Coastal Management Programs." These were produced by UCONN Law School as a part of a "Municipal Resilience Planning Assistance Project Grant" funded by CT CDBG-DR.

Residential Repair and Construction

Bridgeport recovery coordinators noted that they needed

"... someone who specializes in construction management, available during the process; this would have avoided duplicating services, poor product and unnecessary repairs."

Ideally, recovery coordinators and long-term recovery groups should have access to a professional construction advisor. This person should not be associated with municipal government.

Bridgeport's observations were certainly not unique to Bridgeport; many case managers had little or no ability to oversee or gauge projects, nor were all unmet needs groups fully aware of construction needs. Moreover, in some cases, the DCM agency acted as the contractor.

- CT Rises had two construction professionals available (beginning in late 2014) who provided scope of work guidance and reviewed contractor quotes, in compliance with all local and state requirements
- CT Rises' construction verified that damage was disaster-related and not the result of deferred maintenance
- Bids were reviewed and all contractors needed to be in compliance with insurance, etc. Typically, at least two bids were required for repair costs between \$2,500 and \$7,500 and three bids for projects over \$7,500. This allowed homeowners to work with a contractor they felt comfortable using rather than needing to go with the lowest bidder.

Mold and Standing Water

- Even in homes that may have had slight damage or only basement flooding, mold can cause pervasive and serious health issues.
- Mold is especially dangerous for people with existing breathing problems caused by allergies or asthma. High levels of mold can cause problems for people who are relatively healthy. Both the CDC (cdc.gov) and the CT Department of Public Health (portal.ct.gov/DPH) provide information and details on mold and environmental health concerns.
- In addition to health complaints, mold damages building materials, goods, and furnishings as it grows. Mold growth and moisture may eventually compromise the build-ing's structural integrity. Because of potential health concerns and damage to property, mold should not be allowed to grow and multiply indoors.
- Damage may be done by one inch of floodwater. Mold is often hidden in building and home materials. Pulling up sections of carpet and padding, of wallpaper and wall board or sheet-rock is necessary if mold is present. Molding, floors and hollow core doors also need to be removed and examined. Crawl-spaces and attics are prime spots for growth. The growth can be identified by smell as well as color and texture. Generally, a mold growth area over 10 sq. feet should not be attempted for clean up by a homeowner or volunteer group.
- One very important step that all homeowners need to remember is to document damage. All flooded areas, all home contents and especially all areas that are hidden (e.g., mold beneath rugs) need to be photographed. Post Superstorm Sandy, mold abatement cost NGOs and homeowners millions of dollars.

Supporting Local Contractors and Builders

While residents may be able to hire outside area contractors for less money, local contractors are likely to be more familiar with local building codes (particularly important for repairing and rebuilding in flood zones) and better able to navigate local building departments. Where the price difference was not significant, home owners often opted to "pay a little more" for work performed by someone local. It was also easier to check references and to contact contractors should additional work be required.

Construction professionals can and should help with site supervision for volunteer repair and rebuild.

- CT Rises was able to use local contractors to oversee and help with volunteer projects much to the advantage of volunteers, the homeowner and the funding agency
- These contractors enhanced the recovery mission by volunteering their time and professional expertise
- Discounted materials and construction donations were obtained through affiliation with local contractors. Independent contractors also provided pro-bono services on behalf of residents, including: Providing residents with a scope of work for no fee
- Advising on permitting and zoning procedures
- Referring residents to charitable resources
- Providing cost estimates on behalf of residents needing to apply for grants (HMGP grants required estimates of work prior to acceptance of grant requests. These estimates could cost up to \$5,000)

Municipal personnel should provide general guidance to residents on choosing and working with a contractor. This information can be made available in land use departments, posted or on websites, social media sites and at public gathering places such as cafes and libraries.

- Any claims with contractors should be reported to the CT Department of Consumer Protection
- In addition to 2-1-1 services, each town should have a local post-disaster hotline available to answer resident questions and handle complaints related to disaster repair
- All residents need to be educated on contractor fraud or unethical practices including being overcharged for work
- Most residents have never undertaken such a large and expensive repair and therefore may not be familiar with overseeing the work of a contractor
- MARCs should have building officials or construction professionals available to answer questions. Municipalities should consider conducting informational meetings with residents to outline how they should approach rebuilding and repair.
- Outreach methods such as the use of social media and the distribution of pamphlets should also be considered
- Copies of **Contractor Fraud Checklist** (see Appendix 3) should be made available in Planning and Zoning, Building, Town and City Clerk offices, social services departments and senior centers. LTRG should also provide this checklist to the residents they serve. Be sure to have them check for lead, mold, and asbestos when considering abatement.

See Appendix 3, Contractor Fraud Checklist

Municipal Volunteer Recruitment and Management

Municipalities such as Bridgeport that had a robust Community Emergency Response Team (CERT), leveraged their teams to perform basic post-disaster functions such as muck-outs, stair and deck repairs, debris removal, and site clean-up.

Seasoned volunteer groups can help communities manage 'spontaneous' volunteerism by providing mentoring and training that will allow residents within the community to assist in their own recovery. Lessons learned by these local volunteers can form the basis of a Community Organization Active in Disaster (COAD), or add capacity to existing CERT Teams that will provide greater resiliency to the community.

Municipalities may also look to COADs for assistance. These local groups take on the role of Long-Term Recovery Committees and undertake preparedness as well as recovery operations.

According to a 2013 FEMA report, an estimated 173,544 volunteers had invested more than 1 million volunteer hours in Sandy recovery efforts. The value of their contributions was estimated to be over \$30 million.

Local groups, such as CERT, communicated with local recovery leaders about emerging needs and helped identify residents in critical need.

Bridgeport found that having local groups active in repair and other volunteer activities served dual purposes: it gave people hope and optimism and it helped connect residents and communities with disaster resources.

The State's Disaster Recovery Framework encourages recovery coordinators to include planning for and deployment of local and state-wide volunteers.

- In 2014, CT Rises coordinated with volunteer organizations such as Team Rubicon, Mormon Helping Hands, as well as UMCOR/NYAC, World Renew, and HomeFront
- Activities undertaken were: debris removal; roof repair and replacement; basic interior and exterior repair; site clean-up; moving of household items, door to door canvassing, and spiritual care

Local Recovery Coordinators were encouraged to use volunteers in community recovery. The use of multiple groups can have a huge positive impact on recovery. Residents should connect with local

United Way, and municipal office of community/social services to determine the best way to proceed and connect.

Pre-Event Volunteer Identification and Capacity Building

Expanding the number of CERTs and providing continual training in recovery skills, including carpentry and muck-out, will help meet basic residential recovery needs. Identifying other volunteer recovery partners through faith-based or civic organizations—and combining their efforts with CERT Teams is a good way to expand capabilities. Identifying a volunteer recovery coordinator pre-disaster is recommended. Local CERT teams or volunteers can also help to undertake door-to-door canvassing that will help local Recovery Coordinators better understand the scope of damage and needs, and will help to communicate to residents how and where to find services.

For additional information on the State's Citizen Corps Program see the "Citizen Corps Program Manual" on the DESPP/DEMHS website. (<u>https://bit.ly/2JrjUIM</u>)

With LTRG and CT Rises involvement:

- Permits were obtained on behalf of the homeowner and inspections scheduled (some of our local building officials were open to working Saturdays to accommodate volunteer work)
- On-site licensed contractors were used who both scoped the project prior to volunteer repair or rebuild and remained on site to make sure work was properly completed
- If work could not be completed, case managers had the ability to pay contractors to make sure work was completed

Faith-based and Non-Governmental Organizations

The prevalence of faith-based and non-governmental organizations (NGOs) in communities, and their ability to provide needed assistance following emergency operations, is a critical recovery resource. Many of these organizations are more responsive to the diversity of needs in the local community. Throughout the recovery process, nonprofit organizations and volunteers play key roles in mitigating effects of the initial disaster and preventing subsequent crises.

Polls show that during times of crisis, the majority of Americans – nearly 60% – say they turn first to a religious leader for comfort and guidance.

In the model by GEMA (Georgia Emergency Management Agency) described above, faith-based organizations partnered with emergency management to prepare and respond to disaster (see https://bit.ly/2WRPnFC). These types of partnerships can make a positive difference in recovery assistance provided through non-governmental organizations include clothing, goods, money, temporary shelter, mental health and spiritual services, as well as volunteer repair and rebuild, child care and much more.

Considerations and Recommendations:

• When developing or updating emergency preparedness plans, municipalities should be aware of the availability and capabilities of faith-based organizations

- Communities should engage with faith-based and NGOs in disaster and recovery planning and exercises
- Recovery services needed after a disaster sometimes extend far beyond the traditional boundaries of emergency relief (see below)
- Coordination among resource providers, emergency personnel and faith-based organizations should be enhanced
- Soliciting and managing cash, material donations and volunteer services are key to effective disaster response
- The ability of faith-based organizations to respond will depend on the magnitude of the disaster and the extent of damage they sustain to their own operations
- As discussed in this guide, development and training of Community Organizations Active in Disasters (COADs) can enhance preparedness activities
- The development and training provided by Community Emergency Response Teams (CERT), provide great benefits through basic disaster response skills, such as fire safety, light search and rescue, team organization, and disaster medical operations.

How Faith-Based and NGOs Prepare for Disaster Response and Recovery Activities

- Take stock of the organization's capabilities
- Expand resources and abilities to meet community vulnerabilities and anticipated disaster needs
- Partner with other organizations
- Engage in training (Long-Term Recovery, CERT, Rebuild and Repair, Muck-out, Spiritual Care)
- Develop a preparedness and recovery plan
- Letting municipal Emergency Management Directors (EMD) and Social Services agencies know how they can help with recovery efforts
- Staying in contact with members before, during and after a disaster: their information helps to keep EMDs informed and helps to form response
- Partnering with Long-Term Recovery groups and other aid providers, during recovery, if a LTRG has been formed prior to disaster. This will aid in gauging and addressing immediate needs of residents and planning for the challenges of recovery.

Faith-based organizations can be key to providing and receiving important information.

Best Practices: Those preparing emergency preparedness plans need to better understand the availability and capabilities of faith-based organizations. Identifying disaster survivors, their needs and the resources to address those needs is critical to a response effort. Incorporating an inventory of local faith-based organizations and their contact information into disaster plans is recommended. Ideally, the nature of their facilities, their capabilities, and prior experience would be included in the plan.

Faith-Based Organizations and Disaster Planning

Thurston County, Washington, has actively involved faith-based organizations in emergency planning since 2006. In addition to quarterly meetings to discuss disaster planning, Thurston County Emergency Management (see https://bit.ly/2LBcteC) conducts a multifaceted training and education program in disaster ministry and support for the long-term recovery process.

"The purpose originally was getting the faith communities to realize where they could help out in a disaster or prior to a disaster. We gave them training at the personal level so they could prepare their congregation, and then talked to them about how they can help others and educate them on what responders do and what the role of emergency management is. We had a church host the initial gathering for us, and we had booths with educational information and supplies. It was a way to bring them to the table and make them more of a partner in emergency management." —Vivian Eason, County Emergency Management Coordinator.

Eason said the county preparedness training at churches, works to form relationships between faith communities, emergency management personnel and first responders. The county also provides a wide array of education opportunities, such as ham radio training and shelter training in coordination with the American Red Cross.

"We have to be ready to take care of the whole county," she said. "Faith communities are often in select areas, so we are trying to give them ideas on how they can be better prepared to help the folks in their community, or maybe just stand up to be a shelter if needed. The more hands on deck, the better." (from *Churches Play a Growing Role in Emergency Management*, Justine Brown. Emergency Management, April 28, 2015)

Donations Management

Communities can easily find themselves challenged by unsolicited donations. After a large apartment complex fire in Bridgeport, donations filled an entire ball field. Storing and distributing such largesse is sometimes overwhelming, with the result being that items cannot reach those who need them most.

Public messaging post disaster should encourage donations to NGOs or cash donations rather than donation of goods. Even with consistent messaging, donations still may arrive.

Pre-planning should include identification of available warehouse facilities—either locally or regionally. The State maintains a Memorandum of Agreement with Adventist Community Services, which specializes in warehousing of donations.

Communities can also work with regional Recovery Coordinators to locate off-site warehousing and distribution centers.

Social media has helped in matching resources to needs. Several communities have websites devoted to assisting in managing donations. Better tools are needed to track areas of need and available resources.

CT Rises worked with St. Vincent de Paul Society to provide home goods to CT residents. This program was called "House in a Box" and provided everything from beds and mattresses to plates and towels. A local business owner in Milford donated the use of an empty warehouse. Disaster case managers helped match these items with residents in need. The total value of goods distributed was estimated to be around \$85,000.

Best Practices: Social Media

Utilize social media platforms as soon as possible, post-disaster, to identify necessary items and drop off points for in-Kind donations. Planning for re-distribution can be done in cooperation with VOADs and local non-profits.

PREPARING FOR LONG-TERM DISASTER RECOVERY



7. ECONOMIC RECOVERY

Business recovery is important to a community. Businesses can also play a role in recovery operations by providing leadership and management skills, providing material goods and services to impacted residents and communities.

Even if businesses escape the brunt of storm damage, businesses are still vulnerable to economic downturns due to lack of consumer confidence.

Local economic development departments, commissions and local business organizations should participate in preplanning and recovery operations. During recovery, most towns rely on economic development offices to also manage grants for residential rebuilding.

Role of Local Economic Development Agencies

Economic development offices will be tasked with providing guidance to residents seeking state and federal grants such as CDBG-DR and HMGP and other recovery resources such as the Small Business Administration's Disaster Loan Program (SBA).

- Most economic development departments were found to be understaffed; personnel were required to take on the added role of grants administrator while continuing to do their regular duties. In towns like Milford, residents looked to the Economic Development Director as their resource for direction and assistance.
- Management of HMGP applications and mitigation activities (also including acquisition applications) are extremely time-consuming for municipalities.

While recognizing that the impact on local economies was not profound, post-Sandy, there is still a possibility a future disaster may cause more wide-spread business downturns and failures.

- Small businesses likely to fail prior to a disaster will have a harder time post disaster. For example, looking at the states affected by the Mississippi River flooding, 262,555 businesses— 95% considered small—had a worse than average financial outlook, making it even more difficult if they were impacted by the disaster.
- As noted earlier, (Business Preparedness and Recovery), according to a study in 2007 of 2,500 businesses, 71% of small businesses did not have a disaster plan in place; 64% said they did not need one.
- It falls to Economic Development departments to work with the local chambers, economic development commissions, and organizations, to help ensure that businesses are both prepared for a disaster and the municipality is able to assist the business community to survive, post-disaster.

In pre- and post-disaster planning, Economic Development leaders and municipal planners need to address post-disaster rebuilding in their plans.

Guidelines Toward Developing a Pre-disaster Plan

Several economic development planning guides were reviewed (Fairfax, VA; San Francisco Bay Area Recovery; and Restore Your Economy, compiled by the State of Florida), and many use the following steps:

- Identify a lead economic development agency
- Hold kick-off meetings with all economic recovery stakeholders
- Think strategically about how a disaster could affect economic development
- Propose action strategies and steps
- Compile contact information
- Develop a list of funding sources
- Identify zoning regulations that may need to be altered post-disaster to better enable critical businesses to operate
- Provide ongoing education opportunities for businesses to adopt pre-disaster practices
- Follow up with a plan

Post-Disaster Business Revitalization

In a recent survey of Sandy-impacted businesses within the Rockaway Peninsula in the Borough of Queens, 300 businesses were contacted to discuss their recovery needs. The most frequently stated issue for all surveyed businesses was the need for financial assistance to repair and rebuild their

livelihoods. Of those surveyed, Hurricane Sandy had forced 90% of all businesses to close immediately, and almost 60% of those had remained closed for at least four months after the storm.

This reluctance was driven by either existing indebtedness or significant doubts about their ability to recapture a lost customer base. This issue presents a significant challenge for many business assistance programs, especially federal loan programs. Planners, EMDs, businesses, business associations, and economic development commissions should become familiar with the disaster assistance available through Small Business Administration (SBA). A large-scale economic disruption may necessitate a more strategic and focused approach.

Below are considerations on helping the business community to rebound:

- Immediately following a major disaster, a recovery center should include resources to meet the pressing needs of local businesses, particularly when a large number have been affected.
- Centers should be set up to provide an integration of local, state, and federal resources available to businesses—often small and medium-sized firms—after an incident to help them recover.
- The centers provide an important role in assisting impacted businesses with critical recovery information and resources such as financial and business counseling services and information on utility restoration
- Often guided by trained business counselors who have the information or dedicated commitments from a broad suite of assistance resources
- Recovery centers can do much to help small and medium-sized businesses secure financing and technical assistance in short-term and gap-financing. Traditional loans are considered risky for small businesses in the immediate aftermath of a disaster. In the short term, small businesses need access to financing with low interest and flexible terms.
- Gap financing provides businesses with working capital until they can secure funds from other sources, such as insurance claims and other long-term financing sources
- A Business Emergency Operations Center or Network Background (BEOC) facilitates communication with businesses and industries, as well as owners and operators of critical infrastructures and key resources, to enhance emergency management efforts
- BEOCs support that relationship and coordinating private sector involvement and support during a time of crisis
- BEOCs work with businesses to improve their disaster preparedness; improve communication with business and industry before, during and after disaster events; rapidly develop sound economic-impact estimates to support decision making and requests for business assistance
- An effective BEOC Network could work with businesses to improve their disaster preparedness; improve communication with and between business and industry before, during and after disaster events; provide a venue for training and building of relationships between and

PREPARING FOR LONG-TERM DISASTER RECOVERY

among businesses and support organizations to enhance business continuity; coordinate response efforts to assist businesses in their efforts to return to normal operations as quickly as possible; and help coordinate overall emergency response and resilience efforts.

- A "buy local" campaign is encouraged, post-disaster, to help support local business recovery
- During Sandy recovery, many case managers tried to hire and source materials through local businesses

Best Practices: small business administration (SBA) Low interest loans may be available from SBA for businesses. Be sure to communicate this pre- and post-disaster to your local Chamber of Commerce, Economic Development Commission, and other stakeholders.



Photo: Fox News

8. MUNICIPAL POST-DISASTER MITIGATION: PLANNING AND ACTIVITIES

HMGP funding is available state-wide after a Major Declaration authorizing Public Assistance. In addition, FEMA has two annual mitigation grant programs: Flood Mitigation Assistance and Pre-Disaster Mitigation Grant Program. More information on these programs can be found in the State Recovery Framework and on FEMA.gov.

For residents looking to mitigate homes, there is currently little funding available to help underwrite or defray costs. FEMA HMA (Hazard Mitigation Assistance) did provide some non-Sandy related mitigation funding to cities, including Milford CT. Yet post-disaster mitigation is the most expensive and, in terms of whole-community resiliency, is less effective than pre-event mitigation.

Many municipalities impacted by Sandy utilized CDBG-DR funding to better secure municipal facilities and bolster infrastructure, which will help harden these areas. But these municipalities and others are still vulnerable to future disasters.

There are activities that can be undertaken that may help lessen the impacts of future storms.

Altering zoning regulations to limit building density in high-risk areas is effective, and can also involve efforts to lower density in risk areas including zoning against multi-family homes.

PREPARING FOR LONG-TERM DISASTER RECOVERY

Municipally-owned properties in high-risk areas should be restricted to open space whenever possible. The number of foreclosures increased during the aftermath of Sandy due to unpaid taxes on properties in high-risk areas. Rather than selling these properties, municipalities should consider reverting the property to open space, or as in one case, allowing residents to use the property for off-street parking.

Ensure homes and businesses are being built to comply with updated national, state, and local building codes, and zoning ordinances. Businesses should conduct preparedness workshops through Economic Development Commissions, Chambers of Commerce and Rotary Clubs or other local business organizations.

When public forums are held for residents to discuss the importance of taking preventive steps to lower risks, highlight precautions such as:

- The value of elevations prior to disaster
- The importance of elevating mechanicals out of harm from flooding
- Applying for HUD grants through municipalities and other outside funding sources to assist in such pre-disaster activities for lower-income families in high-risk areas
- COADs or CERT teams providing assistance for some activities in some cases
- Simple and inexpensive ways to mitigate loss, such as water-sealing garages and basements which may help to prevent the accumulation of mold
- Install or repair sump-pumps
- Understand the types and limits of their insurance policies. Renters, in particular, are sometimes unaware they are renting in a risk area with the potential for loss. The importance of carrying renter's or contents insurance should be encouraged as well as the need to plan for displacement.
- Advocate for more federal spending on mitigation for low- to moderate-income families in flood-prone areas as well as for hardening essential infrastructure and barriers.
- Plan for more affordable housing as a way to help residents relocate out of high risk areas; this is particularly important for vulnerable residents
- Undertake acquisition and hazard mitigation planning

Most post-Sandy activities centered on returning residents to their homes; while there were some acquisition activities, most acquisitions were initiated by homeowners for financial reasons.

Best Practices: Code Compliance

If damage exceeds 50% of assessed value, a property will most likely be rebuilt to meet all current codes (including building, fire, land use, etc.)

Municipalities must look to bolder mitigation activities to ensure repetitive loss areas are able to withstand future storms. More aggressive planning may be needed to identify areas where a gradual relocation of residents and a return of the area to its natural state must take place. While the issues are complex, municipal planners and EMDs in coastal areas need to plan for possible relocation activities in high-risk areas. Such planning can include:

- Identifying high-risk areas
- Understanding acquisition programs through both HMGP and CDBG-DR
- How to market these programs to residents in high-risk areas
- Identifying affordable housing options near, but outside, flood areas
- How to give priority to the most vulnerable families for relocation to out-of-hazard zones

Challenges facing municipalities included hesitation on promoting acquisition, understanding acquisition programs, and identifying areas where acquisition could work for the municipality, in the long-term. For many towns, the post-disaster approach was wholly reactive—missing an opportunity to be proactive in redesigning neighborhoods to meet the realities of climate change.

Best Practices: Acquisitions

An acquisition or "buyout" program can result in upgraded housing, additional open space and quality flood prevention. Keep an open mind about these programs. Consultation with DESPP/DEMHS is recommended.



CT Post: Point Beach, Milford, CT.

9. HEALTH IMPACT ASSESSMENTS (HIAS) AND ACQUISITION

In a study for Hoboken, Rutgers prepared a report, based on survey results, that tracked residents' attitudes towards repetitive local flooding as well as a desire for open space and reduced risk. This survey allowed residents and planners to assess flooding's impact on health. The study also assessed public and governmental attitudes about acquisition and other mitigation activities. Such surveys can help community stakeholders arrive at solutions that mitigate risk and increase community resiliency and overall health.

The survey helps residents to understand both the human and financial toll of repetitive flooding by asking questions about missed time at work, missed medical appointments, changes in diet and exercise as well as mental stress due to flooding. This information, combined with data on actual costs associated with minor flooding losses, help residents understand the realities of living in flood-prone areas.

Additionally, these surveys help planners gauge attitudes towards establishing greenways as well as providing understanding on what types of acquisition programs might motivate residents to move out of vulnerable areas.

Rutgers has also used HIAs to assist recovery planners and municipal leaders to better understand their own attitudes and municipal costs—both short-term and long-term—of property acquisition. In a study for post-Sandy acquisition for Mystic Island, Rutgers published report under their "Planning Healthy Communities Initiatives" that provides decision-makers with an opportunity to understand the impacts of decisions on affected communities, and to consider recommendations for how the proposed activities and changes can best support public health, health equity, and environmental justice. See (<u>https://bit.ly/2BXQ6cN</u>). In this report it was suggested, based on their surveys:

- Buyouts should be clustered in a geographic area that result in greatest potential to reduce storm-related impacts. (i.e., most vulnerable to storm impacts and fewest elevated homes)
- Social services, particularly mental health services, should be included as a complement to a buyout program and targeted to lower income, less educated populations
- Buyout programs should be funded and readily activated and offered to residents quickly after storm-related disasters occur
- Uses for the new open space that will provide physical health benefits and gathering places for community-building and public events should be considered
- Focus on key risk areas and at-risk populations in planning for acquisition

The effects of post-disaster recovery on specific vulnerable sub-populations included:

- Prioritization of buyout areas based on health and risk reduction, considering socially vulnerable populations
- Quantify the impact of open space on nuisance flooding
- Impact of buyouts on neighborhood quality-of-life factors
- Health impacts for households who accept buyouts
- Effects of resiliency strategies on local and regional economy
- Comparison of resilience strategies vs. doing nothing (opportunity cost)

10. Defining and Fostering Community & Municipal Resilience

As a part of their mitigation planning, Connecticut communities are required to assess area risks. These reviews help Emergency Management Directors develop actionable response plans and identify emergency resources and capacities. Hazard mitigation planning also involves devising strategies for building and land use that reflect the need to move towards more sustainable communities.

Risk Assessments

In developing disaster recovery plans based on risk assessments and mitigation plans, planners should assess community resiliency with similar urgency. Research into community resilience has identified different resources that define how well a community is poised to recover from disaster:

- 1. Social capital, measured by the levels of trust and engagement among community members; it is the strength of these types of relationships that comprise the sense of community that leads to greater resiliency through greater access to resources and social support.
- **2.** Economic capital, not only about overall income, savings and employment but also the degree in which economic capital is disbursed among diverse and vulnerable populations.
- **3.** Natural capital, the natural environment of the community and includes the ability of the community and individuals to withstand the effects of a disaster. This includes hazard reduction activities, including protecting vital resources and infrastructure, elevating homes or dis-allowing development in areas of high risk.
- **4. Community competence**, the capability of local and state political leaders, businesses and community organizations to manage in times of crises *and* to work collaboratively

(from How Firm Responses to Natural Disaster Strengthen Community Resilience: A Stakeholder-Based Perspective, SAGE, 2016.

See http://journals.sagepub.com/doi/abs/10.1177/1086026616629794) (https://bit.ly/2Fojko3)

Hallmarks of Resilient Communities:

- Engagement at the community level, including a sense of cohesiveness and neighborhood involvement or integration
- Partnership among organizations and businesses, including integrated pre-event planning, exercises, and agreements
- Sustained local leadership supported by partnership with state and federal government
- Effective and culturally relevant education about risks
- Rapid restoration of services and social networks Individual-level preparedness and self-sufficiency
- Targeted strategies that empower and engage vulnerable populations
- Financial resiliency of families and businesses, and efficient leveraging of resources for recovery.

With an understanding of both the strength and weaknesses of communities, recovery planners can undertake steps that will help to bolster resiliency.

Natural Capital and Hazard Reduction

Sea level rise and the effects of climate change on weather may force populations to migrate away from repetitive flood areas. Sea levels in New England are rising at an alarming rate, yet post-Sandy rebuilding remained primarily focused on rebuilding in place.

Municipalities are required to have (or be included in a multi-jurisdictional) FEMA-approved Natural Hazard Mitigation Plan to be eligible for federal disaster funding. Inclusive planning that moves to-wards greater coastal resiliency through a combination of mitigation and reduction of housing density in high risk areas is encouraged.

Acquisition of repetitive loss properties in Connecticut is often largely based on the economic realities of the homeowners and may not be reflective of long-term planning by municipal leaders. It is time to move towards inclusive risk reduction planning, in coordination with residents, while at the same time identifying and developing affordable housing options away from high-risk areas.

While individual homes recently rebuilt to FEMA standards may be able to withstand the next disaster, many are still not resilient. Municipalities that rely on tax proceeds from coastal areas could find themselves facing lean times should these areas be struck by another storm; preplanning is a way to chart a future that allows towns to remain vital long into the future.

Even in areas where homes were mitigated, risk remains due to potential hurricanes, continual beach and land erosion. Communities should look to:

- Zoning changes that encourage less density in risk areas
- Community-wide meetings to discuss post-disaster options for homeowners
- Community-wide engagement in planning resilient communities

Communities must chart their own future through a transparent and inclusive approach to hazard reduction planning.

Increasing Social Capital

Following Sandy, communities that had developed a pre-disaster social cohesiveness were better able to meet the challenges of recovery. In communities throughout the State, local organizations—particularly those in beach communities—provided advocacy not just with local leaders but at the State and Federal level. Recovery coordinators and local leaders can rely on these groups to help get information out to the community and to help recovery personnel better understand the obstacles to recovery.

Local faith-based organizations assisted their local residents by providing spiritual care and material assistance. State-wide, the United Way provided direct funding. In both Bridgeport and Milford, United Way helped guide the development and operation of the LTRGs. But more could have been done. Many local organizations may not have known how they could help. As the local chairman of

a philanthropic organization said: "I didn't know that anyone needed anything because no one asked."

The State Disaster Recovery Framework identifies roles and establishes recovery partnerships on a local, regional, state and federal level. Long-term recovery should be incorporated into state-wide emergency drills. Through exercises, municipalities will better understand how these partnerships work and will be able to anticipate gaps in available resources.

Individual resiliency should be promoted by providing information to residents, especially those in high-risk areas, on the costs associated with post-disaster reconstruction. It was found that people not only under-assessed risk ("It hasn't flooded here in over 50 years") but under-assessed costs (even with insurance) associated with a devastating loss.

Economic Capital

A central defining factor in establishing which residents would be considered vulnerable is income. The costs associated with disaster are high, much higher than most people may assume. Middle income families were just as challenged to meet these costs as lower-income residents. Housing costs in the State remain high as do transportation costs. For many residents housing costs were over one-third of their monthly income. This fact is supported by United Way's ALICE report (Asset Limited, Income Constrained, Employed), which finds that 35% of families are struggling to get by.

Housing costs take up too much of a family's income; the result being that even middle-income families are unable to recover from disasters without significant outside financial assistance.

The lack of affordable housing options across the state remains an impediment for easing housing density in many coastal areas, and remains a barrier for older or lower-income people to move out of repetitive loss areas.

Community Competence

The ability of local leadership to manage post-disaster is increased when leaders undertake disaster preplanning and capacity building. Disasters, especially weather related, are more and more frequent; yet local leaders need to learn to address the urgent and long-term needs of their residents. There are resources including a growing number of studies on recovery processes and there needs to be continual improvements and integration of best practices as well as a need for better recovery tools and education.

• CT Rises has developed software tools that allow for a more integrated approach to client recovery and resource planning. These tools allow for a more transparent tracking of needs and demographics, while allowing for better donations and volunteer management.

Federal and State guidance and coordination through the Disaster Recovery Framework and the State Long-Term Recovery Committee has helped communities better respond to disasters. The focus on preplanning and capacity building by State, Regional and Local Recovery Coordinators will do much to increase community resiliency.

Individual Resiliency and Self-Assessment

An overlooked aspect of preparedness and resiliency is making sure residents understand not only the risks and procedures for keeping themselves safe, but that they understand what they will be facing in the event of a devastating event. In Sandy, residents and municipal leaders for the most part, were unaware of the true costs of this disaster.

Operation Hope, a national organization focusing on empowering underserved communities, has prepared an online toolkit for assessing personal disaster resiliency (<u>https://bit.ly/2wxCBwx</u>). This type of framework was used at town meetings with residents. They reviewed the costs associated with displacement and rebuilding, as well as the limitations of insurance, and the added costs of mandated mitigation. Taken aback by the financial implications of a disaster such as Irene and Sandy, residents began to consider undertaking mitigation activities prior to a disaster, or to consider options for re-location away from high-risk areas.

If more funding was available to help lower income residents mitigate and secure their homes with activities such as relocating mechanicals to higher levels, it could greatly reduce overall community recovery costs.

Understanding the implications of long-term displacement (as well as the implications for real estate values and increased costs for insurance), helps people make better decisions regarding the long-term viability of living in high-risk areas and encourages pre-event mitigation activities. Residents who live in these areas need to have an understanding of the obstacles and challenges they will face should a disaster occur.

It is important that municipal recovery planners understand what individuals may face in post-disaster rebuilding, including:

- How long the family can be sustained if they are paying rent for a long period of time (in a declared disaster, residents may be able to secure rental assistance through FEMA during the first 18 months)
- Awareness of mitigation costs. Depending on the availability of funding, the majority of mitigation costs may be the responsibility of the homeowner (there is \$30K available through NFIP/ICC)
- Awareness that flood insurance policies cover Replacement Cost Value only
- Flood insurance or homeowners' insurance premiums may increase due to a flood loss
- Property and home values, particularly in repetitive loss areas, may go down
- Residents may not be able to keep up with increased insurance costs and possible increases in property taxes
- Residents need an understanding of SBA's Disaster Loan Programs in a declared disaster; these loans are available only to those with good credit and income; and are only available to repair home and bring it back to its pre-storm condition (excludes rent, and mitigation projects). SBA loans are available under a Major Disaster Declaration, authorizing Individual Assistance and for smaller disasters following an SBA disaster declaration.

- While there are programs that help with some of the costs associated with a catastrophic loss in the event of declared disaster (and some funding in non-declared), residents are facing a long road to recovery with out of pocket costs that can exceed their savings.
- Operation Hope uses an online questionnaire to help residents find their resiliency score; based on that assessment and what residents experienced post Sandy, the following guidance was developed:

Self-Assessment Guide to Resiliency

- How secure is your employment?
- Do you live in a designated flood plain, and if so, does your home meet all current codes for homes in a floodplain?
- Do you have sufficient savings that you can access in the event of long-term displacement?
- Do you have a good credit score, sufficient income and employment records should you need to secure a loan, realizing that home equity may not help if your home is badly damaged?
- Are you fully aware of what your insurance policies do and don't cover?
- Do you have enough coverage to cover the costs of severe damage?
- Insurance proceeds are usually, for major losses, provided as a reimbursement and can be used only for designated repairs, not living costs or other costs not covered by your policy.
- If you cannot return to your home, do you know where you will be able to live for 3 months or more?
- Do you have access to proper transportation if you are living away from your home?
- Will your children have access to transportation to and from school?
- Will you be able to manage your pets?
- For those with limited mobility; what are the availability of suitable accommodations?
- Do you know what the building requirements are for your area should you need to undertake major repairs or rebuilding?
- Do you require waivers for non-conforming uses, such as on-site apartments or structures?
- Are you aware of flood plain building codes including elevation heights?
- Are you up to date on mortgage and tax payments? Delinquencies may cause you to be unable to access insurance payments or to begin rebuilding
- Do you know how much money it would take to rebuild your home (and mitigate if required) and how much money may be required to live elsewhere while your home is being rebuilt? (In flood zones, NFIP only covers ACV and does not cover mitigation).
- Once a home is rebuilt; there may be additional on-going costs such as increased property taxes, and increases in insurance—is income sufficient to bear these costs?
- If you are a renter, do you have renters/contents insurance?
- As a renter, do you have the financial ability to relocate—consider the costs of moving; first and last months' rent and security deposits?
- As a renter, do you have a credit history that will allow you to secure a rental unit?

PREPARING FOR LONG-TERM DISASTER RECOVERY

Best Practices: community self-assessment

Important to take the above self-assessment test. Share it with commissions, local civic organizations and anyone involved in your town – it can give you an idea as to how prepared you and your citizens are for disaster.

Individual and Family Vulnerabilities

The stress of a disaster can cause significant challenges for anyone, but it is especially difficult for our most vulnerable citizens, the elderly, the poor (including the working poor), those with physical or mental illness, or those who have functional needs.

Not surprisingly many of these residents live in older, smaller homes which are more likely to incur substantial damage in a storm. It was also found that a number of lower income residents, particularly the elderly, did not carry insurance.

"...people who are poor, disconnected, ill-educated, old, or infirm do not have the luxury of information, counsel, time, and access to power. Consequently, many poor folks were able to readily access *immediate* food, clothing and shelter, but did not make the best judgments about long-term decisions relative to things like employment and housing." —Dennis DeMers, executive director, TVOC

Planning for Vulnerable Populations

Pre-event planning that takes into account the challenges of recovery, including vulnerable populations, should be coordinated with local, regional and state agencies and NGOs. Planning and recovery should include the following:

- Centers for Independent Living and other organizations that support people with functional needs
- Senior centers and senior advocacy groups
- Local, regional and state transportation departments
- Mental health professionals and agencies and social service organizations
- Faith-based organizations
- Children's advocates and local child care centers
- Senior housing authorities, local and state

Conducting community-wide meetings with a focus on mitigation and recovery options should be held pre-disaster. Post-disaster, Recovery Coordinators should include advocates for challenged populations in long-term recovery groups at the State and local level.

An analysis of post-disaster unmet needs resourced through charitable providers shows the following:

- 65% of those receiving assistance were over 65 years of age with housing being their most critical need
- 80% of seniors receiving assistance had incomes below AMI (area median income)
- 80% of all seniors who required assistance had one or more family members who suffered from a chronic illness or functional need
- 55% of seniors receiving some form of assistance lived alone
- More than 65% of those seeking NGO services made below \$65,000 a year
- It is estimated that nearly two-thirds of those receiving case management were uninsured or had received insurance compensation that was more than 30% less than the cost of repair or rebuild
- The majority of charitable funding organizations supported housing with average housing costs at \$1,700 and average duration more than 12 months.

Lack of affordable housing in many areas have made it difficult for seniors to relocate away from high-risk areas. Over half of residents 65 and older, had mortgages that were paid-off and a majority of those that had mortgages were paying less than \$800 a month. Many of the homes were over 75 years old and located in densely populated areas near beaches or in low-lying areas. It also was not unusual to find those who had no mortgages had opted for forego insurance coverage. Many had deep connections to their community. Those who did not drive or own a car, were either in walking distance of stores, or had nearby friends who could assist.

A majority of Sandy affected senior residents receiving disaster case management services lived alone and had to face displacement and rebuilding on their own.

- A number of seniors had reverse mortgages. This form of home loan made it possible for these residents to afford property taxes and have enough income to support themselves while living in their own home. However, when their homes were substantially damaged, they lost the monthly equity payments. Some were at risk of foreclosure due to stipulations in their reverse mortgage contracts that they must live in the home.
- It was clear that without the benefits of the reverse mortgage, these residents were not sustainable. Moreover, a number of residents faced additional costs associated with rebuilding including higher property taxes and homeowners' insurance (due to the increased value of their homes once they were rebuilt).
- In a couple of cases, these residents looked to acquisition through programs such as FEMAs Hazard Mitigation Grant Program, HMGP. However, the assessed value and final payout was not enough to provide enough money for housing that was affordable or for living expenses (see section on HMGP acquisition). Some home values had declined in 2014 due to the recession; and in Milford and other areas particularly, Storm Irene had a negative effect on area prices. HMGP assessments are based on pre-Sandy land values.

For those clients on fixed incomes, it was not feasible to relocate primarily because of a lack of affordable housing options. Other concerns such as loss of community support played a role; but as it

PREPARING FOR LONG-TERM DISASTER RECOVERY

was for many other residents making hard choices post-disaster, it came down to economics. As expensive and time-consuming as rebuilding and mitigation was, for those on fixed incomes, programs such as CDBG-DR OORR was the only economically viable solution. The best outcome for the health and well-being of the homeowner, would have been to relocate away from areas of repetitive flooding.

Services that enable individuals with access and functional needs to maintain their independence is critically important during all phases of disaster. Services needed may include durable medical equipment, personal assistance services, and communication assistance and devices. Legal requirements, to include, but not limited to the ADA, Fair Housing Act, Rehab Act, etc., for inclusion, integration and equal opportunity are not waived during disaster or emergency situations.

Other Considerations

At some point during the course of recovery, clients would experience anxiety, depression and other emotional issues making it hard for them to focus on their recovery, on their jobs and family. For the most part, Disaster Case Managers did not have training necessary to deal with these types of issues. Chronic mental health issues, complicated the work of case managers and delayed, or derailed recovery.

- Those who hoard are less likely to allow outsiders into their homes. Embarrassment and concern that their possessions will be confiscated are the primary reasons for those who hoard to avoid assistance.
- Volunteers, both local and state-wide, provided assistance, but it was very difficult to locate available mental health professionals that could work with the family. While the home was made safe, it took the efforts of local social services departments, the mayor's office and city attorney to make mental health services available. When the project was done, case managers needed assurance that there would be continuing assistance for the family.
- Low-cost or free mental health services in Connecticut, have waiting lists of 4 to 6 months. Case managers and local recovery groups had difficulty accessing these services for families in need.
- SSBG (Social Services Block Grant) provided grant funding for mental health services through Catholic Charities. While the program was helpful, it was short lived and some clients who were benefiting were left without services when the program ended. (There were no other agencies or funding to provide continuing mental health services).
- Spiritual care is an important component of recovery, 60% of those facing crisis look to religious organizations for help

Bridgeport, post-disaster, was able to utilize their faith-based community to help locate residents in need and it was through their Community Emergency Response Teams (CERT) that they were able to provide translation services. Post Sandy, door-to-door canvassers help locate residents who for a myriad of reasons had been hesitant to reach out for help. For municipalities, the greatest concern is making sure that residents and their families are safe and that message has to be made clear to all impacted residents.

Chronic Health Conditions

In Sandy, the pervasiveness of mold was noted. In Milford and in other municipalities, local health departments worked with their community and long-term recovery groups to get the word out about the dangers of mold. In Milford, efforts included ensuring that educators and school nurses were aware of mold related respiratory symptoms. Mold can threaten those who have respiratory illnesses or severe allergies.

Pets

An overlooked population is pets. For many of us, our pets are considered part of our family. For the elderly and children, especially those who are ill, pets provided needed companionship. Children with functional needs, including autism, sometimes use pets to regulate stress and calm themselves. Pets give the elderly company and something to care for, as well as providing an opportunity for exercise and socialization.

Children and Single-Parent Households

Children are often buffered from stress by resilient adults who protect them through the period of trauma and recovery. However, the longer recovery takes and the more stressful the process is, it becomes more difficult for the adults to remain a resilient buffer for the children. After weeks, months, and even years of waiting for the situation to improve, parents who were once strong begin to lose their ability to provide an emotional and functional safety net for their children. Children may be displaced from their neighborhood friends and surroundings. They may be living in crowded conditions in rental or transient housing. They also may be missing out on extra-curricular and social activities due to financial hardships caused by the disaster.

• Approximately 30% of households receiving assistance through disaster case management were single parent homes, with 10% of those homes having a senior as the sole guardian.

Following a disaster, children may remain in a home that has been damaged. In case of a disaster that has included flooding, mold may be present in the house. This can cause wheezing, shortness of breath, sore throats, flu-like aches and pains, and fatigue. It can also exacerbate asthma.

Acting out in class, withdrawal from activity, physical symptoms (headaches, vomiting, rashes), and anxiety or depression can be some of the issues children may exhibit.

Housing

Limited housing options, as discussed, remains a major issue for the state. Post-disaster, this poses barriers to relocating residents or to help residents gain greater resiliency and independence.

Whole community planning is needed in every community that is inclusive of all populations and is in compliance with legal requirements, specifically providing equal access to people with access and functional needs. It is important to note that individuals cannot be resilient without providing equal access.

Low to Moderate Income Populations

For those making funding decisions on behalf of charitable organizations, helping people get back to safe, secure and sanitary homes was complicated by residents' lack of economic stability. Tropical Storm Sandy struck Connecticut at the mid-point of the great recession. Middle-income and lower-income families in the state were struggling, as families were throughout the US.

The following is an example that is representative of residential barriers to recovery: A single mother with a teenaged daughter sought assistance to pay for storm-related damage to her home from Bridgeport's unmet needs table. She had lost her job several months ago and had no immediate job prospects.

- Funders at the table questioned the reasonableness of paying for the needed repairs, knowing that the homeowner was unable to pay the mortgage. Mortgage payments were already in arrears and the unmet needs group recognized that the home might move to foreclosure.
- The residents' inability to keep up with mortgage payments was not because of the disaster and therefore outside of Sandy recovery criteria. At first, the funders opted out of funding based on the criteria they had set for receiving assistance: all assistance needed to be for Sandy-related unmet needs.
- However, in the end, funders went forward with providing funding for repair and 2 months of mortgage assistance. The unmet needs committee also reached out to a local banker to help with a modification of the resident's mortgage.
- Funders opted to pay for non-Sandy related debt:
- The mortgage and the taxes on the home were \$950 per month. The committee felt that it was unlikely that if the resident lost her home, she and her daughter would be able to find a rental that was as affordable. For the city and for the community, helping the resident find a way to meet her housing obligations seemed a better alternative.

Decisions such as these were made frequently at unmet needs table throughout recovery. In the state, there is a lack of affordable housing coupled with poor local transportation; opportunities for low- to moderate-income families to 'downsize' in many cases simply does not exist.

United Way conducted an ALICE survey, (Asset Limited, Income Constrained, Employed). According to this study, 10% of Connecticut households live in poverty and 35% of residents struggle to get by. According to the survey, ALICE households represent a cross-section of the population that includes all races, ethnicities, ages and people from every city and town in Connecticut.

PREPARING FOR LONG-TERM DISASTER RECOVERY

	Constant States of Providence
Monthly Expenses (minimum cost options)	Family of Four (2 adults, 1 infant, 1 preschooler
Housing HUD Fair Market Rent for a 2 bedroom apartment	\$1,143
Child Care Licensed home-based care for 1 infant & 1 toddler	\$1,518
Food USDA Thrifty Food Plan	\$592
Transportation Avg. cost of maintenance, gas, insurance for 1 car	\$624
Health Care Monthly out of pocket health care spending	\$467
Miscellaneous	\$490
Taxes Federal and state income taxes	\$556
Monthly Total	\$5,391
Annual Total	\$64,689

For detailed information about sources and methodology for the Household Survival Budget, see Appendix C in the Connecticut ALICE Report (http://alice.ctunitedway.org/)

See: https://alice.ctunitedway.org/files/2016/01/HousingBudget-600x491.png (https://bit.ly/2Mew18k)

These facts demonstrate the vulnerability of many of Connecticut's residents to any disruption. According the ALICE survey, a family of four, to be sustainable, must have a yearly income of \$64,689 a year (\$5,391 a month).

• During an unmet needs meeting where a question arose regarding a client's sustainability, a funder asked how many people in the room could pay their rent or mortgage if they missed 1 or 2 paychecks. Over half the people in the room raised their hands.

Given the results of the ALICE study and what was learned from Sandy recovery, a better understanding is gained on the potential impacts a major disaster event could have on residents, local communities and the state.

For many people, their home reflected most of their wealth. This "wealth" provided a safety net, a way to afford retirement when the time came, or quick money should they encounter economic difficulties. A source of money they could realize with an equity loan or quick sell. But substantially damaged homes or homes in areas where there has been extensive damage have little equity (at least within the first 3 years post-disaster, and longer in some areas such as the Cosey Beach area of East Haven).

- A resident, whose home was substantially damaged, was also the sole supporter for a severely disabled child. Insurance payments for the damage barely covered repair costs (the resident received \$100,000), and did not cover most of the costs associated with elevation. (The State's CDBG-DR program estimated repair and mitigations to be \$425,000).
- The homeowner, recognizing that even if she could afford to rebuild and mitigate, access to the home for her disabled son would be too difficult (due to stairs), opted to put the home

on the market. The best offer for the home was \$30,000. This offer, plus the proceeds from the insurance settlement, would not cover the amount due on her mortgage, nor allow her to provide alternative housing for herself and her son.

• This resident, whose income was \$70,000, had, prior to the storm been self-sufficient. Poststorm, she was looking at foreclosure in a community with few affordable housing options.

The ALICE study serves to highlight that AMI and poverty numbers are poor guides to assessing who should receive charitable assistance. Many residents were above AMI (40%), but were demonstrably unable to manage the out-of-pocket costs of displacement or repair. Due to focus on AMI, some of these residents may have been underserved.

- Sandy recovery assistance through American Red Cross-funded unmet needs groups was capped at \$12,000.
- Exceptions were made only in cases of income at or below 80% of AMI, if the family had a family member with a functional need.
- Consideration was also given to single parent families. This type of income-centric criteria for eligibility is not unique.
- Deeper analysis of needs and vulnerabilities in establishing eligibility for assistance is encouraged.

Disaster Loan programs such as SBA may be available to homeowners who need assistance with the reconstruction or mitigation of their home. Many middle-to-low to income households did not have the income or credit-worthiness needed to secure these low-interest loans. The same was true for other loan programs, such as Shore Up! Connecticut.

Many residents had their wealth tied up in their homes. Once the homes lost their equity, homeowners that were sustainable and able to plan for the future, were left facing something they never thought they would have to face: foreclosure and in some cases, homelessness.

Challenges

- Lack of clear information and confusing paperwork for residents—particularly among vulnerable populations
- Lack of access to mental and spiritual care—especially care for young children
- Unsafe living conditions—particularly in homes that had developed mold
- Language and cultural barriers
- Reaching those that are marginalized
- Inability of residents to remain in a community "they know"

11. BUSINESS PREPAREDNESS & COMMUNITY RECOVERY

The economic vitality of a community is a central component of recovery. Economic capital (and its disbursement throughout the community, Sage, 2018) is a measure of a community's resiliency. A municipality depends on its businesses for tax revenue and for providing economic growth and opportunities.

For the most part; central business districts were spared from the type of devastation that affected areas of New York and New Jersey. However, given the potential for disruption of business operations and the possible effects that a major disaster would have on community and state economic vitality, business and economic development agency involvement in pre-disaster planning is encouraged.

According to a study conducted in 2007 of 2,500 businesses, 71% of small businesses did not have a disaster plan in place; 64% felt they did not need one.

For recovery to move forward, pre-planning focused on business preparedness and recovery is vital. The cost to conduct pre-planning is small compared with potential dollars lost following a disaster. The U.S. Chamber of Commerce and its Business Civic Leadership Center has provided guidance to local chambers of commerce and businesses on the importance of preparedness and the roles that businesses can play in disaster recovery. "In many cases, protecting their business operations in order to get back up and running quickly after a disaster is the best thing to do for its community," write Stephen Jordan and Gerald McSwiggan (US Chamber of Commerce Business Civic Leadership Center, Corporate expertise in Disaster). (See Appendix 3, Toolbox: Business Preparedness Guide)

Former FEMA director, Craig Fugate lauded the "incredible restorative function of businesses." One benefit of supporting local business operations is the assistance they can provide with delivering water or other needed resources. Municipal leaders, Emergency Management Directors and economic development organizations on a Federal, State and local level, should incorporate businesses into their emergency preparedness, response and recovery plans. A model such as the BEOC can help community's recover and ensure a revitalized business community.

Disasters and Business

Studies, including from FEMA and the US Small Business Administration find that **40% of businesses do not reopen after a disaster and another 25% fail. Upwards of 90% of businesses fail within two years after being struck by a disaster** Bruce Moeller, city manager of Sunrise, Florida, says open communication with the business community is essential. "The city manager needs to have a frank discussion with the business community regarding the importance of business continuity plans in the event of a disaster," Moeller says. "This is particularly true with small businesses to help them understand how to prepare to recover quickly after a disaster."

Examples of Businesses Active in Disaster Response and Recovery

Major businesses such as Walmart and Waffle House have grown their roles in response and recovery. In the aftermath of Hurricane Katrina, Louisiana developed the Louisiana Governor's Office and Homeland Security and Emergency Preparedness (GOHSEP) and later the development of the Business Emergency Operations Center (BEOC) which was named a best practice by the Department of Homeland Security. The directive was to support the resiliency of businesses and use their capabilities in disaster response whenever possible (US Chamber of Commerce Foundation, Public-Private Collaboration: Six Years after Hurricane Katrina, June 20, 2012).

"This integration...enables government to leverage the capabilities of the private sector...and contributes to the community's overall ability to manage through a disaster." This model was used during Hurricane Gustav (2008). Using the BEOC concept local restaurants were able to support mass feeding operations of impacted people. This program, according to the U. S. Chamber of Commerce Foundation report, saved taxpayers approximately \$1.5 million. (US Chamber of Commerce Foundation, Public-Private Collaboration: Six Years After Hurricane Katrina, June 20, 2012).

Businesses can provide services and materials to the community (food, generators, building supplies, insurance, office supplies, clothing etc.), and retail outlets can provide a space where people can meet, exchange information and reconnect (US Chamber Foundation). Businesses are part of the community and their ability to "bounce back" helps to bring normalcy back to the community.

Building Resilient Communities – Examples

The Neighborhood Empowerment Network (NEN) was formed by several Northern California communities to help foster stronger, more resilient communities and neighborhoods. Its pilot initiative is the Empowered Communities Program. This program is focused on building neighborhood engagement that will pave the way for positive recovery outcomes following a disaster or emergency.

> Understanding that long-term recovery is a community effort, building a stronger, more resilient community <u>prior</u> to a disaster is a community responsibility.

NEN uses FEMA's Whole Community Approach which "supports communities as they work to achieve a pre-event condition that will allow them to perform at the highest level in times of stress."

Declaring that everyone has the right to live in a safe, clean, healthy and inclusive neighborhood, NEN's mission is to "support the empowerment of residents and communities with the capacity and resources to build strong communities."

(adapted from http://www.empowersf.org/2016/12/01/nen-resilience-summit/) (https://bit.ly/2ML3BiC)

To move towards greater resiliency, communities following the NEN model built partnerships with disparate members of their communities as well as city departments, civic leaders, disaster recovery organizations such as Team Rubicon and corporate entities such as Microsoft

"We urge donors to focus not just on immediate relief, but to consider the full arc of disasters from planning, preparation, and mitigation to the long and arduous task of rebuilding. Most disaster funding is still driven by the emotions experienced immediately following a disaster, and most funding is still awarded within two months of an event." —Robert Ottenhoff, president and CEO, Center for Disaster Philanthropy.



12. THE ROLE OF THE STATE IN DISASTER CASE MANAGEMENT PROGRAMS

Section 426 of the Stafford Act authorizes FEMA to "provide case management services, including financial assistance, to State or local government agencies or qualified private organizations to provide such services to victims of major disasters to identify and address unmet needs." The DCMP program is administered by DESPP/DEMHS, and allows for a potential two-stage implementation process following an Individual Assistance (IA) declaration:

- 1. Immediate Federal DCM: a rapid deployment and implementation of services to support state, local, and non-profit capacity for disaster case management, and to augment and build capacity where none exists
- 2. DCM State Grant: a long-term program focused on matching resources with the survivor's Disaster Recovery Plan and continued capacity building within the State.

NGOs, particularly those providing Disaster Case Management services funded through FEMA, sometimes need money to begin operations. The Nongovernmental Sector in Disaster Resilience: Conference Recommendations for a Policy Agenda highlights this need: "NGOs need up-front funding available to quickly provide services. Current mechanisms that provide funding to NGOs that must pass through state agencies create delays in processing and distribution of that funding. In addition, state agencies often take administrative costs out of this funding, requiring NGOs to cover their own administrative costs." (See Acosta, Chandra, and Feeney, 2010) (https://bit.ly/2LekzV5) To ensure quick delivery of needed funds, there needs to be in place a prequalification process before a disaster occurs.

In recommendations based on Katrina recovery, Rand Health found that such a process of determination would populate a "qualified list" of NGOs, especially those in case management. This allows organizations to be ready for a disaster and would also inform a set of contingency plans for other NGOs to engage, if the primary group is overwhelmed due to disaster. ("The Role of NGOs in Long-Term Human Recovery After Disaster," Acosta and Chandra, 2009)

DCM and Client Unmet Needs

The goal of the Disaster Case Management Program is the delivery of fair and equitable post-disaster case management services. These services require qualified and motivated DCMs, the willingness and ability of the agency or agencies to partner with other NGO providers, and coordination with federal, state, and local LTRGs to leverage and expand resources. Additionally, providers of disaster case management must provide transparent funding criteria and be accountable to their partners and the community they serve. It is also incumbent that providers offer continuity of services for the term of their program.

In practice, it was not always clear how funding decisions – to provide assistance or deny assistance—were determined within certain agencies. Clearer and more consistent funding would have enabled agencies to work together more collaboratively, since it would have led to greater trust.

Establishing Criteria for Assistance

Our experience from Sandy shows that there is a need to look past AMI as a pre-requisite for assistance. AMI is just one tool that can be used in assessing a residents' qualifications for assistance, but it shouldn't be a barrier to disaster aid. (For more information on AMI determinations, see CT Demographics and the United Way's ALICE study at chapter 10 in this guide). Similarly, most agencies establish caps on assistance. Our experience in Sandy is that most DCM agencies increased funding caps on a case-by- case basis when the need was urgent and all other funding options were closed, especially in the case of particular resident vulnerabilities such as chronic illness or age.

Best Practices: Assistance Criteria

Assess what portion of your citizens is insured. Many senior citizens, who do not have mortgages, are not (many renters are not as well.) These groups will be more likely to be in need of assistance from your long-term recovery group (LTRG). All programs stress that funding must be for a direct disaster unmet need. However, all agencies acknowledged that it was necessary to provide for needs that were not related to Sandy. A home that was flooded may receive funding for new flooring, electrical and other interior repair; but these repairs are meaningless—and a waste—if the roof is leaking due to lack of pre-storm maintenance. Deferred maintenance of homes, especially among lower income and vulnerable populations, was prevalent. In order to provide safe, secure and sanitary housing, NGOs provided the needed resources.

Pre-existing, non-disaster related circumstances such as economic, health, legal and family issues, often made it difficult to begin recovery. NGOs funded, where necessary, financial planning, mental health and legal services—needs that were not directly associated with the disaster. However, our experience indicates that, overall, these types of expenditures allowed for more cost-effective recovery and helped build a foundation for sustainability. Pre-planning and capacity building should include identifying and bolstering the availability of such services and post-disaster these services should be integrated into recovery operations.

Client Recovery Planning

Agencies will be called on to provide assistance for emergency needs such as locating and funding temporary housing as well as providing food, clothing and other basic needs during and shortly after the response phase of a disaster. But when emergency-management turns to longer-term recovery functions, case managers need to work with clients to prepare a recovery plan. Too often a resident's desire to "get started" and the disinclination of their case manager to be seen as unhelpful are in conflict with the best interest of the client and with good management of resources.

Lack of a recovery plan—or failure to consider all recovery needs—led to agencies and funders to begin funding cases without fully appreciating what the total costs would be.

Recovery planning requires both the resident and case manager to stop, take a breath, and put together a plan that encompasses all the steps and resources needed to re-attain sustainability or to reach a new normal.

Planning for repair or rebuilding may mean using consulting contractors to undertake a full scope of work prior to undertaking even the most basic repairs. Planning for recovery may also involve taking a close look at the clients' financial resources as well as examining pre-existing conditions such as age, functional needs or chronic health problems that may impact the clients' ability to reach their goal of sustainability.

In many cases, to achieve the goals of a client's recovery plan, the disaster case manager will need to leverage assistance from other funding and resource providers. Reviewing such plans with identified partners *prior* to initial client recovery funding ensures that everyone is on board and recovery can move forward without interruption.

An important aspect of assessing a client's path to recovery is establishing if and how assistance will lead to sustainability.

• There were cases in the aftermath of Sandy where a client had no means of sustaining postdisaster (mostly due to pre-disaster health or financial issues), making it difficult to justify financial assistance.

With coordination among local social service and health departments (as well as Department of Housing and other State agencies), as well as nurturing a network of professional service providers, a path towards sustainability might be found—this approach, however, may not result in returning residents to their pre-disaster condition. These professional connections need to be part of pre-planning for recovery and need to be strengthened during the recovery phase.

Coordination with Partner Agencies, NGOs, LTRG, State and Federal Organizations

Working with available partners and identifying new partners forms the basis of FEMA's Whole Recovery Framework. DCM agencies must engage collaboratively with all stakeholders and recovery partners, such as community leaders, other non-governmental organizations (NGOs) providing assistance, social services, mental health professionals, Long-Term Recovery Groups (LTRG), volunteers, businesses, as well as State and Federal agencies.

Our experience from Sandy is that DCMs were not always working collaboratively with our five longterm recovery groups. The demands of recovery require all agencies to practice the 4 C's: coordination, collaboration, cooperation and communication.

Various agencies working in Sandy recovery had, at times, fluctuating funding criteria. This caused frustration and confusion among partners and clients. Some changes to criteria were brought about by changes in recovery grant programs or were instituted by an agency due to dwindling available funds. Whatever the reasons behind changes in the administration of resources, there needs to be continuity among all agencies, as much as possible.

All resource partners should develop a consensus view about such basic criteria as how to establish direct disaster unmet needs and how to gauge sustainability.

Since DCMs are sometimes called on to make decisions about sourcing materials and services, it is important to purchase goods and services, whenever possible, locally. While there may be some savings in making purchases outside of an impacted area—(it isn't possible to buy locally, sometimes), supporting local economies post-disaster is part of achieving whole-community recovery. Local providers of services and goods are oftentimes valuable partners in recovery—local contractors and suppliers were indispensable during Sandy recovery—and these connections will be available if and when another disaster strikes. It's important to note "that 68% of every dollar spent at locally-owned businesses stays in the community." (*American Independent Business Alliance*)

Information Gathering and Sharing (Software Tools)

The Coordinated Access Network (CAN) is not robust enough to help Disaster Case Managers coordinate resource distribution among a variety of partners. Nor is there the transparency needed to ensure that funding decisions and the use of non-monetary resources are meeting the needs of residents and their communities. DCMs need tools that allow them to formulate recovery plans and to communicate with an array of partners—again, with the necessary safeguards to protect client confidentiality. Part of the development of a DCMP is to have recovery tools that allow for efficient distribution of resources, while providing disaster recovery stakeholders with the information needed to track the progress and quality of recovery operations.

AFTER SANDY, IT WAS NOT POSSIBLE TO VIEW NEEDS WITHIN AN AGENCY OR ACROSS AGENCIES. SIMILARLY, IT WAS NOT ABLE TO REPORT TO THE STATE PARTNERS' EXACT DATA ON EMERGING NEEDS OR DEMOGRAPHICS. TO ENHANCE RECOVERY OPERATIONS, ALL NGOS—AND PARTICULARLY DCMS—NEED THE PROPER REPORTING TOOLS.

13. DISASTER AND MITIGATION PROGRAMS INDIVIDUAL ASSISTANCE

Depending on the disaster, major disaster declarations can authorize Public Assistance (PA) and/or Individual Assistance (IA) in declared counties.

FEMA Individual Assistance

FEMA's Individuals and Households Program or Individual Assistance (IA) is comprised of two categories of assistance:

- Housing Assistance (HA) funds for home repair, rental assistance
- Other Needs Assistance (ONA) essential needs, personal property

The FEMA registration period for is open for 60 days. Public messaging should stress the importance of contracting insurance carriers and registering with FEMA. Failure to register with FEMA may prevent a resident from receiving other–non-FEMA assistance. For instance, The Salvation Army does not accept clients that have not registered with FEMA.

The funds an eligible household will receive under IA are based on uninsured damages verified by a FEMA-contracted inspector.

For most ONA items, households must first complete a Small Business Administration (SBA) Disaster Loan Application. An SBA Loan application is sent to households after completing their FEMA registration. ONA items that are not SBA-dependent are disaster related funeral, dental, and medical expenses.

Best Practices: SBA Individual Loans

SBA loans for homeowners are income and credit based. Not all residents will qualify but all should apply

Other IA Programs that a State can request from FEMA as part of a declaration and/or following a declaration include:

- Crisis Counseling
- Disaster Unemployment
- Disaster Legal Services
- Disaster Case Management

For more information on IA – See the State Disaster Recovery Framework

Small Business Administration Disaster Loans

The Small Business Administration (SBA) Disaster Loan Program can provide federally subsidized low interest disaster loans to homeowners, renters, eligible nonprofits and businesses in a declared disaster.

The Disaster Loan Program includes three types of disaster loan programs to qualified households and businesses:

- Home disaster loans: loans to homeowners and renters to repair or replace disaster related damages to home or personal property
- Business physical disaster loans: loans to business owners to repair or replace disaster damaged property including inventor
- Economic Injury Loans: loans to businesses to provide working capital to help businesses meet their obligations during recovery

SBA's Disaster Loan Program is released in conjunction with a Presidential Major Disaster declaration authorizing IA. In addition, for disasters that do not meet FEMA's criteria for a declaration, the State may seek an Agency-only declaration from the Small Business Administration.

FEMA Public Assistance

The Public Assistance Program provides assistance to state, local cities and towns, and federally-recognized tribal governments as well as certain private non-profit entities, to assist them with the response to and recovery from disasters. A Request for Public Assistance must be filed by the grantee within 30 days after the area is designated eligible for assistance, in the following categories:

- Category A: Debris removal
- Category B: Emergency protective measures
- Category C: Roads and bridges
- Category D: Water control facilities
- Category E: Public buildings and contents
- Category F: Public utilities
- Category G: Parks, recreational, and other facilities

In Connecticut, post-Sandy federal funding exceeded \$160 million dollars and supported more than 660 projects. These included road drainage improvements and flood mitigation projects in Milford, and the Old Field Creek Reclamation project in West Haven, to name a few.

More information on FEMA's Public Assistance Program can be found in the State Disaster Recovery Framework.

Volunteer Hours

In many cases, volunteer hours can be applied to the municipalities 25% cost-share with FEMA. Volunteer hours should be carefully tracked during response and recovery.

Best Practices: Volunteer Hours

Volunteer hours, including in-kind donations, may help offset local share of FEMA assistance. Be sure to track all hours and report to the state through your DEMHS regional coordinator.

FEMA Hazard Mitigation Grant Program (HMGP)

HMGP funding is released in conjunction with a Major Disaster Declaration authorizing Public Assistance. This mitigation program provides funding for projects that lessen the impact of future disasters.

HMGP is administered by the municipality; in most cases, the local Economic Development office provides support for HMGP projects which involve helping residents to apply, and then provide oversight to the grant through the end of construction. Not all municipalities will choose to participate in HMPG.

FEMA also offers annual Hazard Mitigation Grants: the Pre-Disaster Mitigation Program (PDM) and Flood Mitigation Program (FMA).

- PDM: is designed to assist States, Territories, Indian Tribal governments and local communities to implement a sustained pre-disaster hazard mitigation program to reduce overall risk to the population and structures from future hazard events, while also reducing reliance on federal funding in future disasters.
- FMA: The goal of the FMA Program is to reduce or eliminate claims under the National Flood Insurance (NFIP).
- Eligible applicants include States, Indian Tribal governments, and local communities.
- Projects must directly benefit structures insured under the NFIP.

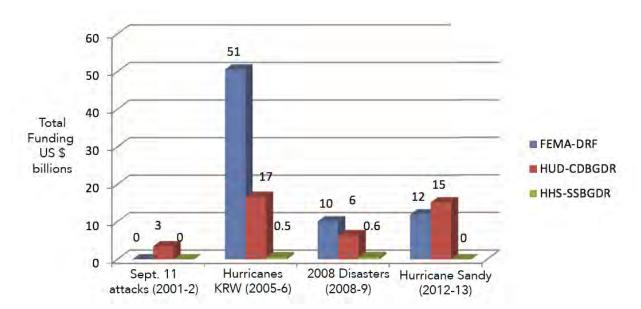
More information on these programs can be found on FEMA's website under <u>Hazard Mitigation</u> <u>Grant Program.</u> (<u>https://bit.ly/1j14PHC</u>)

CDBG-DR and Owner-Occupied Rehabilitation and Rebuilding (OORR)

One of the larger sources of supplemental recovery assistance is the Community Development Block Grant for Disaster Relief (CDBG-DR). After a major disaster, Congress may choose to release this funding mechanism to provide additional support to communities for disaster recovery.

CDBG-DR funds are targeted to those communities that have demonstrated significant unmet needs not addressed by other grant programs. These funds have three important advantages over Stafford Act funds: flexibility (owing to their nature as a block grant), the ability to address unmet needs, and targeted assistance provided to vulnerable populations.

At least half of CDBG-DR funds must be used to assist low- and moderate-income residents, unless a waiver is granted by the HUD Secretary.



Comparison of Federal Emergency Management Agency (FEMA), Community Development Block Grant (CDBG), and Social Services Block Grant (SSBG) expenditures for disaster recovery for recent disasters. *NOTES*: FEMA-DRF = FEMA Disaster Relief Funds, including Individual Assistance, Public Assistance, and Hazard Mitigation Grant Program funds; HHS-SSBGDR = HHS Social Services Block Grant Disaster Recovery Funds; HUDCDBGDR = HUD Community Development Block Grant Disaster Recovery funds; KRW = Hurricanes Katrina, Rita, and Wilma. *SOURCES*: Data from CRS, 2012b, 2014b; HUD, 2014a

These funds can be used for a variety of disaster recovery activities. Because they are more flexible and available for a broad range of uses, CDBG-DR appropriations create a number of opportunities for communities to make changes to physical and social environments that influence health.

"With community development dollars you can address housing, economic recovery as well as social services, bricks and mortar, economic development" (Smith Parker, 2014)—all factors that significantly influence health. All that is needed is vision to utilize the funds in creative ways that meet multiple needs (e.g., multipurpose buildings). However, these funds can be used only for needs that arise as a direct result of a disaster. Furthermore, given their supplemental nature, CDBG-DR funds are not available in all presidentially-declared disasters.

Connecticut, in its allocation plan for CDBG-DR, opted to provide funding primarily for residential use through Owner-Occupied Rehabilitation and Restoration (OORR), which was earmarked to repair, rebuild and mitigate homes, as well as some planning and infrastructure projects. In addition to the OORR Program, Multi-Family Assistance Programs were established, such as the Scattered Site Rehabilitation and Rebuilding Program (SSRR). CDBG-DR assistance under the SSRR program has provided financial assistance to rehabilitate non-owner-occupied homes (1-4 units). Once rehabilitated or rebuilt, property owners commit to renting year-round to low/moderate income house-holds for five years.

Best Practices: Staff Training for Disaster Victim Interactions Training on how to work with post-disaster victims should be mandatory for a Department of Housing personnel, municipal employees, consultants, engineers and contractors and any others who will be interacting with the public.

Multifamily CDBG-DR assistance programs also provided funding for necessary expenses for larger scale low or moderate-income housing. Typically, this included public housing, HUD-assisted housing, McKinney-Vento funded shelters and housing for the homeless, which were damaged by Superstorm Sandy. Depending upon particular program requirements, the housing may have been located either within or outside the 100 or 500-year floodplain in any eligible community located in the four designated counties with emphasis on properties located in Fairfield and New Haven counties. (Source: CT CDBG-DR Multifamily Assistance Programs).

The DOH program, under HUD guidelines, prioritized low- and moderate-income families with at least 51% of monies needed to be expended on those between 80% and 120% of AMI. As an example of AMI, a family of four in Milford would be at 80% of AMI if they earned \$64,000 annually and at 120% if they earned \$109,000.

Given the urgency and necessity of providing safe, secure, sanitary and affordable temporary housing, DOH must play a greater role in assisting residents who have been—or will be due to mitigation—displaced. This is especially true for those of lower income who cannot afford rent (average \$1700) for the duration of repair. FEMA does not provide rental assist unless there is work being done on a home and FEMAs rental program lasts only 18 months (subject to max grant).

There are areas where DOH has expertise that can be used during post-disaster recovery:

- Helping individuals and families locate affordable housing
- Helping residents find new homes away from repetitive loss areas (including promoting acquisitions)
- Assisting with finding temporary or permanent housing for those with functional or access needs.

The DOH Housing Group is an integral part of disaster response and recovery, and it needs to play an active role in disaster recovery. DOH should provide a rental component in its administration of CDBG-DR dollars to cover rental costs. DOH should work to:

- Develop a public and private housing initiative
- Match appropriate housing based on clients' needs and income
- Make funding available for moving expenses (for tenants, not homeowners), security deposits and other needs (furnishings, etc.)

These existing programs could be leveraged to assist lower income and vulnerable families during times of disaster:

- Security deposit guarantee program
- Renters' rebate for elderly or disabled renters
- Transitional Living Program

Acquisition Programs

A decision to part with one's home and community is not an easy one. As FEMA describes in literature to prospective participants, the advantages include the elimination of future risk, fair compensation for the property's pre-storm value, and the opportunity for a new start. The disadvantages include the loss of roots and community and the possibility that one's individual economic situation will not improve due to the cost of replacement properties in other areas.

From the taxpayer's perspective, property acquisitions could result in greater cost savings for the government than continued repair of at-risk properties. In comparison with traditional disaster relief measures, which generally encourage rebuilding in the path of future repetitive disasters, the acquisitions eliminate the cost of maintaining and repairing flood control structures and public buildings and infrastructure, as well as the cost of flood insurance payments.

Benefits of Acquisition

"For many floodplain communities, voluntary buyouts of repetitive-loss structures would generate substantially greater longterm cost savings than continuing to rebuild these properties after every flood. Specifically, past buyouts of repetitive loss structures have generated, for every \$1 invested, \$2 in reduction of future flood insurance payments alone."

FEMA Acquisition Process

FEMA does not buy properties directly. State and local communities identify potential buyout areas and submit applications on behalf of homeowners. When the state approves an application, it is submitted to FEMA, which then must determine if the proposal is environmentally sound, within the rules, and cost-effective. If the application is approved by FEMA, then FEMA contributes 75% of the funding, while the remainder of the funds are derived from sources including the state and local communities.

The community buys the properties, acquires title, and clears the land. The process can take months to initiate, but once a homeowner accepts a buyout offer, the average closing takes 45 days.

Various limitations exist on what properties may be purchased. Property sites with hazardous waste will not be purchased. In addition, property owners must be U.S. citizens or qualified aliens. While the program is voluntary for homeowners, property acquisitions may come as an unwelcome surprise for residential and commercial tenants and mobile home owners who rent homepads. These individuals are entitled to assistance, including out-of-pocket moving expenses and increases in rent, and utility costs due to the move. (Federal Emergency Management Agency, Hazard Mitigation Assistance Unified Guidance: Hazard Mitigation Grant Program, Pre-Disaster Mitigation Program, Flood Mitigation Assistance Program, Repetitive Flood Claims Program, Severe Repetitive Loss Program, (2010) pages 83-90).

FEMA's acquisition process is subject to environmental review under the National Environmental Policy Act (NEPA), but the Sandy Recovery Improvement Act of 2013 adds a new provision for "streamlined" environmental review procedures, requiring that adequate resources are devoted to environmental review and that "the shortest existing applicable process under [NEPA] is utilized. (Sandy Recovery Improvement Act of 2013, HR 152-36. FEMA's existing NEPA regulations are found at 44 C.F.R. Part 10.)

Costs Involved

Homeowners are entitled to the fair market value of their homes before the disaster, as determined by a licensed appraiser chosen by the community. The local community must pay for appraisals, title searches, lot surveys, and other closing costs. The property owner is responsible for mortgages and liens against the property, as well as moving costs and other costs associated with renting or buying a new property. (FEMA, Hazard Mitigation Assistance, Property Acquisition Buyouts.)

If the purchase offer is too low for the owner to purchase a comparable local replacement dwelling, a supplemental payment of \$22,500 to the homeowner may be available. The final purchase price must be the greatest of the following: the current market value of the property; the pre-disaster market value of the property; the original purchase price of the property; or the outstanding amount of any loan to the property owner secured by a recorded interest in the property. Other additional allowable costs include moving the structure to a new site and the removal of demolition and debris to a landfill. (Federal Emergency Management Agency, Hazard Mitigation Assistance Unified Guidance: Hazard Mitigation Grant Program, Pre-Disaster Mitigation Program, Flood Mitigation Assistance Program, Repetitive Flood Claims Program, Severe Repetitive Loss Program (2010), pages 81, 85, 89, and 96).

By law, the property acquired under the program becomes public property that cannot be redeveloped, and must remain open space in perpetuity.

CDBG-DR Acquisition

Both FEMA through HMGP and CDBG-DR have programs available for acquisition following a disaster declaration. Post-disaster programs such as acquisition of repetitive loss structures are difficult to "sell" at times of stress and ambiguity. Too many residents are still reeling and do not have a good picture of available assistance for rebuild and mitigation. Most residents are prone to want to get back to the "way things were" prior to a disaster.

Some residents who considered acquisition found that the buy-out was not sufficient to pay off an existing mortgage and still have money to relocate. Cities were very reluctant even to entertain acquisitions; part of this was a reflection of the negative response from residents, but also from a fear of losing some of their tax base and also needing to continue to maintain the open space in perpetuity.

CDBG-DR received a lump sum of money for Individual Assistance; cities believed—rightfully—that money earmarked for acquisition would diminish the amount of money available for rebuild and mitigation. All acquisition programs are voluntary; and because of this, acquired properties (in the case of Sandy—properties acquired through HMGP) were not contiguous nor necessarily in the most vulnerable areas. The decision to use HMGP funds for acquisition was purely a financial one. Those residents who could not afford to rebuild and mitigate opted for the only program available to them.

Consideration must be given to elderly and disabled residents; relocation can be difficult insofar as it separates these populations from areas to which they are accustomed. However, mitigated homes can pose problems for those with limited mobility; finding appropriate housing in the area can be difficult if not impossible.

Additional State and Federal Disaster Resources

FEMA Housing Portal

The FEMA Housing Portal is aimed at assisting people and households to find a home who have been forced to relocate due to a calamity. The portal merges rental supplies to assist individuals and households locate vacant rental housing in their area.

FEMA 90-Day Private Sector Representative Program

This is a special seat that is activated in the National Response Coordination Center (NRCC). It can be in place both when the NRCC is activated or not, and is an important tool in a disaster. This representative will work to communicate, coordinate and collaborate between public and private stakeholders to fulfill various objectives that support and contribute to the overall response and recovery during an event. When NRCC is activated, the representative can:

- Serve as the intermediary between FEMA and the private sector
- Support situational awareness of disaster impact and recovery within the private sector
- Coordinate with other Emergency Support Functions and infrastructure liaisons to support private sector recovery efforts

State Historic Preservation Office (SHPO)

On behalf of the National Park Service, the Connecticut State Historic Preservation Office (SHPO) offered grant assistance for the restoration of properties listed on, or eligible for listing on the National Register of Historic Places which were damaged by Hurricane Sandy. This grant was proposed

to provide reimbursements technical assistance and emergency repairs to homes built more than 50 years ago.

For historic properties damaged—but not in need of intrusive elevation, SHPO was able to provide needed assistance. However, while many communities believed, based on information from SHPO that elevated homes would be eligible, more than 2 years after accepting grants and confirming eligibility, the National Parks Serviced deemed elevated homes could not also be historic.

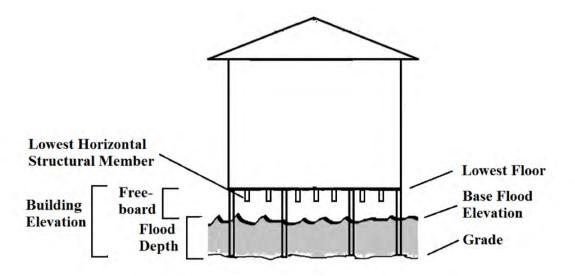
- Information about all relevant recovery resources should be available to State and Municipal Recovery planners
- State, Regional and Local recovery coordinators should also become aware of these programs—prior to disaster—so they can advocate for appropriate resources from State and Federal agencies

Shore Up Connecticut

During Sandy, Shore Up CT was a state-financed, low-interest loan program which provided loans to property owners in coastal municipalities located in Flood Zones VE or AE to finance or refinance property elevations and repair. Additional retrofitting for flood protection and windproofing activities could also be financed.

Shore Up CT also adopted the State's elevation requirement of 500' year +1 (in contrast to FEMA's and local building codes which require elevation of 100' year +1). This was the only loan program that addressed the needs of multi-family homes and income properties. Criteria for eligibility were:

- Primary and secondary single-family homes, or 1-4 unit owner-occupied rentals
- Businesses with fewer than 100 employees and in good standing with all state agencies
- Open to most coastline municipalities
- Must be up to date with all local, state, and federal taxes
- Up to \$300,000.00 could be borrowed for 15 years at a 2.75% rate.
- Property, hazard and flood insurance must be maintained for the life of the loan



Floodplain Building Elevation Standard Requirements (CIRCA/UCONN)

Internal Revenue Service

The Internal Revenue Service has tax relief programs available to assist those affected by disaster. The IRS may allow, with a presidential declaration:

- Underinsured or uninsured disaster losses on home, personal property, and household goods to be deducted on income tax returns
- Tax counseling and tax rebates
- IRS may allow deductions of certain uninsured casualty losses on a homeowner's federal income tax return
- IRS may grant additional time to file returns and pay taxes

Special tax law provisions may help taxpayers and businesses recover financially from the impact of a disaster.

Taxpayers may also be eligible for a reduction in property valuation due to disaster-caused damages, resulting in a reduction of local property taxes. This does not require a presidential disaster declaration.

NEXT STEPS: The State LTRG, the IR Working Group and CT Rises should all have tax professionals at their tables. Charitable organizations assisted many clients with tax issues.



CTPost/Milford CT

14. FEMA NATIONAL FLOOD INSURANCE PROGRAM (NFIP)

The National Flood Insurance Program (NFIP) provides flood insurance to millions of Americans. Homeowners' insurance does not cover losses associated with flooding.

This program is presently being reviewed in Congress, and is subject to change. Claims from floods far exceed the premiums paid; and because of the growing number of catastrophic storms, the program is looking to increase premiums based on risk as well as develop better flood mapping, and focus more on mitigation and resiliency.

Homeowners in flood areas are required to purchase flood insurance if they hold a mortgage; those who fail to have flood insurance not only risk being unable to pay for repairs but may find themselves ineligible for rehabilitation and mitigation grants.

What Everyone Should Know About NFIP Flood Insurance Coverage

- Flood insurance policies are capped at \$250,000 per claim.
- Flood insurance policies pay Actual Cash Value (ACV)—not replacement cost
- NFIP has limitations on coverage. Rental costs while home is being repaired are NOT covered.

What this means:

- Older and or smaller homes have less value; flood insurance payouts will be less for older homes (ACV) despite the actual costs associated with rebuilding and repair
- To help with the code compliance, including mitigation associated with bringing homes back up to code that have been substantially damaged, NFIP insurance provides up to \$30,000 toward the cost of elevation—and not to exceed the \$250,000 cap for rehabilitation or rebuilding
- In Sandy, despite 60% of homeowners assisted by NGOs having flood insurance, requests for additional financial help was needed. This help was required to defray housing costs not covered by NFIP insurance, as well as financial assistance to make up the shortfall in insurance settlements.
- Recovery Planners should become familiar with NFIP insurance as well. Assessing the amount of time and money it will take for homeowners to repair and rebuild and if necessary, mitigate their homes, requires an understanding of what flood and homeowner's insurance will and will not cover, and how long it will take to settle claims.

It is not unusual for insured homeowners impacted by flooding to settle their claims for less than the cost for repair or rebuild. This is particularly true for those homes that are substantially damaged. Such homes may also need to be mitigated. Costs for mitigation (elevation) can be well over \$100,000, of which only \$30,000 is eligible to be underwritten by Increased Cost of Compliance-Coverage (ICC). However, even with ICC coverage, claims are capped at \$250,000.

Helping Residents manage after-disaster claims:

- Homeowners and renters must understand the need for insurance—and in flood prone areas—flood insurance (and renters' insurance) and understand clearly what their policies cover and do not cover
- Post-disaster, representatives from the insurance industry and NFIP should be available in the community to answer questions
- Policies need to be written in plain English. Since Sandy, lawmakers in New Jersey have taken note of the hordes of angry policyholders and have drafted a bill to help ease customers' confusion. The bill would require that a one-page summary of the policy be included in the brochure consumers are already given when purchasing the policy. The drafters of the bill promise that "notable coverage and exclusions" will be essential parts of these summaries.

- At risk communities (and those communities participating in CRS) should include public meetings about flood insurance and best practices for filing flood claims
- People need to understand, in the case of a storm or hurricane, the coverage contained in their Homeowners' policies.
- Homeowners must understand the adjusting process and be sure they know what their costs will be to repair or rebuild their home
- In the wake of Irene and Sandy, changes to how NFIP adjusts claims have been suggested. Among them is to cap profits for independent insurance companies managing NFIP. All lease agreements for residential housing in designated flood zones should be required to state clearly that the property is in a flood zone and that renters are strongly encouraged to purchase flood insurance for their contents

Finally, the NFIP should not be in conflict with the goal of ensuring more resilient homes and communities. Delays, under-adjusting, or complex processes make repair and mitigation difficult. While homeowners are required to mitigate if their home is substantially damaged—and a bulk of the cost for mitigation is borne by the homeowner—their ability to pay for such activities is harmed if they are denied a fair and timely settlement. Additionally, homeowners are facing rental and other costs associated with being displaced.

Best Practices: Flood Insurance Coverage

Increased cost of compliance coverage is one of several resources for flood insurance policy holders who need additional help rebuilding after a flood. It provides up to \$30,000 to help cover the cost of mitigation measures that will reduce flood risk. This information should be shared with your local assessor as well as land use and building inspectors.

15. RECOMMENDATIONS FOR THE LONG-TERM RECOVERY COMMITTEE

Economic Recovery Working Group

There was a limited disruption of economic activity post-Sandy; however, things could have been markedly different. Recommended steps for the Long-Term Recovery and the Economic Recovery Working Group include:

- Instituting regular pre-disaster planning strategies meetings across the state, working with CT Chamber of Commerce
- Providing information direct to businesses to help bolster individual business disaster preparedness
- Helping to develop adaptable economic recovery plans for municipalities

Community Planning and Capacity Building (CPCB) Working Group

This group has been focused on mitigation and community resilience activities. They should also undertake some of the capacity building activities described in this guide, such as:

- Assist municipalities conduct community-wide meetings with residents to discuss risks and pre-disaster mitigation activities.
- Help identify state and regional partnerships that will help communities better manage post-disaster operations
- Provide leadership on pre-disaster planning

Additional Information and Resources

Floodplain Mapping

Through FEMA's flood hazard mapping program, Risk Mapping, Assessment and Planning (MAP), FEMA identifies flood hazards, assesses flood risks and partners with states and communities to provide accurate flood hazard and risk data to guide them to mitigation actions. Flood hazard mapping is an important part of the National Flood Insurance Program (NFIP), as it is the basis of the NFIP regulations and flood insurance requirements. FEMA maintains and updates data through Flood Insurance Rate Maps (FIRMs) and risk assessments.

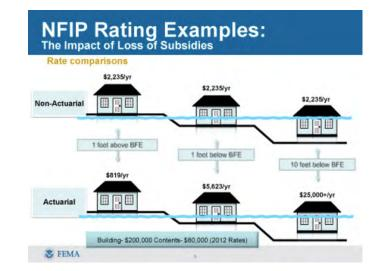
Calculating Risk

Frequency of flooding in the US is usually depicted as a 1% chance (1/100) of occurring in any given year, which is why it is known as "100-year flood." Practically speaking, it means that in 25 years there is a 1-in-4 chance of a major flood.

Risk = hazard x frequency; you can mitigate risk by decreasing the magnitude of the frequency or the hazard. (FEMA)

Flood Insurance Costs

On April 2017, flood insurance rates were set to rise an average of 6 percent—to date, this has not yet happened. Under the 2014 Affordability amendments to the Biggert-Waters reforms, individual property owners may see a rate increase up to 18% for newer properties and 20% for older ones. Rates for newly mapped properties begin at the lowest or preferred risk rate and gradually increase to full risk using a multiplier table.





Community Rating System – up to 45% off flood-insurance costs

The Community Rating System (CRS) recognizes and encourages community floodplain management activities that exceed the minimum NFIP standards. Depending upon the level of participation, flood insurance premium rates for policyholders can be reduced up to 45%. Besides the benefit of reduced insurance rates, CRS floodplain management activities enhance public safety, reduce damages to property and public infrastructure, avoid economic disruption and losses, reduce human suffering, and protect the environment. Technical assistance on designing and implementing some activities is available at no charge. Participating in the CRS provides an incentive to maintaining and improving a community's floodplain management program over the years. Implementing some CRS activities can help projects qualify for certain other Federal assistance programs.

Despite the emphasis on resiliency and the billions of dollars spent on recovery, there are no agreed-upon metrics for gauging resiliency or evaluating post-disaster outcomes. Understanding that different communities face varying pre-disaster risks and post-disaster challenges, there still remains within reach a wealth of information that can help better guide both resiliency and recovery actions and spending across all recovery networks.

Importance of goal setting and evaluation

The development of benchmarks can assist planners grade resiliency, preparedness and recovery activities; only in this way can performance be continually assessed improvements be undertaken. All those vested in disaster planning, response and recovery, need to be continually moving toward more efficient and therefore less-costly post-disaster recovery operations. They cannot continue to rely on anecdotes or perceived wisdom to make critical decisions costing millions of dollars and affecting both individuals and communities.

Finally, there is no better way to encourage pre-planning activities (on the part of towns, individuals, states as well as NGOs and corporations) than by taking a more quantitative look at costs of recovery and questioning whether those recovery costs achieved their goals, overall. Rutgers' Health Impact Assessments is part of the answer in terms of individual assessments, but there is still more that could be done to ensure good pre-planning and recovery choices.

RESILIENCY:

- Define 'Resiliency' and Establish Goals and Benchmarks (i.e., Social Capital; Economic Capital; Natural Capital. Community Competence—see, Preparedness Fostering Individual and Community Resiliency)
- Pre-planning Strategies—Evaluate and Prioritize Activities based on established goals for post-disaster outcomes

RECOVERY:

- Define goals of post-event recovery across response and recovery networks
- This Pre-Disaster and Post-Recovery appraisal can be carried out by all stakeholders: GOs and NGOs can use such a model to evaluate how their resources were used and if they achieved the community goals.



With the increase in man-caused and natural disasters (Deep Water Horizon, Hurricanes Matthew and Sandy) there needs to be a change in how response and recovery is managed.

The top-down approach is not enough—and is often times insufficient—to manage recovery. The RAND Gulf States Policy Institute for nongovernmental sector disaster response and recovery has published:

"In the wake of (manmade and natural disasters), both government and nongovernmental organizations (NGOs, including nonprofit and for-profit organizations) must be engaged in long-term recovery and community resilience-building activities to improve communities' ability to withstand future stressors. NGOs are the 'go-to' entities in disaster response and recovery because of their real or perceived insight on the assets, needs and sociocultural complexities of their neighborhoods; ability to leverage resources with less administrative hassle for more-efficient response; often unique access to distribution and dissemination channels for disaster-related information and resources; and ability to support sustainable long-

PREPARING FOR LONG-TERM DISASTER RECOVERY

term recovery efforts given ongoing and integrated local presence." (The Non-Governmental Sector in Disaster Resilience, Conference Recommendations for a Policy Agenda, 2011)

While direct assistance from charities and foundations is more easily accessible after a disaster; rarely are these funds available for preparedness and resiliency actives—either prior to an event or after.

The National Center for Disaster Preparedness at Columbia University produced a Disaster Recovery Guide for Donors in January, 2013. Its key recommendations:

"Create, nurture or fund local NGOs to promote widespread adoption of existing preparedness standards by local non-profits and faith-based organizations, and to provide preparedness training. Simply increasing the likelihood that non-profit networks will survive major disasters would be a major contribution to the success of long-term recovery."

The primary goals of bringing about full participation across all recovery networks and NGOs involves the following:

- Clearly delineating roles and responsibilities for NGOs during each phase of a disaster
- Identifying NGO capacities & opportunities for expanding roles in preparedness and operations
- Improving information exchange among NGOs, Governmental Agencies and Community
- Increasing community capacity to deliver seamless, evidence-based services before, during and after disaster through NGO partnerships
- Creating guidance about how to allocate resources for NGOs—financial and non-financial
- Evaluating costs and benefits of NGO participation to work towards continual improvement

In their after-report on recovery after tornadoes struck Alabama in April 2011, the Jessie Ball DuPont Fund noted the following:

"When a disaster is not on the immediate horizon. . . or has faded from memory, it is easy to overlook the preparations that organizations and communities can make to mitigate loss of life and property and facilitate effective disaster response."

They urge charitable foundations and others to know the benefit of having disaster preparedness and recovery plans in place, with review and rehearsal of these plans part of ongoing training.

They conclude:

"...communities will benefit if foundations emphasize the importance of disaster preparedness and provide appropriate assistance in that effort."

What is clear is that there is a rise in disasters and a decrease in available funding for recovery at the Federal/State level and throughout the NGO community. Both are overly taxed by meeting the ongoing needs of weather-related disasters.

According to a study, U.S. foundations and corporations donated nearly \$300 million for disaster recovery in 2014, an increase over 2013. These numbers do not come close to what is spent through FEMA and HUD for rebuilding and mitigation after a disaster.

It's also clear that continuing to fund crisis-to-crisis is not only insufficient, but unsustainable. Funding for disasters must be more strategic—and with an eye toward mitigating loss through disaster preplanning, community resilience building, as well as NGO partnerships and collaborations.

16. APPENDIX **1**: ACRONYMS

ACRONYM	MEANING
ABC	American Baptist Churches
ACF	Administration for Children and Families
ACV	Actual Cash Value
ALICE	Asset Limited, Income Constrained, Employed
AMI	Area Median Income
ARC	American Red Cross
BEOC	Business Emergency Operations Center
CAN	Coordinated Access Network
CC	Catholic Charities USA
ССР	Crisis Counseling Program
CCUSA	Catholic Charities USA
CDBG-DR	Community Development Block Grant Disaster Recovery
CERT	Community Emergency Response Team
CIRCA	Connecticut Institute for Resilience and Climate Adaptation
СМ	Case Manager
CME	Christian Methodist Episcopal Church
COA	Council on Accreditation
COAD	Community of Organizations Active in Disaster
СОВ	Church of the Brethren
CPCB	Community Planning and Capacity Building
COG	Councils of Governments
CRS	Community Rating System
CRWRC	Christian Reform World Relief Committee
CWS	Church World Service
DCM	Disaster Case management
DCMCW	Disaster Case Management Case Worker
DCMP	Disaster Case Management Program
DEEP	Department of Energy and Environmental Protection
DEMHS	Division of Emergency Management and Homeland Security
DESPP	Department of Emergency Services and Public Protection
DHCR	Division of Housing and Community Renewal
DHSES	Division of Homeland Security and Emergency Services
DLS	Disaster Legal Service
DOB	Duplication of Benefits Report (provided by FEMA)
DOH	Department of Housing

DPH	Department of Public Health
DR#	Disaster Recovery Number
DRC	Disaster Recovery Center
DRS	Disaster Recovery Specialist
DUA	Disaster Unemployment Assistance
EIDL	Economic Injury Disaster Loan
EMD	Emergency Management Director
ESF	
ESF-14	Emergency Support Functions Emergency Support Function - Recovery Support
FEMA	Federal Emergency Management Agency
FEMA-VAL	FEMA Volunteer Assistance Liaisons
FIRMs	
GEMA	Flood Insurance Rate Maps
	Georgia Emergency Management Agency
GOHSEP	Governor's Office & Homeland Security & Emergency Preparedness
НА	Housing Assistance
HIA	Health Impact Assessment
HHS	U.S. Department of Health and Human Services
HMA	Hazard Mitigation Assistance Human Service
HS	
HUD	US Department of Housing and Urban Development
	Immediate Disaster Case Management Program
I&R	Information and Referral
IA	Individual Assistance (FEMA benefits)
ICC	Increased Cost of Compliance-Coverage
ICS	Incident Command System
IHP . 	Individuals and Households Program (FEMA benefits)
IT	Information Technology
JFO	Joint Field Office (FEMA regional offices)
LDR	Lutheran Disaster Response
LDS	Church of Jesus Christ of Latter-day Saints
LEOP	Local Emergency Operations Plan
LEP	Limited English Proficient
LER	Lodging Expense Reimbursement
LTRC	Long-Term Recovery Committee
LTRG	Long-Term Recovery Group
MAP	Mapping, Assessment and Planning
MARC	Municipal Assistance Resource Center
MC/EA	Mass Care and Emergency Assistance
MDS	Mennonite Disaster Service

MIAP	Move-in Assistance Program
MLRP	Multi-Family Lease and Repair Policy
MOU	Memorandum of Understanding
NDRF	National Disaster Recovery Framework
NEMIS	National Emergency Management Information System (FEMA DB)
NEN	Neighborhood Empowerment Network
NEPA	National Environmental Policy Act
NFIP	National Flood Insurance Program
NGO	Non-Governmental Organization
NIMS	National Incident Management System
NRCC	National Response Coordination Center
NVOAD	National Voluntary Organizations Active in Disaster
NYAC	Methodist New York Area Conference
OCFS	Office of Children and Family Services
OEM	Office of Emergency Management
OHSEPR	Office of Human Services Emergency Preparedness and Response
ОМН	Office of Mental Health
ONA	Other Needs Assistance (FEMA benefits)
OORR	Owner Occupied Rehabilitation and Rebuilding
OOR	Owner Occupied Rehabilitation
OTDA	Office of Temporary and Disability Assistance
PA	Public Assistance (FEMA benefits)
PDA	Preliminary Damage Assessments
PHA	Public Housing Authority (HUD local offices)
PNP	Private Non-Profit
RESP	Regional Emergency Support Plan
REPT	Regional Emergency Planning Team
SA	Salvation Army
SAMHSA	Substance Abuse and Mental Health Services Administration
SBA	Small Business Association
SHPO	State Historic Preservation Office
SLTRC	State Long-Term Recovery Committee
SPB	St. Bernard Project (Disaster Resilience Organization)
SRF	State Response Framework
SS	Social Security
SSBG	Social Services Block Grant
SSI	Supplemental Security Income
TANF	Temporary Assistance for Needy Families
TDD	Telecommunications Device for the Deaf

PREPARING FOR LONG-TERM DISASTER RECOVERY

THU	Temporary Housing Unit
TRO	Transitional Recovery Office (FEMA local offices)
TSA	The Salvation Army - also SA
TVOC	Tri-Valley Opportunity Council, Inc. (North Dakota)
UCONN	University of Connecticut
UMCOR	United Methodist Committee on Relief
VAL	Voluntary Agency Liaison (FEMA staff)
VOAD	Voluntary Organizations Active in Disaster

17. APPENDIX **2:** RECOMMENDATIONS

DCM and Unmet Needs Committees Recommendations

- Based on how unmet needs groups operated in the state, a basic template has been developed for unmet needs. The template below outlines the information unmet needs groups should look for when reviewing a case. (See <u>"Appendix 3: Unmet Needs Preparation Templates"</u>)
- CT Rises has developed software to share information electronically and to enable case managers to more easily provide funding groups with the ability to easily review cases and make determinations and commitments
- These tools have been designed for unmet needs groups and other resource providers, including volunteers
- These tools are not meant to replace unmet needs meetings, but may allow DCMs and unmet needs groups to address priority cases more efficiently

Best Practices for Unmet Needs Committee Members:

When making a funding decision, gather and review the following information:

- 1. The entire unmet needs of the resident
- 2. The families' financial picture
- 3. The family situation prior to disaster
- 4. That the family, if they receive assistance, will be sustainable.

Don't rely exclusively on AMI, Area Median Income (a statistic generated by the US Department of Housing and Urban Development (HUD) for purposes of determining the eligibility of applicants for certain federal housing programs) to determine need. Costs for repair can far exceed the ability of what most families can afford. Look at the totality of the family and its circumstances to determine if there are unmet needs.

While funding is exclusively for disaster-related needs, it is sometimes hard to ignore existing problems that must be solved if funding is to make a positive difference. For instance, it would not be beneficial to pay for new sheetrock and insulation if the roof is leaking (understanding that the roof damage is not due to disaster); nor can you repair a home where there is a pre-existing unsafe condition without taking care of that condition.

Ensure that the Disaster Resource Managers have prepared a comprehensive recovery plan and that you understand how your funding will help achieve recovery.

The committee will work closely with all disaster staff and agencies. Working together, the committee should adopt standards that ensure the highest level of integrity and professionalism. The Unmet Needs Committee should conduct business with strict confidentiality.

Municipal Volunteer Recruitment and Management - Next Steps and Recommendations

- Seasoned volunteer groups can help communities manage "spontaneous" volunteerism by
 providing mentoring and training that will allow residents within the community to assist in
 their own recovery. Lessons learned by these local volunteers can form the basis of a Community Organization Active in Disaster (COAD) or add capacity to existing CERT Teams that
 will provide greater resiliency to the community.
- Continued development of better tools and software to show the concentration of needs by geographic area and other metrics. This type of information will allow volunteer coordinators (or recovery coordinators) to better align projects with volunteers. It will also aid in tracking of work performed.
- Recovery and volunteer coordinators need a plan for managing volunteers including locating necessary housing and providing other needed support, such as assistance with permitting and inspections
- These coordinators must work with qualified contractors who may serve as on-site project managers
- Whenever possible, effort must be made to have disaster case managers involved in providing resident support
- CT Rises, as a member of VOAD, can assist with volunteer coordination, develop partnerships with local recovery managers, facilitate meetings between recovery organizations and Emergency Management Directors. This would be a first step toward developing a mutual understanding of the strengths and limitations with both the community and NGO partners.
- Volunteers can and should play a role pre-disaster. Volunteers can help by performing predisaster mitigation activities such as water-sealing basements and elevating home mechanicals such as water heaters. There is not a lack of skilled assistance; communities should identify needs and develop a community framework for receiving assistance.
- Bolster the ability of volunteer organizations to meet recovery needs by 1) surveying and increasing their capabilities to meet the challenges of disaster response and recovery; 2) networking with other NGOs to better coordinate and prepare for disaster recovery; 3) integrating with Federal, State and municipal preparedness, response and recovery operations including the Disaster Recovery Framework and 4) developing robust tools and methods for organizing and communicating among volunteer partners and response and recovery stake-holders pre and post disaster.

BUILDING A NETWORK OF VOLUNTEER AND COMMUNITY SUPPORT

-Lessons Learned from Florida

• Recognizing the goal of successful collaboration between Emergency Management Directors and volunteer organizations, Volunteer Florida undertook a program to build capacity and relationships through the establishment of Volunteer Centers • Florida developed a grant program designed to increase preparedness and response capabilities of volunteers and volunteer centers statewide. Operation Step Up provided training to volunteer centers on a variety of emergency management related topics, including continuity of operations, disaster mitigation, long-term recovery, and management of spontaneous volunteers. The grant program joined local volunteer centers and emergency response agencies to: (1) develop the roles of volunteer centers in local emergency management plans; (2) mentor emergency response agencies to develop volunteer programs; (3) unite volunteer centers and emergency response agencies to use volunteers in disaster response; (4) engage and enable volunteers in urban areas to lead in preparation and response to disasters; and, (5) utilize volunteers to mitigate disasters locally.

Vulnerabilities Recommendations

- Assistance programs should use AMI as just one of many factors in assessing eligibility for assistance. It should not be the determining factor in providing assistance or the level of assistance available.
- To understand what residents will be facing post-disaster (should their home be substantially damaged) it is important that planners understand the limitations of programs, particularly NFIP insurance. As discussed, many municipal recovery planners did not understand that insurance would not cover, in some cases, all or a significant portion of rebuild and mitigation costs. Planners should become familiar with these programs.
- As highlighted, part of community resiliency is ensuring that residents understand the true costs associated with loss of their homes. Many believed that insurance would cover disaster losses or that adequate assistance programs would be available. That was not always the case. Residents need to understand their own vulnerabilities, which may lead to better predisaster housing choices.
- Disaster case managers and social service departments need to have access to financial planners who can help families budget and manage their money. It is important to not only provide funding for immediate needs, but to also to provide guidance for residents who lack economic stability.
- Economic development departments can promote greater economic stability by hosting job fairs and providing referrals to training programs
- Recovery involves not simply helping people to rebuild, but removing some of the barriers that made them vulnerable. This can include assisting with language skills through use of non-profit literacy centers or helping work through other issues that add to vulnerability and impact sustainability.
- Recovery planners and case managers need to help their clients understand that costs associated with a newly-rebuilt home might increase due to higher insurance costs and property taxes.

Seniors

- Affordable housing needs to be made available to seniors to relocate from high-risk areas
- Consider options such as acquisition programs such as FEMA's Hazard Mitigation Grant Program, HMGP or CDBG-DR

People with Functional and Access Needs

Important improvements:

- Address households that report all functional needs, not just mobility concerns
- Organizations should work directly with the five (5) cross-disability Centers for Independent Living and other advocacy organizations for people with functional needs that work with people with functional needs every day and have the knowledge and expertise

Chronic and Situational Mental Health Needs

- Greater focus on delivering mental health services to residents impacted by disaster is needed.
- Mental health representative should participate in State IA meetings
- Train Disaster Case Managers on mental health and appropriate referral services
- Work with peer mental health providers, Centers for Independent Living and other organizations that support people with functional needs
- Post-disaster, funding needs to be made available for mental health services
- Meetings for those impacted by the disaster are encouraged. For a short period of time a program was offered in Milford but closed due to lack of funding

Language and Other Barriers

• Local nonprofits can be used to hold community meetings or to set up information centers, and faith-based organizations should be asked to assist in reaching out to those in the community who may need help—to use their networks to locate those who have unmet needs

Chronic Health Conditions and Mold

• Residents with chronic conditions such as asthma or difficulty breathing are especially susceptible to mold. They need to be identified and prioritized for case management services, assistance and safe temporary housing. Particular attention should be given to rental options and repairs to their home including the removal of mold.

Housing and Pets

- Accommodations for pets and co-locating pets should be considered in planning
- Find temporary housing as well as rebuild programs for pet-owning residents
- Coordinate transportation and social services for those with functional needs, autism, the elderly

Children and Single Parent Households

- Mandatory training should be required for disaster case managers in dealing with children and disaster. While it was noted in the database that clients did have children, there was not a standard set of questions or outreach for this population.
- Much like the elderly and disabled populations, social services and local agencies that may already be serving children should be ready to reach out post disaster
- School nurses and teachers need to be trained to identify and recommend intervention for issues. Parents, day care providers, grandparents, sitters, coaches and clergy should also be informed. Training for all of these care givers should be provided pre-disaster.
- Approximately 30% of households receiving assistance through disaster case management were single parent homes, with 10% of those homes having a senior as the sole guardian.
- Many children lost clothing and possessions. Early assistance requests indicated needs for young adult clothing, backpacks and replacement of school items such as laptops.
- Superstorm Sandy occurred in the fall and disrupted holiday plans and festivities
- Schools provided support to displaced students. Some school districts were able to provide transportation to school, others provided gift cards to students whose homes had suffered damaged.
- Social services and local agencies that may already be serving children should be ready to reach out post disaster

Next Steps for State, Municipalities and NGOs

- Affordable housing for displaced residents
- The Department of Housing has developed a <u>Disaster Housing Plan</u> that assists in providing affordable housing for those impacted by disaster (https://www.hudexchange.info/re-sources/documents/Housing-Counseling-Disaster-Program-Guide.pdf) (<u>https://bit.ly/2C0LnJa</u>)
- Develop relationships with the philanthropic community in order to assist with funding gaps in services
- Communities should plan to address housing needs for those who will be displaced for longer than 1 or 2 months
- Develop robust, pro bono legal services. Residents need legal assistance for Insurance Claims, Contractor Fraud, Bank foreclosures, zoning applications
- Provide financial services including mortgage and insurance claims assistance. Insurance policies and claims adjusting is complicated; for those with limited language skills or those with mental health issues, the process is extremely confusing and cumbersome
- State and federal grant applications must be more user-friendly
- It is necessary to work with residents to improve their financial situation. Issues such as chronic unemployment and poverty are not usually contemplated when setting up or man-

aging recovery resources. However, using resources such as non-profit employment agencies and other organizations can provide assistance to residents who would otherwise have few options.

- Centers for Independent Living and other organizations that support people with functional needs should provide case management for people with functional needs or should provide training for other case managers.
- Better access to translators: Universities and Colleges may be able to help

For improved post-disaster outreach into communities, door-to-door outreach is important and a great way to reach displaced residents (hotels, faith-based centers, public places) in order to direct them to services and assistance. This is particularly true for renters.

- CT Rises worked with VOAD member World Renew to provide door-to-door assessments (3/2014); this activity allowed CT Rises and its partners to reach out to residents in need and to gauge types of unmet needs
- Focus on Mental Health. Closer relationships are encouraged between disaster case management, local and state mental health professionals.

Better coordination with local and state social service departments can be achieved. Some of the issues facing our residents were chronic and needed to be addressed within the context of local social services. For example, social service departments can provide heating assistance and food assistance to low income families. DCMs were not always able to connect residents with area social services or were unaware of the availability of these services.

- Youth-centric recovery programs are needed. These programs can assist in easing anxiety and depression as well as provide allowances for replacement of lost items including clothes and computers.
- If possible, housing options for residents with children should be prioritized so they are able to live within or near their home community.
- Provide prepaid cell phones to displaced residents who do not have them. Case managers often had difficulty contacting displaced residents.
- Additional assistance for residents is needed with filing claims, obtaining assistance, applying for grants, and locating temporary housing.
- Provide a place where residents can have access to computers, printers, scanners, fax machines, copiers and trained staff that can provide coaching on preparing documents.
- Provide for transportation which may include local shuttles and free bus passes
- For residents relocated to hotels without cooking facilities, provide food assistance and restaurant vouchers

Business Preparedness Recommendations

• Local, Regional and State Emergency Managers need to involve businesses in preparedness and recovery operations. Using the BEOC model – and having this organization set up prior to a disaster event—will help businesses and communities recover faster.

- The Chamber of Commerce—at the National, State and Local level—should make preparedness training part of their regular business seminars and trainings
- Businesses that supply materials, goods or services needed post-disaster should be given priority in getting back to business
- Buying local should be part of recovery strategies
- Key providers of goods—area grocery stores or gas stations—should be able to operate for long periods of time in the event of a power outage (in parts of Florida, these types of businesses are required to have back-up generators)
- All businesses need to be encouraged to undertake simple pre-disaster preparedness steps as outlined in this guide; and these businesses should also encourage their vendors to do the same
- Local Chambers of Commerce or Economic Development organizations should make disaster preparedness trainings part of their regular programming. In 2014 the Connecticut Chamber of Commerce undertook seminars on preparedness. These organizations can help integrate businesses into response and recovery activities.

Individual Recovery (IR) Working Group Recommendations

IR, as a group, performed well during recovery operations, though with the following improvements suggested:

- Communication to local recovery personnel could have been improved. Responses from local coordinators suggest that they were not always aware of status of programs or direction in undertaking community recovery
- Some of the information disconnect was due to the pressure on local recovery organizations to meet immediate and pressing residents' needs—especially in the first 6 months post-event
- Recovery operations were undertaken by emergency managers who were also, in the first months, navigating response and focused on assessments and housing of displaced residents
- The State's <u>Disaster Recovery Framework</u>, should help recovery personnel better understand disaster programs, recovery responsibilities and processes
- CT Rises, as the state-wide long-term recovery group, can and should help to deliver important information to communities and recovery partners
- Long-term recovery puts a strain on government officials who must also manage their own—non-disaster—tasks. However, it would have been beneficial to have more consistent communications with IA group members such as:
 - CT housing Authority
 - o Social Service
 - Volunteer groups such as The Salvation Army and Catholic Charities

- As suggested elsewhere in this guide, recovery challenges required recovery coordinators and case management to seek out disaster and non-disaster related assistance beyond traditional post-disaster programs. Given IAs focus on delivering and monitoring assistance, representatives from the Health Department (including Mental Health) as well as Banking and Legal should be included.
- Information gleaned from IA meetings needs to be transmitted to regional and local coordinators as well as to relevant recovery partners

CT Rises, in its role as the state-wide long-term recovery group, attended IA meetings and through the Disaster Resource Specialist, provided updates to existing LTRGs. This activity should be first, formalized and then, enlarged to encompass all communities impacted by Sandy. (Cities such as East Haven, Stratford, Greenwich, etc., did not have formal LTRG and were not usually—or formally—included in all communications. Note that information was transmitted through DEMHS and regional coordinators—but importance of a more thoughtful approach to communication that includes all stakeholders is important).

NGOS—VOAD, Next Steps

Recommendations for strengthening NGOs:

- Continue to develop Capacity Building Opportunities for NGOs
- Identify and cultivate VOAD membership
- Be in a continuous state of organizational improvements; include trainings for working with vulnerable or disadvantaged communities and working with those with post-disaster health issues
- Enhance recognition of VOAD and NGO programs and disaster capabilities among all stakeholders
- For local recovery coordinators, prepare a guide to available recovery services—update guide regularly along with website
- Be a part of State-wide disaster drills
- Understand FEMAs and HUDs after-disaster procedures and assistance capabilities
- Avoid using volunteer or donated resources on activities that can be undertaken by State or Federal agencies
- Communicate regularly with VOAD and local Recovery Coordinators; update recovery partners on capacities and best practices
- Help communities train local volunteers (through CERT)
- Develop organizational tools that help coordinate volunteer activities
- In the section on VOAD, recommendations to improve coordination between State-wide groups and local recovery coordinators are provided
- Existing volunteer organizations are encouraged to increase training and capacity building. The State and recovery partners are urged to help better integrate volunteer services into recovery through the development of software tools that allow assistance providers and recovery coordinators to better match volunteer skills with suitable residents' needs

Challenges and Next Steps for Individual Assistance-Volunteer Organizations Active in Disasters (VOADs) / CT RISES

- The available software tool—CAN—is not robust enough to provide the type of information that allows for coordination among resource providers. Lack of more robust software makes it difficult for CT Rises to manage and distribute donations or match volunteers with suitable projects.
- Best practices and information on recovery activities and preparedness have not been able to be effectively communicated across all stakeholders
- CT Rises can continue to provide information to state and regional recovery groups and COGs, but CT Rises needs a more strategic communications plan. This plan would also consider how to better deliver information post-disaster.
- Lack of funding to advance pre-disaster capacity building among all stakeholders
- CT Rises' role in coordinating LTRG operations and unmet needs should be better defined among all DCM agencies, for future disasters
- CT Rises found itself unable to glean information on recovery status or client progress from some disaster case managers or agencies—some were helpful and some not. This made it more difficult to help other resource providers or groups manage recovery. Recovery partnerships must be collaborative in order to make sure that needs are being addressed.

Recommendations for Disaster Case Management Programs (DCMP)

- FEMA and the State need to develop or refine their criteria for selection of DCMP
- In non-declared disasters, where there may be no designated DCMP, CT Rises may be able to provide interim, or depending on number of clients, continuing Disaster Case Management
- A list of pre-qualified agencies able to conduct DCMP in the State should be compiled prior to a disaster.
- Pre-qualified agencies should be required to conduct once yearly pre-disaster training for DCM personnel to remain qualified
- Agencies chosen to supply DCMP after a disaster should be required to:
 - 1) Provide regular and as-needed reporting on cases, demographics and spending to state and local partners
 - 2) Establish MOU's with long-term recovery groups
 - 3) Work collaboratively with all other recovery groups
 - 4) Attend regular IA and Long-Term Recovery Meetings
- DCMP agencies should follow established DCM practices
- Agencies providing DCMP should, prior to a disaster, continue to expand their disaster response and recovery capacity, continue training for agency staff, and be an active member of VOAD. Training should focus attention on managing recovery across diverse and marginalized communities as well as assisting disabled and vulnerable populations.

- FEMA and the State, after awarding grants and contracts for delivery of DCM services, must monitor DCMP throughout the recovery phase; this review should focus on qualitative and quantitative measures of deliverables
- DCMP agencies should consider utilizing existing staff for DCM so that staff is ready in the event of a disaster
- Identify additional streams of funding for the administration of disaster case management
- Providers of DCM should consider committing for longer periods of time to ensure continuity of services. Currently it is standard to commit for 18 months—too short to bring residents and communities to recovery.
- Provide up-front State Funding for DCMPs (prior to release of FEMA DCMP funding) and cap on State administrative fees
- State and Federal review of DCMP effectiveness based on established goals—during and post disaster
- Providers of DCMP should conduct 360-degree reviews throughout the recovery process and post-disaster to find areas where they can enhance their programs

Challenges and Recommendations for CDBG-DR Sandy Recovery

CDBG Guidelines

Eligibility threshold requirements for the OORR program refer to feasibility for each project, demonstrating that they are financially feasible, sustainable, and likely to contribute to the long-term recovery of disaster-impacted communities.

There were some cases where the clients were not economically able to sustain their home, postmitigation. For NGO funders, it was difficult to justify providing alternate housing assistance to those who would be better served through a social service agency.

- CDBG-DR program required that homeowners be current on their mortgage and on property taxes and that there be no liens. It was more usual than not, that DCM agencies would assist homeowners in back mortgage payments etc. This type of activity in some cases (not all) provided a false impression of the homeowners' sustainability.
- A greater emphasis on establishing a client's sustainability should be undertaken by the DCM
- Disaster Case Managers need to be trained on how to work with CDBG-DR clients, and understand the program fully.

Applicants: Many applicants did not understand the detailed plans and the length of the project. Though CDBG-DR specialists tried to instruct applicants, there were occasional disconnects between homeowner and DOH. Some of our most vulnerable applicants—the elderly or disabled—had difficulty navigating the program.

• It may be worthwhile to have a point person at an agency or LTRG (such as CT Rises) who can work with CDBG-DR applicants who are in case management

Temporary Housing—DOH and CDBG-DR Recommendations

After Sandy, there were older residents who would have agreed to HMGPs acquisition program, but there was no affordable housing available. This is especially true for residents with limited mobility.

- Give low-income, elderly, and disabled residents living in vulnerable areas priority for subsidized housing
- Revise the administration of the HMGP grants to make it easier for residents and cities to benefit from mitigation activities

CDBG-DR and Hazard Mitigation Grant Program (HMGP)

Acquisition Recommendations

- As with all the recommendations, pre-disaster planning for acquisition of properties is strongly encouraged—particularly in the most vulnerable areas. This requires the city to take stock of structures and locations where acquisition makes the most sense and the State and Federal government to do a better job of marketing acquisition programs.
- Homeowners in areas vulnerable to flooding should be aware of all programs that may be available should there be a disaster, understanding that some of these programs change
- Municipalities should develop a long-term plan for gradually acquiring property, and look to lower density in those areas
- Consider ways to decrease building and re-building in areas that are the most ecologically sensitive and most susceptible to repetitive damage

Next Steps Pre-and Post-Disaster

- Better information at the recovery centers about IA eligibility
- Educating municipal personnel and residents during blue skies about FEMA program eligibility
- CT Rises and DCMP agencies standing up earlier in the disaster recovery process
- Coordination between CT Rises and other NGO/charitable agencies concerning rental and household assistance and use of FEMA funding first
- Provide in-depth assessment of damaged homes which includes examination for mold
- Request the FEMA cap be lifted or extended due to high cost of rentals
- FEMA rental assistance (extension) to assist those homeowners who are awaiting grants from HMGP and CDBG-DR (subject to max grant)

Community Activities Qualifying for Flood Rate Reductions

The National Flood Insurance (NFIP) Program's Community Rating System (CRS) was developed by FEMA. CRS recognizes and encourages community floodplain management activities that exceed the minimum NFIP standards. Residents who live in a town that participates in the NFIP need to impress on their city leaders the importance of working towards a high CRS rating. Failure of cities to work to decrease losses due to flooding can cause homeowners to lose needed discounts; and in some cases, lose NFIP insurance coverage altogether. Depending upon the level of participation, flood insurance premium rates for policyholders can be reduced up to 45%. FEMA has created a series of activities (Series 300, 400, 500, 600) to provide towns and cities with a range of options aimed at creating more resilient communities.

Public Information (Series 300)

This series credits programs that advise people about the flood hazard, flood insurance, and ways to reduce flood damage.

Activity 310 Elevation Certificates Activity 320 Map Information Service Activity 330 Outreach Projects Activity 340 Hazard Disclosure Activity 350 Flood Protection Information Activity 360 Flood Protection Assistance Activity 370 Flood Insurance Promotion

Mapping and Regulations (Series 400)

This series credits programs that provide increased protection to new development.

Activity 410 Floodplain Mapping Activity 420 Open Space Preservation Activity 430 Higher Regulatory Standards Activity 440 Flood Data Maintenance Activity 450 Storm-water Management

Flood Damage Reduction (Series 500)

This series credits programs that reduce flood damage to existing buildings.

Activity 510 Floodplain Management Planning

Activity 520 Acquisition and Relocation

Activity 530 Flood Protection

Activity 540 Drainage System Maintenance

Warning and Response (Series 600)

This series credits flood warning and response programs. Activity 610 Flood Warning and Response Activity 620 Levees Activity 630 Dams In addition to reduced flood insurance rates, CRS floodplain management activities enhance public safety, reduce damages to property and public infrastructure, avoid economic disruption and losses, reduce human suffering, and protect the environment. Technical assistance on designing and implementing some activities is available at no charge. Participating in the CRS provides an incentive to maintain and improve a community's floodplain management program over the years.

Implementing some CRS activities can help projects qualify for certain other Federal assistance programs. See: <u>http://www.fema.gov/national-flood-insurance-program-community-rating-system</u> (<u>https://bit.ly/PtQ400</u>). Contact by email <u>nfipcrs@iso.com</u>, or phone 317-848-2898. (Source: FEMA –National Flood Insurance Program)

18. APPENDIX 3: TOOLKIT OF FORMS AND SUPPORT DOCUMENTS

Unmet Needs Table Preparation Templ (SAMPLE)	ates
CT Rises Unmet Needs Table	
Date Presented:	Agency:
Case Manager:	DOB:
CAN #	
 Total Request: \$ Ages of household members: Is this a single-parent household? (Y/N) Does this household include individuals with special needs or Own or Rent Client Release for Unmet Needs Table (Y/N) 	
Address at time of disaster:	
Provide an overview of client's Post-disaster condition:	
What are the Unmet Needs for this disaster?	
The total \$ Amount requested:	
Will Assistance help the client lead to sustainable recovery? (Y/N)	
Client Recovery Resources	
Personal Resources Monthly Income Monthly Expenses	

PREPARING FOR LONG-TERM DISASTER RECOVERY

Investments
Savings
Other Personal Resources
Total Personal Resources available for recovery \$
Non-personal Recovery Resources \$
Total Non-personal available Recovery Resources \$
Does the client have a sustainable recovery plan? (Y/N)
As the advocate for this client, I affirm that the information as described has been verified to every extent possible.

Signature

Date

INCLUDED WITH THIS FUNDING REQUEST:

- Non-personal Recovery Resources Worksheet
- 2 construction Quotes for repair costs over \$2500 (or CT Rises' Construction Cost Verification)
- W-9; Contractor's License and Proof of Insurance (for direct-to-contractor payments)
- Contractor Payment Request Form
- Photographs of property damage
- FEMA duplication of benefits form
- Client release for unmet needs table

Funding	Approved	Amount Re-	Amount Due	How Funds were used
	Y/N	ceived		
Flood insurance	Y	\$16,242.00	\$0.00	Home Repair
ICC	N	\$0.00	\$0.00	N/A
Homeowners	Ν		\$0.00	N/A
FEMA	N	\$5,106.00	\$0.00	Rental Assistance
SBA	Y	\$0.00	\$0.00	N/A
SHPO	N	\$0.00	\$0.00	N/A
Shoreline Resiliency	N	\$0.00	\$0.00	N/A
American Red Cross	Ν	\$0.00	\$0.00	N/A
Catholic Charities of	N	\$0.00	\$0.00	N/A
Fairfield				
TSA Financial Assistance	Y	\$5 <i>,</i> 883.43	\$9,116.57	Other Assistance
UMCOR	Ν	\$5,200.00	\$4,800.00	Rental Assistance
The United Way	N	\$0.00	\$0.00	N/A
CT Rises	Y	\$0.00	\$0.00	N/A
CDBG/Priority	N	\$250,000	\$0.00	Home Repair
HMGP	N	\$0.00	\$0.00	N/A
Operation Hope	Y	\$0.00	\$0.00	N/A
		\$0.00	\$0.00	N/A
TOTAL		\$282,431.43	13,916.57	

SAMPLE: (*Dollar figures are shown for example only***)**

PREPARING FOR LONG-TERM DISASTER RECOVERY

Contractor Fraud Checklist



Contractor Fraud Checklist

Contractor fraud is a big problem in the aftermath of disaster. In fact, over 60 percent of our clients in New Orleans following Katrina suffered contractor fraud. Following Sandy, contractor fraud was prevalent as well. Our mission at SBP is to shrink the time between disaster and recovery, and one way to do this is to eliminate the setbacks and delays brought on by contractor fraud.

PLEASE USE THE FOLLOWING STEPS AND CHEINLISES TO PROTECT YOURSELF FROM CONTRACTOR FRAUD-



Licensure/ Insurance

It is critical that your contractor is licensed and insured to perform this work. Ask the contractor to send you a photocopy of each document before your first meeting to expedite approval of the contractor, as you will not waste time meeting with someone who is unable/unwilling to provide this information. After you have requested this information, if you answer "NO" to any of these questions, DO NOT use the contractor.

Contractor's Business Name

Contractor's Full Name

License Number, exp. date

Do you have a photocopy of the contractor's business license?

Do you have a photocopy of the contractor's identification?

Does the contractor have workers' compensation?

Do you have a photocopy of the documentation?

Does the contractor have proof of insurance?

Insurance carriers name:

Policy number:

O Phone Number:

Do you have a photocopy of the proof of insurance?

Reminder

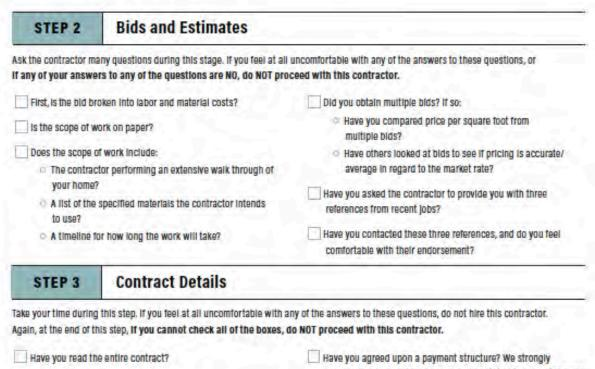
Do not rush this process!

Walmart

It is important to have everything in order before proceeding. If you have answered NO to any of the above questions, DO NOT use the contractor. Contractor thaud comes in many shapes and forms, so make asking questions a priority. Always verify a contractor's license and insurance, Never use a contractor who has expired licenses or insurance,

States that require contractors to be licensed by the state will have a publicity available online database of licensed contractors. Visit your state's website and search "licensed contractors" for more information. To check local licensing requirements, call your local government's permitting office or information line/3-1-1.

SBPUSA.org




- Are the following elements in the contract?
 - Punch list: Walk through with contractor and build a punch list of all the final project items to complete before finishing the job.
 - Home Inspection: Build in a requirement of a home inspection by a third party before final installation of payment (10%). The building must meet all relevant codes and standards in order for the contractor to receive payment. The cost of this inspection fails to you, the homeowner; however, it is worth the investment. Only after successful completion of the entire punch list and home inspection will the final 10% be awarded to the contractor.
 - Release of Lien: Have contractor sign a Release of Lien document to release the homeowner of liability to subcontractors and vendors.

- Have you agreed upon a payment structure? We strongly recommend "progress billing" or payments in stages as the work is completed to your satisfaction, and never pay 100% upfront.
 - Is the down payment less than 30%?
 - Have you clearly identified progress points for payment/ construction? We recommend no more than 30% up front for the first three stages, with a 10% installation after punch list items are complete. Make sure that payment is accepted by check or credit card (DO NOT PAY IN CASH!)
 - Is there a warranty for their work (typically 1-3 years)?

Shrinkorg time indynem discuster and essences.

SBPUSA.org 2

FEMA Multi-Family Lease and Repair Program: (MLRP)



https://www.fema.gov/media-library-data/1384452357718-95f11f1ef06e063e305edd22bee70964/MLRP_Policy.pdf

(https://bit.ly/2NqCOse)

TIPS FOR EFFECTIVELY COMMUNICATING WITH PROTECTED POPULATIONS

U.S. Department of Homeland Security Office for Civil Rights and Civil Libertier



DHS/Office for Civil Rights and Civil Liberties and DHS/FEMA

Tips for Effectively Communicating with Protected Populations during Preparedness, Response, and Recovery

While the Federal Emergency Management Agency (FEMA) and its federal partners remain in close coordination with state, local, and tribal governments to coordinate and provide resources as needed in connection with preparedness, response and recovery associated with the blizzard of 2015 impacting the northeastern United States, states, localities, and other recipients are reminded of their obligations to carry out their federally assisted activities in a manner that does not discriminate based on race, color, national origin, including limited English proficiency (Title VI of the Civil Rights Act of 1964), and disability (Section 504 of the Rehabilitation Act of 1973 and the Americans with Disabilities Act of 1990), and to ensure their sub-recipients do the same. Furthermore, section 308 of the Robert T. Stafford Disaster Relief and Emergency Assistance Act (the Stafford Act) prohibits discrimination on the basis of race, color, religion, disability, nationality, sex, English proficiency, age, or economic status in all disaster assistance programs.

The following practices regarding effective communication can help jurisdictions meet their obligations to carry out their disaster related activities in a non-discriminatory manner:

- Translate written materials in the major languages spoken in the community and provide oral interpretation to ensure limited English proficient (LEP) populations are informed and receive meaningful access to information or other programs and services.
- Notify impacted LEP populations that language services are available and that these services are free.
- Arrange to have sign language interpreters available at press conferences and in other televised or in person announcements to the public.
- Review staffing and capabilities for 911 call centers to ensure personnel can effectively
 communicate with LEP callers and callers who are deaf or hard of hearing or have other
 communication disabilities.
- Reach out to local ethnic media (television, radio, internet) to help get information out to impacted communities.

- 6. Maintain open lines of communication with non-profit, community and faith-based organizations that serve diverse racial and ethnic populations and those serving people with disabilities to assist in communicating emergency related information.
- Identify bilingual employees and volunteers who can provide assistance to LEP populations, keeping in mind that individuals who serve as translators and interpreters must be competent to do so. Sign language interpreters must be qualified.
- Provide auxiliary aids to communication such as Braille, TDDs, hearing aid-compatible telephones, or interpreters. This is especially important for emergency assistance providers (such as mass care shelters), along with health and social service programs.
- 9. Review websites used to provide information to the public during disasters to ensure they are accessible to persons with disabilities. (Simple features built into a web page will assist someone who, for instance, cannot see a computer monitor or use a mouse. Accessible features include using alt tags for graphics, using accessible online forms and tables, and posting documents that have been created in accessible text-based formats.) For technical assistance regarding Section 508 Standards and how to make web pages accessible to people with disabilities, please visit the U.S. Access Board: www.access-board.gov/508.htm.
- Review the Federal Communications Commission's (FCC) fact sheets summarizing the closed captioning and access to emergency information rules at the FCC's Website at <u>http://www.fcc.gov/cgb/consumerfacts/closedcaption.html</u>, and <u>http://www.fcc.gov/cgb/consumerfacts/emergencyvideo.html</u>.

For more information, to request technical assistance, or to report concerns or file a complaint:

Office for Civil Rights and Civil Liberties U.S. Department of Homeland Security crcl@hq.dhs.gov

Office of Equal Rights Federal Emergency Management Agency (FEMA) U.S. Department of Homeland Security CivilRightsOffice@fema.dhs.gov <u>http://www.fema.gov/office-equal-rights</u> (Complaints alleging discrimination by recipients of FEMA financial assistance)

Office of Disability Integration & Coordination Federal Emergency Management Agency (FEMA) U.S. Department of Homeland Security fema-disability-integration-coordination@dhs.gov

Business Continuity Resource Worksheet (Sample)

Resource Category	Resource Details	Normal Quantity				
			24 hours	72 hours	1 week	Later (specify)
Managers						:= *
Staff	Primary site, relocation site and recovery site			ir - r	1 1 2 3 1	22.2.9
Office space						
Office equipment	Furniture, phone, fax, copiers	12	= =	E		
Office technology	Desktops and laptops (with software), printers with connectivity; wireless devices (with email access)		→ - 4		1.5-1	
Vital records, data, information	Location, backups, and media type					1
Production Facilities	Owned, leased, or reciprocal agreement					
Production machinery & Equipment	Especially custom equipment with long replacement time				1 1	
Dies, patterns, molds, etc. for machinery & equipment				<u> </u>		
Raw Materials	Single or sole source suppliers and possible alternates					
Third party services						

Instructions: identify resources required to restore business operations following a disaster. Estimate the resources needed in the days and weeks following the disaster. Also review information technology disaster recovery plan for restoration of hardware and software.

19. CHECKLISTS AND RESOURCES

Checklist for Pre-Event Planning and Post-Disaster Recovery

(Based on FEMA whole-community recovery)

- 1. Identify vulnerable areas and people, businesses who are most at risk in various disaster scenarios. Utilize information on soil and building types, for example, in anticipating earthquake vulnerability.
- 2. Make sure all community groups, businesses and resource organizations understand how the government will respond and where they fit in by establishing roles and relationships
- 3. Understand issues related to access and functional needs and connect with senior and support organizations to participate in all planning.
- 4. Prepare a Community-Based Disaster Response Plan identifying linkages among government responders and the variety of organizations that will be involved in response including medical, shelter, relief, neighborhood, business, social service, religious, school, and others. Tailor the plan to the uniqueness of the community.
- 5. Formalize the relationships with Memoranda of Understanding between the City and each community-based organization. Supporting responders authorized in the adopted Disaster Response Plan become eligible for FEMA reimbursement.
- 6. Plan for flexible administrative structures adaptable to the particulars of the disaster. Keep in mind that new working relationships will need to be formed and that client groups outside city hall will seek to work with staff with whom they are most familiar.
- 7. Emphasize situation analysis and information gathering and dissemination capabilities in the Disaster Response Plan. Situation analysis is the essential building block from which to begin making recovery decisions. Establish information linkages and networks widely throughout the community.
- 8. Prepare mobilization strategies for massive building inspection needs.
- 9. Anticipate how emergency response decisions may affect long-term recovery (e.g., demolition policies). Prepare scenarios with a range of "acceptable risk" choices.
- 10. Establish separations and linkages between policymakers and the Emergency Operations Center. Anticipate how policy matters will be resolved and how information will flow to and from the EOC and the community political leadership.

Checklist for Business Recovery

- 1. Retrofit vulnerable structures. Important! Retrofitting, even in marginal applications, can greatly enhance the recovery potential for an individual property.
- 2. Recognize that short-term survival of the damaged business district is critical to long-term recovery.
- 3. Recognize that strong public/private partnerships will be needed for long-term recovery.
- 4. Encourage private-sector pre-disaster planning for protection and/or redundancy of important business records and documentation.
- 5. Include inventory recovery strategies in pre-event planning
- 6. Formulate a plan and a structure for planning short-term business resumption following the disaster. Include consideration of who should be involved in the planning as well as substantive concerns such as transportation, circulation, alternative business locations, temporary quarters (e.g., pavilions), etc. Make sure to anticipate the resources needed to handle the details such as real estate agents and attorneys.
- 7. Include a long-term recovery planning process and structure in the Community Based Disaster Response Plan. Identify the key players (stakeholders, politicians, officials) who will need to begin planning for recovery during the emergency response phase and keep the list current.
- 8. Establish a tax-deductible business relief fund account through the Chamber of Commerce or other business organization that can accept relief contributions for business. Establish a process for disbursing relief money.
- 9. Identify and become familiar with post-disaster relief programs and sources such as FEMA assistance, Small Business Administration loan programs, etc. Assign responsibilities in advance for public agency and private sector people to pursue recovery assistance immediately following the disaster. Prepare to move quickly while the "opportunity window" is widest.
- 10. Anticipate how ongoing Federal or State economic development assistance programs could be refocused a recovery resources for particular business districts or areas.
- 11. Anticipate how redevelopment powers could be applied in the post-disaster setting, including the potential expansion or reconstituting of existing redevelopment districts.
- 12. Work to minimize vulnerability of content to damage. Content damage can be a major source of loss, even absent structural failure.

Checklist for Housing Recovery

- 1. Emphasize retrofit and mitigation.
- 2. Establish shelter sites and identify areas that could serve as sites for interim housing. Be sure to identify inappropriate temporary sites and put emergency personnel there immediately following a disaster to direct people to the appropriate areas.
- 3. Adopt a policy or ordinance to deal with nonconforming uses.
- 4. Establish a city-sponsored relief fund that can be directed to housing recovery.
- 5. Tailor short- and long-term responses to meet the needs of the people with access and functional needs and anticipate ethnic, language, cultural or other considerations.
- 6. Identify resource and assistance programs in advance that can be activated following the disaster. Do not overlook foundations or philanthropic agencies that would not otherwise be involved in housing.
- 7. Plan ways for existing city housing programs (e.g., rehabilitation) to be refocused following the disaster.
- 8. Work with local non-profit housing agencies to establish post-disaster roles.
- 9. Evaluate local housing market conditions (elasticity) to anticipate how varying levels of need could be addressed.
- 10. Prepare a plan for building permanent streamlining, including field issuance of some types of permits, and how-to-repair information for common damage items such as chimneys.
- 11. Integrate pre-disaster planning for recovery into other ongoing community planning activities. For example, when preparing economic development strategies, include a component for business hazard mitigation, resumption and recovery. Do likewise for neighborhood planning.
- 12. Consider historic preservation needs and strategies in pre-event planning.
- 13. Be practical; avoid a doomsday mentality. Risk reduction is always an achievable goal and all incremental mitigations count.
- 14. Use scenarios to involve the community in risk identification and hazard reduction strategies.
- 15. Keep up with changing technology. Information exchange is the most important aspect of disaster response and recovery and this is where technology is moving the fastest. Use outside resources; learn from others

RESOURCES

Online resources mentioned in the text

- 1. National Response Framework: <u>https://www.fema.gov/pdf/emergency/nrf/nrf-core.pdf</u> (<u>https://bit.ly/1TlxZeu</u>)
- 2. Chief Executive Officer and Emergency Management Director Handbook, the Local Emergency Operations Plans, the Regional Emergency Support Plans, and the State Response Framework, including the National Disaster Recovery Framework. https://www.fema.gov/national-disaster-recovery-framework . (bit.ly/2LZIKLi)
- 3. State of CT Disaster Recovery Framework and ESF-14 <u>https://portal.ct.gov/DEMHS/Emergency-Management/Resources-For-Officials/Planning-For-All-Hazards</u> (<u>https://bit.ly/2WydrsX</u>)
- Those applying the National Disaster Recovery Framework (NDRF) should be aware of statutory and Executive Order obligations involved: <u>https://www.fema.gov/media-library-data/1466014998123-</u> <u>4bec8550930f774269e0c5968b120ba2/National_Disaster_Recovery_Framework2nd.pdf</u>. (https://bit.ly/2vjv1V1)
- LEOP Template and resources: <u>https://portal.ct.gov/DEMHS/Emergency-Management/Resources-For-Officials/Planning-For-All-Hazards/LEOP/Local-Emergency-Operations-Plan-Resources</u> (<u>https://bit.ly/2W6EMSb</u>)
- 6. Notice from the U.S. Department of Homeland Security Office for Civil Rights and Civil Liberties, FEMA Office of Equal Rights, and FEMA Office of Disability Integration & Coordination: <u>https://www.dhs.gov/sites/default/files/publications/notice-nondiscrimination-during-disasters.pdf</u> (<u>https://bit.ly/2M2cVBI</u>)
- Rutgers Mystic Island Voluntary Buyout Health Impact Assessment: Assessing Health Outcomes of Post-Sandy Decision-Making. <u>https://bit.ly/2BXQ6cN2</u>.
- 8. Sustainable Connecticut (<u>https://sustainablect.org</u>). Providing municipalities with a menu of coordinated, voluntary actions to continually become more sustainable. Has resources and tools to assist municipalities in implementing sustainability actions.
- **9.** Dept. of Justice Guidance to State and Local Governments and Other Federally Assisted Recipients Engaged in Emergency Preparedness, Response, Mitigation, and Recovery Activities on Compliance with Title VI of the Civil Rights Act of 1964 https://www.justice.gov/crt/fcs/EmergenciesGuidance#_ftn6 (https://bit.ly/2LVy2ph)
- **10.** State of CT Local Emergency Management Director & Municipal Official Handbook
- **11.** <u>http://www.ct.gov/demhs/lib/demhs/ceo_emd/demhs_emd_ceo_handbook_2014.pdf</u> (<u>https://bit.ly/2LXnnqP</u>)
- Reference to National Preparedness Goal 2: https://www.fema.gov/media-library-data/1443799615171-

2aae90be55041740f97e8532fc680d40/National Preparedness Goal 2nd Edition.pdf (https://bit.ly/2nKSdHk)

- **13.** For more information on setting up a MARC, please review the following: https://www.preparecenter.org/resources/multi-agency-resource-center-marc-planningresource (https://bit.ly/2M5muzA)
- 14. FEMA's Disaster Case Management Program (DCMP) Guidance Manual http://www.hsdl.org/?view&did=732994 (https://bit.ly/20gvM9k)
- 15. National VOAD Case Management Committee Guidance (http://www.nvoad.org/wp-content/uploads/dlm uploads/2014/04/dcm guidelines - final - 2012 - feb.pdf) (https://bit.ly/2C0J8p0)
- 16. Homeland Security National Preparedness Goal: https://www.fema.gov/media-library-data/1443799615171-2aae90be55041740f97e8532fc680d40/National_Preparedness_Goal_2nd_Edition.pdf (https://bit.ly/2nKSdHk)
- **17.** Community-based home repair program: HomeFront Program: www.homefrontprogram.org
- **18.** World Renew, international disaster recovery organization: https://worldrenew.net
- **19.** Operation Hope, online toolkit for assessing personal disaster resiliency: http://www.njvoad.org/wp-content/uploads/2017/02/PDPG-Full-English-Color-1.pdf (https://bit.ly/2wxCBwx)
- **20.** United Way's ALICE survey: https://alice.ctunitedway.org/files/2016/01/HousingBudget-600x491.png (https://bit.ly/2Mew18k)
- 21. The Rand Corporation report: "The Nongovernmental Sector in Disaster Resilience" (https://bit.ly/2LekzV5)
- 22. The "Citizen Corps Program Manual" on the DESPP/DEMHS website. https://portal.ct.gov/DEMHS/Emergency-Management/Resources-For-Officials/Citizen-Corps-Program (https://bit.ly/2JrjUIM)
- 23. FEMA's Hazard Mitigation Grant Program (https://www.fema.gov/hazard-mitigation-grantprogram) (https://bit.ly/1j14PHC)
- 24. FEMA Multi-Family Lease and Repair Program (MLRP): (https://bit.ly/2NqCOse)
- 25. Notice from the U.S. Department of Homeland Security Office for Civil Rights and Civil Liberties, FEMA Office of Equal Rights, and FEMA Office of Disability Integration & Coordination https://www.dhs.gov/sites/default/files/publications/notice-nondiscrimination-during-disasters.pdf (https://bit.ly/2M2cVBI)
- 26. Dept. of Justice Guidance to State and Local Governments and Other Federally Assisted Recipients Engaged in Emergency Preparedness, Response, Mitigation, and Recovery Activities on Compliance with Title VI of the Civil Rights Act of 1964

https://www.justice.gov/crt/fcs/EmergenciesGuidance# ftn6 (https://bit.ly/2LVy2ph)

Additional Resources:

- Robert T. Stafford Disaster Relief and Emergency Assistance Act (Stafford Act), as amended
- Post-Katrina Emergency Management Reform Act
- Rehabilitation Act of 1973, as amended
- Americans with Disabilities Act (ADA), as amended 2008
- Fair Housing Act of 1968, as amended
- Architectural Barriers Act of 1968
- Communications Act of 1934, as amended
- Individuals with Disabilities Education Act (IDEA) of 1975, as amended
- Title VI of the Civil Rights Act of 1964, as amended
- The Age Discrimination Act of 1975, as amended
- Executive Order 12898 (February 11, 1994), Federal Actions to Address Environmental Justice in Minority Populations and Low-Income Populations
- Executive Order 13166 (August 11, 2000), Improving Access to Services for Persons with Limited English Proficiency

Executive Order 13347 (July 22, 2004), — Individuals with Disabilities in Emergency Preparedness.

PREPARING FOR LONG-TERM DISASTER RECOVERY

INDEX of TOPICS

Α

American Red Cross, 4 Assistance Centers, 21

В

Business Revitalization, 40 Businesses Active in Disaster Response, 61

С

Calculating Flood Risk, 81 Capacity Building (CPCB) Working Group, 81 Case Management Advisory Group, 28 Challenges: as a result of expedited declaration during Sandy, 5; Contractors and Rebuilding, 12; List of Key Recovery Challenges Post-Sandy, 13; Need for Rental Assistance, 12; with Navigating Federal Programs, 10; with Postdisaster Volunteer Deployment, 11 Checklists: for Business Recovery, 113; for Housing Recovery, 114; for Pre-Event Planning and Post-Disaster Recovery, 112 Chronic Health Conditions, 56 Client Recovery Planning, 65 Community Competence, 50 Community Rating System, 82 **Complexity of Disaster Assistance** Programs and Funds, 10 CT RISES. 4 CT VOAD, 3

D

DCM and Client Unmet Needs, 64 DCM-LTRG Partnership, 27 Demand on Municipal services, 7 Disaster Ordinance / Regulations, 29 Donations Management, 37

Ε

Economic Capital, 50 Economic Recovery Working Group, 81

F

Faith-based and Non-Governmental Organizations, 35 FEMA: Acquisition Process, 73; Acquisition Programs, 73; CDBG-DR Acquisition, 74; CDBG-DR and Owner-Occupied Rehabilitation and Rebuilding. 70; Flood Insurance Coverage, 79; Hazard Mitigation Grant Program (HMGP), 70; Housing Portal, 75; Individual Assistance, 68; Public Assistance, 69 Flood Insurance Costs. 82 Floodplain Mapping, 81 Fraud Checklist, 33 Functional Needs, 4

G

Guidelines Toward Developing a Pre-disaster Plan, 40

Η

Hazard Mitigation Grant Program (HMGP), 10 Historic Preservation Office, 75

I

Increasing Social Capital, 49 Information Gathering and Sharing, 66

Κ

Key Steps for Municipalities to Build Resiliency, 14

L

Land Use Departments, 29

Local and Regional Recovery Committees, 8 Local Contractors and Builders, 32 Local Economic Development Agencies, 39 Local Emergency Operations Plan (LEOP), 2 Local Recovery Coordinator, 15 Local Recovery Coordinators, 8 Long-term recovery, 1

Μ

Mold and Standing Water, 32 Multi-Agency Resource Center (MARC), 21

Ν

National Response Framework (NRF), 2 Natural Capital and Hazard Reduction, 49

Ρ

Partner Agencies, 66 Permits and Ordinances, 29 Pets, 56

R

Registering with FEMA, 24 **Residential Repair and** Construction, 31 Resiliency: ALICE survey, 57; Building Resilient Communities, 61; Children and Single-Parent Households, 56; Hallmarks of Resilient Communities, 48; Individual and Family Vulnerabilities, 53; Individual Resiliency and Self-Assessment, 51; Low to Moderate Income Populations, 57; Planning for Vulnerable Populations, 53; Risk Assessments, 48; Self-Assessment Guide, 52

PREPARING FOR LONG-TERM DISASTER RECOVERY

S

Sandy Residents and Case Management, 6 SBA Disaster Loans, 68 Short-term recovery., 1 Stafford Act, 63 State and Federal Disaster Resources, 75 State of Connecticut Disaster Recovery Framework, 3 State Response Framework (SRF), 2

Т

The State Long-Term Recovery

Committee (SLTRC), 2

Tax Relief, 77

U

V

United Way 2-1-1, 3

Volunteer Identification and Capacity Building, 35 Volunteer Recruitment and Management, 34 CT Rises prepared this guide and toolkit to provide guidance to local and regional Recovery Coordinators in the State of Connecticut. The goal of this supplement to the Local Emergency Management Director and Municipal Official Handbook is to provide insight into the consequences of disaster and guidance to prepare for future disasters. It is intended to do the following:

- Provide an overview and analysis of Superstorm Sandy response and recovery efforts.
- Provide best practices, lessons learned and recommendations based on the response to Superstorm Sandy.
- Provide Local and Regional Recovery Coordinators with a community-based framework for recovery.
- Report on innovative national disaster recovery tools and programs.
- Share stories of recovery and the impact on people and programs.





Funding for this guidebook was provided by the United States Department of Housing and Urban Development (HUD), through the Community Development Block Grant Disaster Recovery (CDBG-DR) Program administered by the State of Connecticut Department of Housing (DOH). Grant: B-13-DS-09-0001

Ned Lamont, Governor

Seila Mosquera-Bruno, Commissioner of Housing Hermia Delaire, Programs Manager, CDBG-DR