COVID-19 Update May 29, 2020

As of **May 28, 2020, at 8:30 PM**, the total number of laboratory-confirmed and probable cases of COVID-19 reported among Connecticut residents is **41762**. Five hundred seventy-seven patients are currently hospitalized with laboratory-confirmed COVID-19. There have been **3868** COVID-19-associated deaths.

Day-to-day changes reflect newly reported cases, deaths, and tests that occurred over the last several days to week. All data in this report are preliminary; data for previous dates will be updated as new reports are received and data errors are corrected. Hospitalization data were collected by the Connecticut Hospital Association. Deaths* reported to either the OCME or DPH are included in the daily COVID-19 update.

*For public health surveillance, COVID-19-associated deaths include persons who tested positive for the virus that causes COVID-19 disease around the time of death (confirmed) and persons whose death certificate lists COVID-19 disease as a cause of death or a significant condition contributing to death (probable).

| Overall Summary | Total | otal Change Since Yesterday | |
|---|--------|-----------------------------|--|
| COVID-19 Cases | 41762 | +203 | |
| COVID-19-Associated Deaths | 3868 | +42 | |
| Patients Currently Hospitalized with COVID-19 | 577 | -71 | |
| COVID-19 PCR Tests Reported | 241393 | +5868 | |

COVID-19 Cases and Associated Deaths by County of Residence

As of 05/28/20 8:30pm. Includes patients tested at the State Public Health Laboratory, hospital, and commercial laboratories.

| County | COVID-19 Cases | COVID-19-Associated Deaths | |
|----------------------------|----------------|----------------------------|--|
| Fairfield County | 15409 | 1257 | |
| Hartford County | 10146 | 1222 | |
| Litchfield County | 1375 | 130 | |
| Middlesex County | 1090 | 146 | |
| New Haven County | 11241 | 957 | |
| New London County | 1068 | 85 | |
| Tolland County | 827 | 57 | |
| Windham County | 380 | 14 | |
| Pending address validation | 226 | 0 | |
| Total | 41762 | 3868 | |

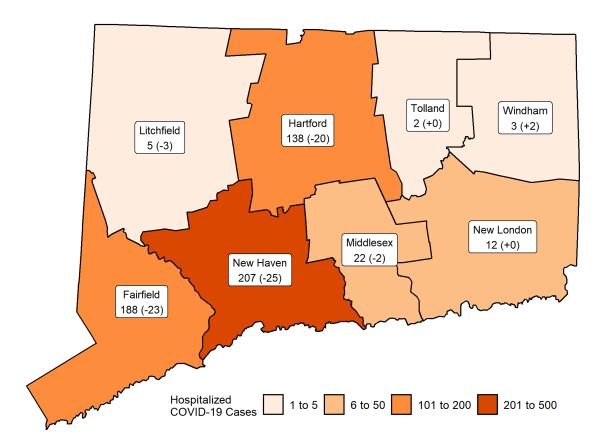
<u>National COVID-19 statistics</u> and information about <u>preventing spread of COVID-19</u> are available from the Centers for Disease Control and Prevention.

Hospitalization Surveillance

The map below shows the number of patients currently hospitalized with laboratory-confirmed COVID-19 by county based on data collected by the Connecticut Hospital Association. The distribution is by location of hospital, not patient residence. The labels indicate the number of patients currently hospitalized with the change since yesterday in parentheses.

Patients Currently Hospitalized by Connecticut County

Distribution by location of hospital not patient residence. Data from the Connecticut Hospital Association.



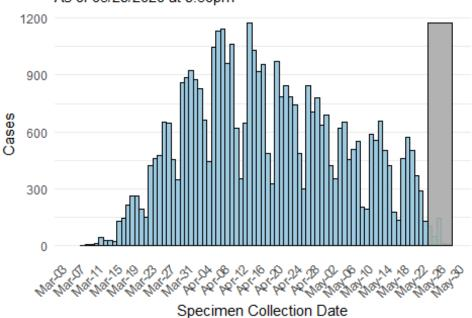
More information about hospitalized cases of COVID-19 in New Haven and Middlesex Counties is available from COVID-NET.

Characteristics of COVID-19 Cases and Associated Deaths

Test results may be reported several days after the result. Data are incomplete for most recent dates shaded in grey. Data from previous dates are routinely updated.

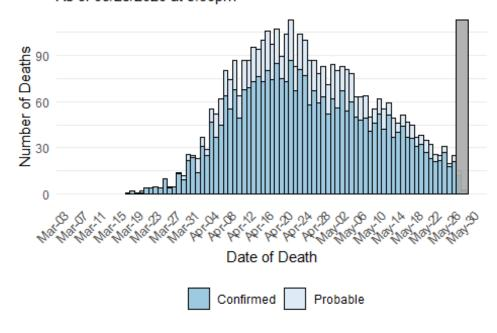
Number of COVID-19 Cases by Date of Specimen Collection

As of 05/28/2020 at 8:30pm



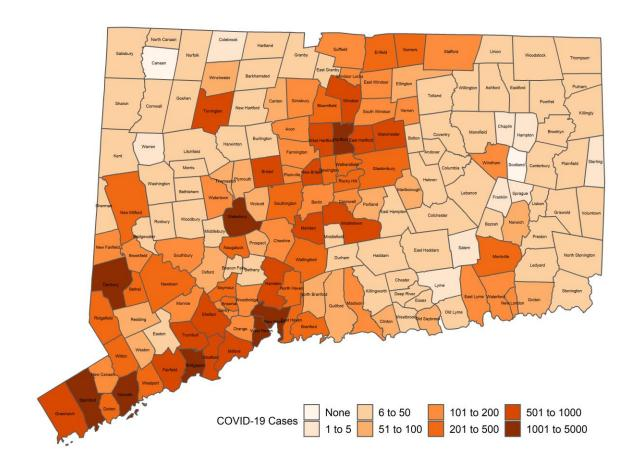
Number of COVID-19-Associated Deaths by Date of Death

As of 05/28/2020 at 8:30pm



Connecticut Towns with Confirmed Cases of COVID-19

Map does not include 226 cases pending address validation



APPENDIX A. Towns with Confirmed Cases of COVID-19

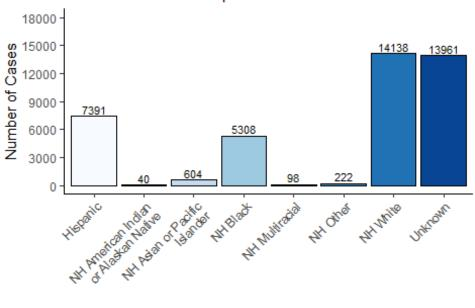
Table does not include 226 cases pending address validation

| Town | Cases | Town | Cases | Town | Cases |
|---------------|----------------|---------------------------|------------|------------------------|-------|
| Andover | 10 | Griswold | 22 | Prospect | 53 |
| Ansonia | 256 | Groton | 88 | Putnam | 27 |
| Ashford | 15 | Guilford | 94 | Redding | 70 |
| Avon | 116 | Haddam | 28 | Ridgefield | 203 |
| Barkhamsted | 26 | Hamden | 938 | Rocky Hill | 380 |
| Beacon Falls | 45 | Hampton | 2 | Roxbury | 7 |
| Berlin | 150 | Hartford | 2231 | Salem | 4 |
| Bethany | 32 | Hartland | 6 | Salisbury | 11 |
| Bethel | 246 | Harwinton | 27 | Scotland | 0 |
| Bethlehem | 12 | Hebron | 22 | Seymour | 224 |
| Bloomfield | 476 | Kent | 7 | Sharon | 15 |
| Bolton | 23 | Killingly | 28 | Shelton | 573 |
| Bozrah | 7 | Killingworth | 14 | Sherman | 14 |
| Branford | 327 | Lebanon | 23 | Simsbury | 109 |
| | | | | • | 285 |
| Bridgeport | 3285 | Ledyard | 19 | Somers | |
| Bridgewater | 6 | Lisbon | 9 | South Windsor | 141 |
| Bristol | 547 | Litchfield | 36 | Southbury | 168 |
| Brookfield | 153 | Lyme | 2 | Southington | 309 |
| Brooklyn | 22 | Madison | 137 | Sprague | 4 |
| Burlington | 23 | Manchester | 638 | Stafford | 101 |
| Canaan | 0 | Mansfield | 28 | Stamford | 3088 |
| Canterbury | 11 | Marlborough | 73 | Sterling | 2 |
| Canton | 83 | Meriden | 760 | Stonington | 31 |
| Chaplin | 3 | Middlebury | 44 | Stratford | 783 |
| Cheshire | 179 | Middlefield | 18 | Suffield | 114 |
| Chester | 46 | Middletown | 543 | Thomaston | 54 |
| Clinton | 52 | Milford | 619 | Thompson | 32 |
| Colchester | 36 | Monroe | 104 | Tolland | 46 |
| Colebrook | 2 | Montville | 252 | Torrington | 511 |
| Columbia | 21 | Morris | 14 | Trumbull | 512 |
| Cornwall | 6 | Naugatuck | 364 | Union | 6 |
| Coventry | 40 | New Britain | 942 | Vernon | 175 |
| Cromwell | 112 | New Canaan | 165 | Voluntown | 9 |
| Danbury | 1767 | New Fairfield | 106 | Wallingford | 440 |
| Darien | 205 | New Hartford | 25 | Warren | 4 |
| Deep River | 9 | New Haven | 2419 | Washington | 19 |
| • | | | | • | |
| Derby | 149 31 | New London New Milford | 135 266 | Waterbury Waterford | 1849 |
| Durham | | | | | 155 |
| East Granby | 9 | Newington | 345 | Watertown | 142 |
| East Haddam | 16 | Newtown | 213 | West Hartford | 585 |
| East Hampton | 42 | Norfolk | 11 | West Haven | 1023 |
| East Hartford | 785 | North Branford | 80 | Westbrook | 28 |
| East Haven | 387 | North Canaan | 6 | Weston | 62 |
| East Lyme | 139 | North Haven | 239 | Westport | 286 |
| East Windsor | 145 | North Stonington | 12 | Wethersfield | 247 |
| Eastford | 8 | Norwalk | 1981 | Willington | 12 |
| Easton | 30 | Norwich | 89 | Wilton | 201 |
| Ellington | 58 | Old Lyme | 15 | Winchester | 51 |
| Enfield | 415 | Old Saybrook | 68 | Windham | 172 |
| Essex | 22 | Orange | 113 | Windsor | 542 |
| Fairfield | 588 | Oxford | 76 | Windsor Locks | 110 |
| Farmington | 194 | Plainfield | 31 | Wolcott | 98 |
| Franklin | 4 | Plainville | 139 | Woodbridge | 128 |
| | | | 68 | Woodbury | 41 |
| | 27 <i>2</i> | Pivmouth | ממ | | 41 |
| Glastonbury | 272 8 | Plymouth Pomfret | | , | |
| | 272 8 20 | Pomfret Portland | 14 61 | Woodstock | 13 |

APPENDIX B. The following graphs show the number of cases and deaths by race and ethnicity. Categories are mutually exclusive. The category "multiracial" includes people who answered 'yes' to more than one race category. Counts may not add up to total case counts as data on race and ethnicity may be missing. NH=Non-Hispanic

Number of COVID-19 Cases by Race\Ethnicity

As of 05/28/2020 at 8:30pm



Number of COVID-19-Associated Deaths by Race\Ethnicity

As of 05/28/2020 at 8:30pm

