COVID-19 Update May 25, 2020

As of **May 24, 2020, at 8:30 PM**, a total of **40873** cases of COVID-19 have been reported among Connecticut residents. **Seven hundred six** patients are currently hospitalized with laboratory-confirmed COVID-19. There have been **3742** COVID-19-associated deaths.

Day-to-day changes reflect newly reported cases, deaths, and tests that occurred over the last several days to week. All data in this report are preliminary; data for previous dates will be updated as new reports are received and data errors are corrected. Hospitalization data were collected by the Connecticut Hospital Association. Deaths* reported to either the OCME or DPH are included in the daily COVID-19 update.

*For public health surveillance, COVID-19-associated deaths include persons who tested positive for the virus that causes COVID-19 disease around the time of death (confirmed) and persons whose death certificate lists COVID-19 disease as a cause of death or a significant condition contributing to death (probable).

Overall Summary	Total	Change Since Yesterday
COVID-19 Cases	40873	+405
COVID-19-Associated Deaths	3742	+49
Patients Currently Hospitalized with COVID-19	706	+5
COVID-19 PCR Tests Reported	221726	+7590

COVID-19 Cases and Associated Deaths by County of Residence

As of 05/24/20 8:30pm. Includes patients tested at the State Public Health Laboratory, hospital, and commercial laboratories.

County	COVID-19 Cases	COVID-19-Associated Deaths
Fairfield County	15213	1221
Hartford County	9841	1187
Litchfield County	1346	126
Middlesex County	1012	138
New Haven County	11017	922
New London County	1043	78
Tolland County	812	56
Windham County	365	14
Pending address validation	224	0
Total	40873	3742

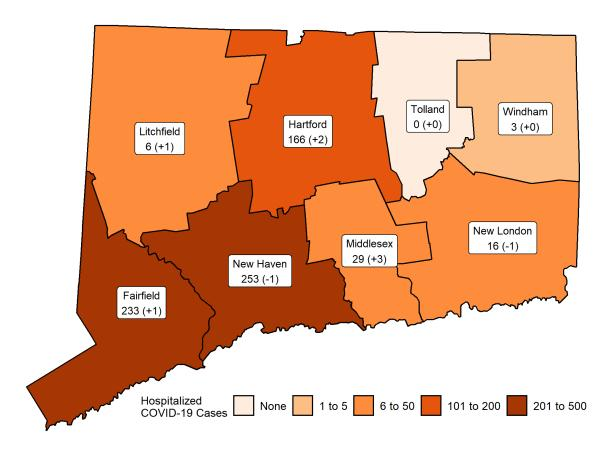
<u>National COVID-19 statistics</u> and information about <u>preventing spread of COVID-19</u> are available from the Centers for Disease Control and Prevention.

Hospitalization Surveillance

The map below shows the number of patients currently hospitalized with laboratory-confirmed COVID-19 by county based on data collected by the Connecticut Hospital Association. The distribution is by location of hospital, not patient residence. The labels indicate the number of patients currently hospitalized with the change since yesterday in parentheses.

Patients Currently Hospitalized by Connecticut County

Distribution by location of hospital not patient residence. Data from the Connecticut Hospital Association.



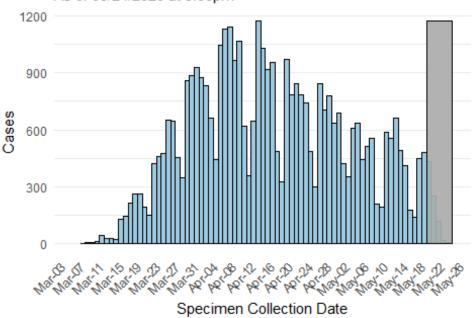
More information about hospitalized cases of COVID-19 in New Haven and Middlesex Counties is available from COVID-NET.

Characteristics of COVID-19 Cases and Associated Deaths

Test results may be reported several days after the result. Data are incomplete for most recent dates shaded in grey. Data from previous dates are routinely updated.

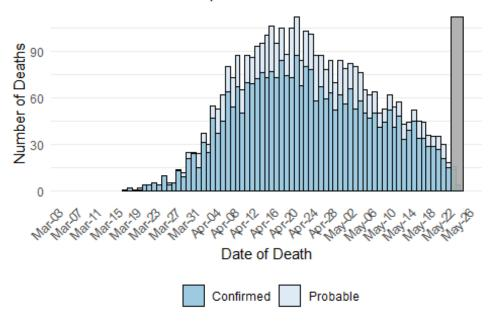
Number of COVID-19 Cases by Date of Specimen Collection

As of 05/24/2020 at 8:30pm



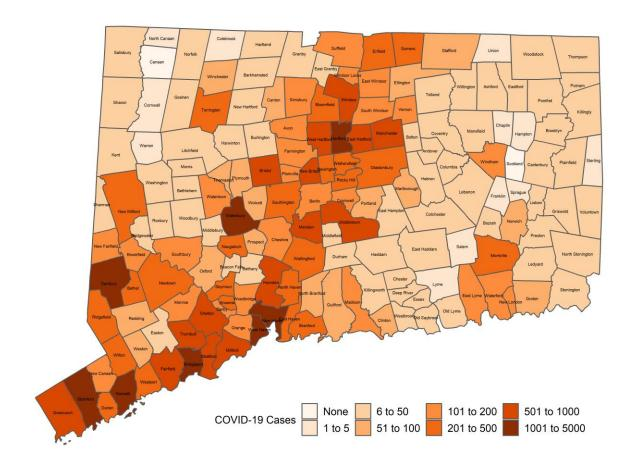
Number of COVID-19-Associated Deaths by Date of Death

As of 05/24/2020 at 8:30pm



Connecticut Towns with Confirmed Cases of COVID-19

Map does not include 224 cases pending address validation



APPENDIX A. Towns with Confirmed Cases of COVID-19

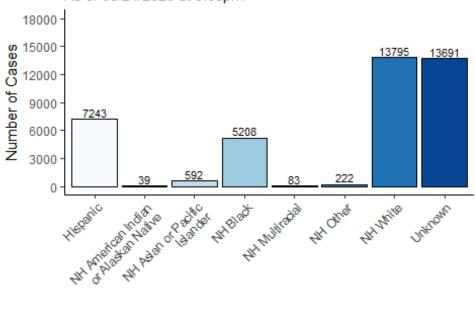
Table does not include 224 cases pending address validation

Town	Cases	Town	Cases	Town	Cases
Andover	10	Griswold	23	Prospect	53
Ansonia	255	Groton	87	Putnam	26
Ashford	15	Guilford	94	Redding	70
Avon	106	Haddam	25	Ridgefield	205
Barkhamsted	26	Hamden	919	Rocky Hill	375
Beacon Falls	45	Hampton	2	Roxbury	7
Berlin	149	Hartford	2155	Salem	4
Bethany	32	Hartland	6	Salisbury	11
Bethel	247	Harwinton	28	Scotland	0
Bethlehem	10	Hebron	22	Seymour	214
Bloomfield	470	Kent	7	Sharon	16
Bolton	23	Killingly	27	Shelton	563
Bozrah	7	Killingworth	13	Sherman	14
Branford	319	Lebanon	24	Simsbury	109
Bridgeport	3230	Ledyard	19	Somers	281
Bridgewater	6	Lisbon	6	South Windsor	136
•	521	Litchfield			
Bristol Brookfield			38	Southbury	163
Brookfield	155	Lyme	3	Southington	296
Brooklyn	21	Madison	135	Sprague	4
Burlington	21	Manchester	613	Stafford	97
Canaan	0	Mansfield	27	Stamford	3075
Canterbury	11	Marlborough	61	Sterling	2
Canton	79	Meriden	737	Stonington	31
Chaplin	3	Middlebury	44	Stratford	761
Cheshire	172	Middlefield	15	Suffield	112
Chester	47	Middletown	527	Thomaston	53
Clinton	51	Milford	618	Thompson	30
Colchester	34	Monroe	103	Tolland	47
Colebrook	2	Montville	242	Torrington	489
Columbia	21	Morris	15	Trumbull	504
Cornwall	4	Naugatuck	351	Union	4
Coventry	38	New Britain	915	Vernon	173
Cromwell	106	New Canaan	166	Voluntown	9
Danbury	1710	New Fairfield	107	Wallingford	421
Darien	202	New Hartford	24	Warren	4
Deep River	8	New Haven	2352	Washington	21
Derby	143	New London	138	Waterbury	1822
Durham	29	New Milford	263	Waterford	151
East Granby	8	Newington	338	Watertown	137
East Haddam	12	Newtown	210	West Hartford	574
East Hampton	41	Norfolk	11	West Haven	1020
East Hartford	764	North Branford	80	Westbrook	24
East Haven	386	North Canaan	5	Weston	62
East Lyme	129	North Haven	232	Westport	284
,				•	
East Windsor	140	North Stonington	10	Wethersfield	239
Eastford	8	Norwalk	1969	Willington	12
Easton	31	Norwich	89	Wilton	201
Ellington	57	Old Lyme	18	Winchester	52
Enfield	409	Old Saybrook	33	Windham	164
Essex	23	Orange	112	Windsor	529
Fairfield	570	Oxford	76	Windsor Locks	102
Farmington	192	Plainfield	30	Wolcott	96
Franklin	3	Plainville	137	Woodbridge	126
Glastonbury	264	Plymouth	68	Woodbury	41
Goshen	8	Pomfret	13	Woodstock	13
Granby	21	Portland	58		
Greenwich	774	Preston	12		

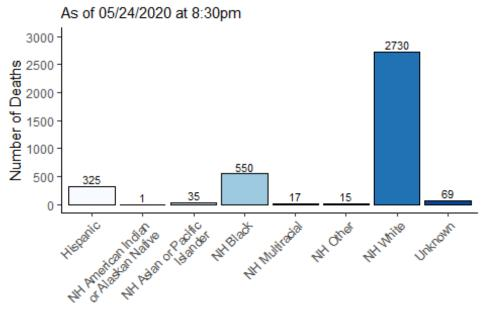
APPENDIX B. The following graphs show the number of cases and deaths by race and ethnicity. Categories are mutually exclusive. The category "multiracial" includes people who answered 'yes' to more than one race category. Counts may not add up to total case counts as data on race and ethnicity may be missing. NH=Non-Hispanic

Number of COVID-19 Cases by Race\Ethnicity

As of 05/24/2020 at 8:30pm

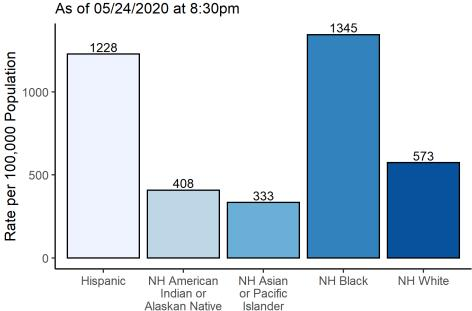


Number of COVID-19-Associated Deaths by Race\Ethnicity



The following graphs show the number of cases and deaths per 100,000 population by race and ethnicity. Population estimate from: <u>DPH Population Statistics.</u> Categories are mutually exclusive. The category "multiracial" includes people who answered 'yes' to more than one race category. Counts may not add up to total case counts as data on race and ethnicity may be missing. NH=Non-Hispanic





Rate of COVID-19-Associated Deaths by Race\Ethnicity

