COVID-19 Update May 08, 2020

As of **May 07, 2020, at 8:30 PM**, a total of **32411** cases of COVID-19 have been reported among Connecticut residents. **One thousand three hundred thirty-six** patients are currently hospitalized with laboratory-confirmed COVID-19. There have been **2874** COVID-19-associated deaths.

Day-to-day changes reflect newly reported cases, deaths, and tests that occurred over the last several days to week. All data in this report are preliminary; data for previous dates will be updated as new reports are received and data errors are corrected. Hospitalization data were collected by the Connecticut Hospital Association. Deaths* reported to either the OCME or DPH are included in the daily COVID-19 update.

*For public health surveillance, COVID-19-associated deaths include persons who tested positive for COVID-19 around the time of death (confirmed) and persons whose death certificate lists COVID-19 disease as a cause of death or a significant condition contributing to death (probable).

Overall Summary	Total	Change Since Yesterday
COVID-19 Cases	32411	+627
COVID-19-Associated Deaths	2874	+77
Patients Currently Hospitalized with COVID-19	1336	-49
COVID-19 Tests Reported	120541	+4367

COVID-19 Cases and Associated Deaths by County of Residence

As of 05/07/20 8:30pm. Includes patients tested at the State Public Health Laboratory, hospital, and commercial laboratories.

County	COVID-19 Cases	COVID-19-Associated Deaths 1006	
Fairfield County	12879		
Hartford County	6904	884	
Litchfield County	1130	103	
Middlesex County	775	108	
New Haven County	8887	669	
New London County	755	50	
Tolland County	530	46	
Windham County	249	5	
Pending address validation	302	3	
Total	32411	2874	

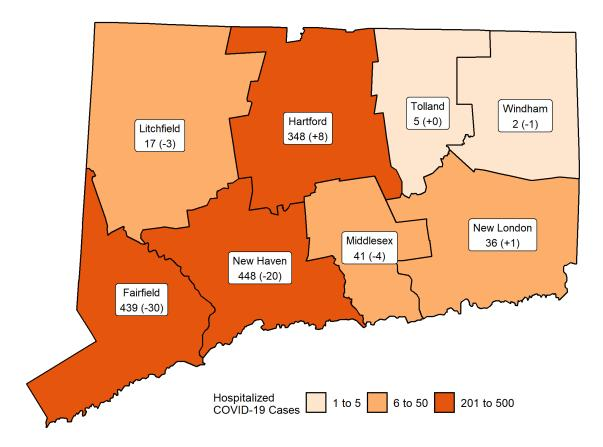
<u>National COVID-19 statistics</u> and information about <u>preventing spread of COVID-19</u> are available from the Centers for Disease Control and Prevention.

Hospitalization Surveillance

The map below shows the number of patients currently hospitalized with laboratory-confirmed COVID-19 by county based on data collected by the Connecticut Hospital Association. The distribution is by location of hospital, not patient residence. The labels indicate the number of patients currently hospitalized with the change since yesterday in parentheses.

Patients Currently Hospitalized by Connecticut County

Distribution by location of hospital not patient residence. Data from the Connecticut Hospital Association.



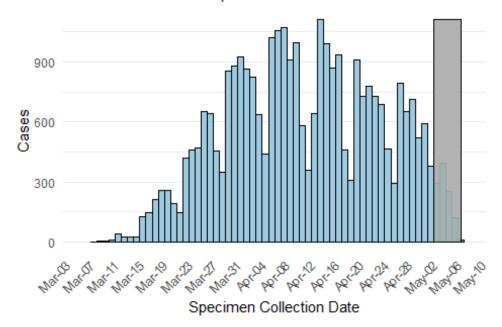
More information about hospitalized cases of COVID-19 in New Haven and Middlesex Counties is available from COVID-NET.

Characteristics of COVID-19 Cases and Associated Deaths

Test results may be reported several days after the result. Data are incomplete for most recent dates shaded in grey. Data from previous dates are routinely updated.

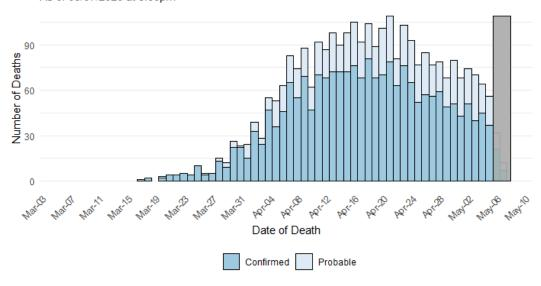
Number of COVID-19 Cases by Date of Specimen Collection

As of 05/07/2020 at 8:30pm



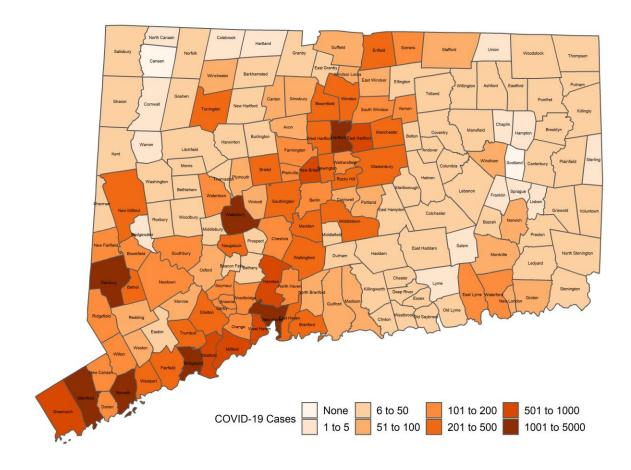
Number of COVID-19-Associated Deaths by Date of Death

As of 05/07/2020 at 8:30pm



Connecticut Towns with Confirmed Cases of COVID-19

Map does not include 302 cases pending address validation



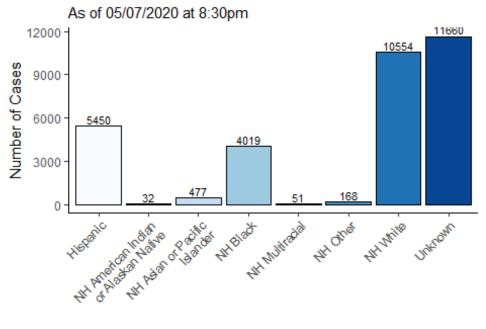
APPENDIX A. Towns with Confirmed Cases of COVID-19

Table does not include 302 cases pending address validation

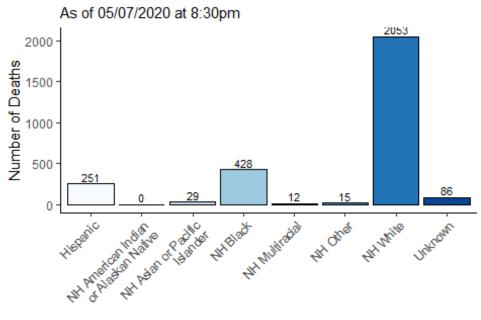
Town	Cases	Town	Cases	Town	Cases
Andover	6	Griswold	19	Prospect	41
Ansonia	198	Groton	91	Putnam	17
Ashford	12	Guilford	82	Redding	60
Avon	64	Haddam	24	Ridgefield	187
Barkhamsted	19	Hamden	758	Rocky Hill	272
Beacon Falls	43	Hampton	1	Roxbury	6
Berlin	127	Hartford	1384	Salem	3
Bethany	26	Hartland	5	Salisbury	9
Bethel	204	Harwinton	26	Scotland	0
Bethlehem	9	Hebron	17	Seymour	183
Bloomfield	314	Kent	7	Sharon	14
Bolton	15	Killingly	22	Shelton	472
Bozrah	7	Killingworth	13	Sherman	12
Branford	, 277	Lebanon	16	Simsbury	83
Bridgeport	2341	Ledyard	16	Somers	110
Bridgewater	5	Lisbon	5	South Windsor	110
•	426				
Bristol Brookfield		Litchfield	30	Southbury	149 210
Brookfield	138	Lyme	2	Southington	210
Brooklyn	15	Madison	100	Sprague	3
Burlington	19	Manchester	421	Stafford	84
Canaan	0	Mansfield	23	Stamford	2855
Canterbury	11	Marlborough	42	Sterling	2
Canton	67	Meriden	472	Stonington	30
Chaplin	2	Middlebury	36	Stratford	639
Cheshire	149	Middlefield	14	Suffield	93
Chester	41	Middletown	381	Thomaston	44
Clinton	33	Milford	521	Thompson	21
Colchester	23	Monroe	88	Tolland	38
Colebrook	2	Montville	96	Torrington	401
Columbia	14	Morris	16	Trumbull	427
Cornwall	4	Naugatuck	231	Union	2
Coventry	28	New Britain	619	Vernon	145
Cromwell	84	New Canaan	148	Voluntown	7
Danbury	1483	New Fairfield	105	Wallingford	333
Darien	193	New Hartford	22	Warren	4
Deep River	7	New Haven	1884	Washington	18
Derby	118	New London	100	Waterbury	1486
Durham	25	New Milford	222	Waterford	137
East Granby	7	Newington	237	Watertown	110
East Haddam	11	Newtown	140	West Hartford	357
East Hampton	35	Norfolk	8	West Haven	842
East Hartford	530	North Branford	64	Westbrook	18
East Haven	332	North Canaan	5	Weston	62
East Lyme	109	North Haven	192	Westport	258
East Windsor	64	North Stonington	8	Wethersfield	180
Eastford	7	Norwalk	1701	Willington	6
Easton	28	Norwich	58	Wilton	166
Ellington	28 42	Old Lyme	56 15	Winchester	51
Enfield		Old Lyme Old Saybrook			92
	335	,	23	Windsan	
Essex	15	Orange	104	Windsor	360
Fairfield	458	Oxford	70	Windsor Locks	74
Farmington	163	Plainfield	26	Wolcott	90
Franklin	2	Plainville	114	Woodbridge	106
Glastonbury	211	Plymouth	53	Woodbury	37
Goshen	8	Pomfret	10	Woodstock	11
Granby	16	Portland	51		
Greenwich	714	Preston	8		

APPENDIX B. The following graphs show the number of cases and deaths by race and ethnicity. Categories are mutually exclusive. The category "multiracial" includes people who answered 'yes' to more than one race category. Counts may not add up to total case counts as data on race and ethnicity may be missing. NH=Non-Hispanic

Number of COVID-19 Cases by Race\Ethnicity

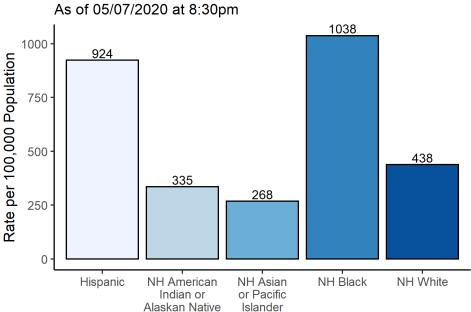


Number of COVID-19-Associated Deaths by Race\Ethnicity



The following graphs show the number of cases and deaths per 100,000 population by race and ethnicity. Population estimate from: <u>DPH Population Statistics</u>. Categories are mutually exclusive. The category "multiracial" includes people who answered 'yes' to more than one race category. Counts may not add up to total case counts as data on race and ethnicity may be missing. NH=Non-Hispanic

Rate of COVID-19 Cases by Race\Ethnicity



Rate of COVID-19-Associated Deaths by Race\Ethnicity

