COVID-19 Update April 19, 2020

As of **April 19, 2020**, a total of **17962** laboratory-confirmed cases of COVID-19 have been reported among Connecticut residents (Figure 1). **One thousand nine hundred one** patients are currently hospitalized. There have been **1127** COVID-19-associated deaths.

Day-to-day changes reflect newly reported cases, deaths, and tests that occurred over the last several days to week. All data in this report are preliminary; data for previous dates will be updated as new reports are received and data errors are corrected. Hospitalization data were collected by the Connecticut Hospital Association. Deaths* reported to either the OCME or DPH are included in the daily COVID-19 update.

*COVID-19-associated deaths include persons who tested positive for COVID-19 around the time of death and persons who were not tested for COVID-19 whose death certificate lists COVID-19 disease as a cause of death or a significant condition contributing to death.

| Overall Summary | Total Change Since Yesterday | |
|---|------------------------------|-------|
| Laboratory-Confirmed COVID-19 Cases | 17962 | +412 |
| COVID-19-Associated Deaths | 1127 | +41 |
| Patients Currently Hospitalized with COVID-19 | 1901 | -37 |
| Patients tested for COVID-19 | 59759 | +1546 |

COVID-19 Cases and Associated Deaths by County of Residence

As of 04/19/20 12:30pm. Includes patients tested at the State Public Health Laboratory, hospital, and commercial laboratories.

| County | Laboratory-Confirmed COVID-19 Cases | COVID-19-Associated Deaths 447 | |
|----------------------------|-------------------------------------|--------------------------------------|--|
| Fairfield County | 7434 | | |
| Hartford County | 3351 | 295 | |
| Litchfield County | 600 | 48 | |
| Middlesex County | 462 | 40 | |
| New Haven County | 4871 | 257 | |
| New London County | 339 | 10 | |
| Tolland County | 276 | 24 | |
| Windham County | 100 | 2 | |
| Pending address validation | 529 | 4 | |
| Total | 17962 | 1127 | |

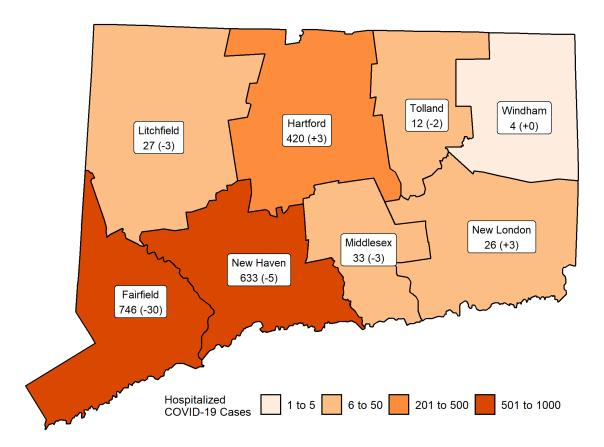
<u>National COVID-19 statistics</u> and information about <u>preventing spread of COVID-19</u> are available from the Centers for Disease Control and Prevention.

Hospitalization Surveillance

The map below shows the number of patients currently hospitalized with laboratory-confirmed COVID-19 by county based on data collected by the Connecticut Hospital Association. The distribution is by location of hospital, not patient residence. The labels indicate the number of patients currently hospitalized with the change since yesterday in parentheses.

Patients Currently Hospitalized by Connecticut County

Distribution by location of hospital not patient residence. Data from the Connecticut Hospital Association.



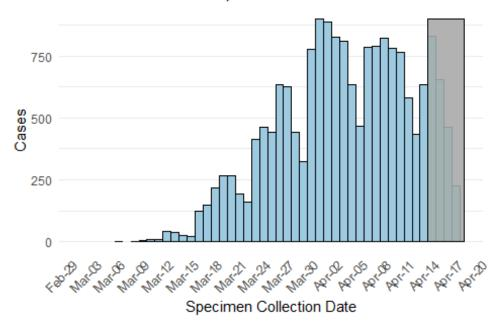
More information about hospitalized cases of COVID-19 in New Haven and Middlesex Counties is available from COVID-NET.

Characteristics of Laboratory-Confirmed COVID-19 Cases and Associated Deaths

Test results may be reported several days after the result. Data are incomplete for most recent dates shaded in grey. Data from previous dates are routinely updated.

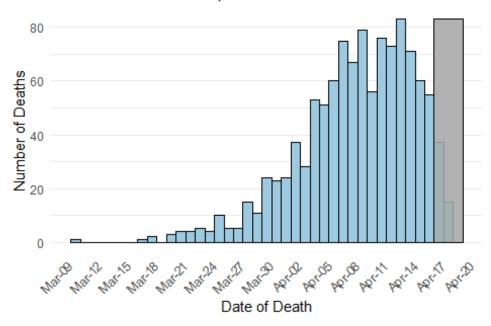
Number of Laboratory-confirmed COVID-19 Cases by Date of Specimen Collection

As of 04/19/2020 at 12:30pm



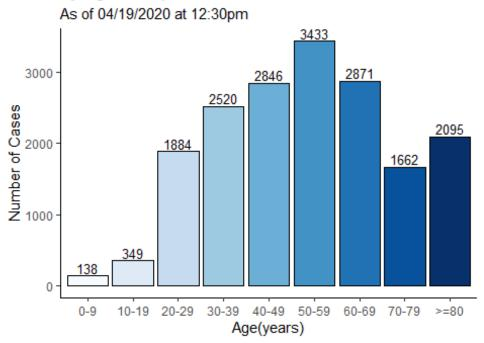
Number of COVID-19-Associated Deaths by Date of Death

As of 04/19/2020 at 12:30pm

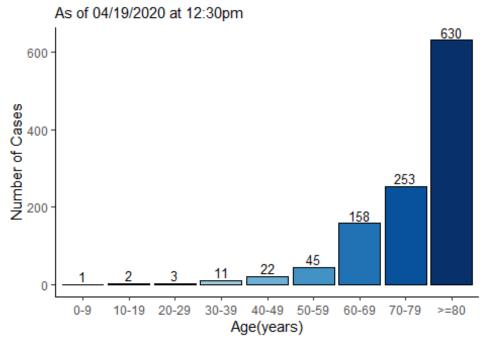


Counts may not add up to total case count because demographic data may be missing.

Number of Laboratory-Confirmed COVID-19 Cases by Age Group

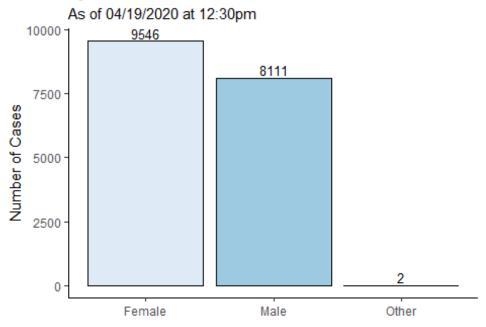


Number of COVID-19-Associated Deaths by Age Group

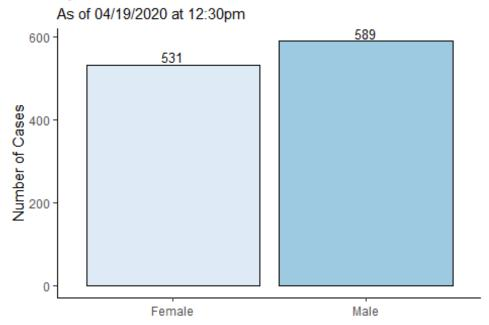


Counts may not add up to total case count because demographic data may be missing.

Number of Laboratory-Confirmed COVID-19 Cases by Gender

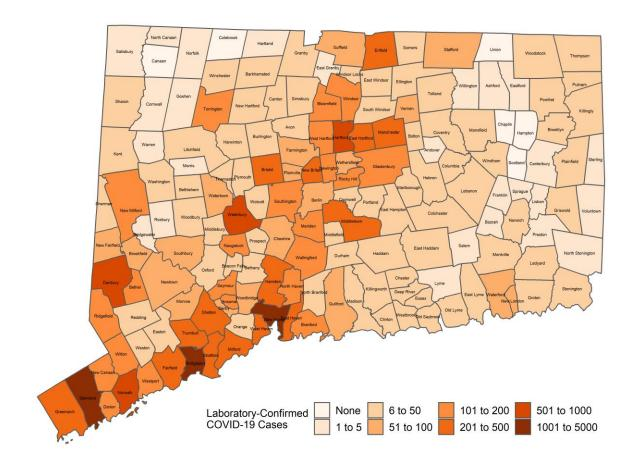


Number of COVID-19-Associated Deaths by Gender



Connecticut Towns with Confirmed Cases of COVID-19

Map does not include 529 cases pending address validation



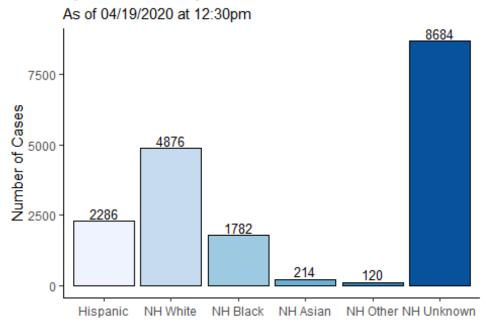
APPENDIX A. Towns with Confirmed Cases of COVID-19

Table does not include 529 cases pending address validation

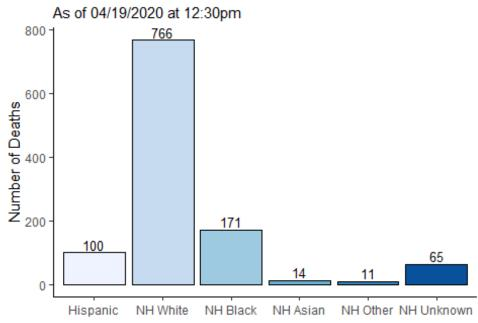
| Town | Cases | Town | Cases | Town | Cases |
|---------------|-------|------------------|-------|---------------------|-------|
| Andover | 2 | Griswold | 9 | Prospect | 24 |
| Ansonia | 114 | Groton | 30 | Putnam | 6 |
| Ashford | 4 | Guilford | 51 | Redding | 32 |
| Avon | 30 | Haddam | 15 | Ridgefield | 137 |
| Barkhamsted | 11 | Hamden | 391 | Rocky Hill | 130 |
| Beacon Falls | 23 | Hampton | 0 | Roxbury | 4 |
| Berlin | 65 | Hartford | 616 | Salem | 3 |
| Bethany | 14 | Hartland | 1 | Salisbury | 5 |
| Bethel | 132 | Harwinton | 14 | Scotland | 0 |
| Bethlehem | 7 | Hebron | 11 | Seymour | 107 |
| Bloomfield | 155 | Kent | 6 | Sharon | 10 |
| Bolton | 9 | Killingly | 15 | Shelton | 316 |
| Bozrah | 4 | Killingworth | 9 | Sherman | 8 |
| Branford | 181 | Lebanon | 9 | Simsbury | 47 |
| Bridgeport | 1230 | Ledyard | 8 | Somers | 28 |
| Bridgewater | 5 | Lisbon | 4 | South Windsor | 48 |
| Bristol | 241 | Litchfield | 12 | Southbury | 92 |
| Brookfield | 100 | | 12 | • | 119 |
| | | Lyme Madison | | Southington | 2 |
| Brooklyn | 6 | Manchester | 49 | Sprague Stafford | |
| Burlington | 15 | | 228 | | 54 |
| Canaan | 0 | Mansfield | 9 | Stamford | 1758 |
| Canterbury | 2 | Marlborough | 19 | Sterling | 2 |
| Canton | 25 | Meriden | 191 | Stonington | 20 |
| Chaplin | 0 | Middlebury | 19 | Stratford | 392 |
| Cheshire | 74 | Middlefield | 8 | Suffield | 69 |
| Chester | 31 | Middletown | 207 | Thomaston | 30 |
| Clinton | 26 | Milford | 343 | Thompson | 10 |
| Colchester | 13 | Monroe | 54 | Tolland | 24 |
| Colebrook | 0 | Montville | 39 | Torrington | 200 |
| Columbia | 6 | Morris | 5 | Trumbull | 206 |
| Cornwall | 1 | Naugatuck | 103 | Union | 0 |
| Coventry | 17 | New Britain | 252 | Vernon | 90 |
| Cromwell | 34 | New Canaan | 102 | Voluntown | 3 |
| Danbury | 843 | New Fairfield | 72 | Wallingford | 124 |
| Darien | 139 | New Hartford | 12 | Warren | 1 |
| Deep River | 8 | New Haven | 1041 | Washington | 15 |
| Derby | 63 | New London | 53 | Waterbury | 843 |
| Durham | 16 | New Milford | 120 | Waterford | 78 |
| East Granby | 3 | Newington | 131 | Watertown | 54 |
| East Haddam | 9 | Newtown | 68 | West Hartford | 174 |
| East Hampton | 20 | Norfolk | 4 | West Haven | 454 |
| East Hartford | 233 | North Branford | 44 | Westbrook | 14 |
| East Haven | 210 | North Canaan | 2 | Weston | 44 |
| East Lyme | 21 | North Haven | 120 | Westport | 184 |
| East Windsor | 21 | North Stonington | 2 | Wethersfield | 86 |
| Eastford | 1 | Norwalk | 858 | Willington | 4 |
| Easton | 23 | Norwich | 26 | Wilton | 103 |
| Ellington | 22 | Old Lyme | 9 | Winchester | 26 |
| Enfield | 219 | Old Saybrook | 18 | Windham | 26 |
| Essex | 11 | • | 39 | Windsor | 157 |
| | | Orange | | | |
| Fairfield | 261 | Oxford | 45 | Windsor Locks | 27 |
| Farmington | 65 | Plainfield | 11 | Wolcott | 44 |
| Franklin | 2 | Plainville | 61 | Woodbridge | 68 |
| Glastonbury | 106 | Plymouth | 31 | Woodbury | 21 |
| Goshen | 4 | Pomfret | 7 | Woodstock | 10 |
| Granby | 8 | Portland | 36 | | |
| Greenwich | 372 | Preston | 3 | | |

APPENDIX B. The following graphs show the number of cases and deaths by race and ethnicity. Categories are mutually exclusive. Cases answering 'yes' to more than one race category are counted as 'other'. Counts may not add up to total case counts as data on race and ethnicity may be missing. NH=Non-Hispanic

Number of Laboratory-Confirmed COVID-19 Cases by Race\Ethnicity

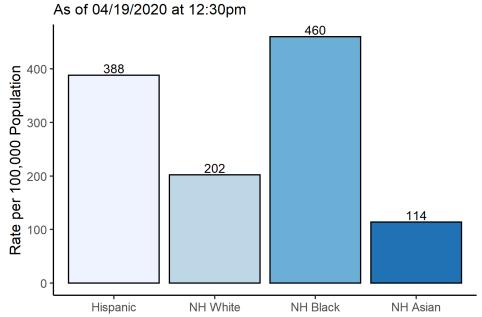


Number of COVID-19-Associated Deaths by Race\Ethnicity



The following graphs show the rate of cases and deaths per 100,000 population by race and ethnicity. Population estimate from: <u>DPH Population Statistics.</u> Categories are mutually exclusive. Cases answering 'yes' to more than one race category are counted as 'other'. Counts may not add up to total case counts as data on race and ethnicity may be missing. NH=Non-Hispanic

Rate of COVID-19 Cases by Race\Ethnicity



Rate of COVID-19-Associated Deaths by Race\Ethnicity

