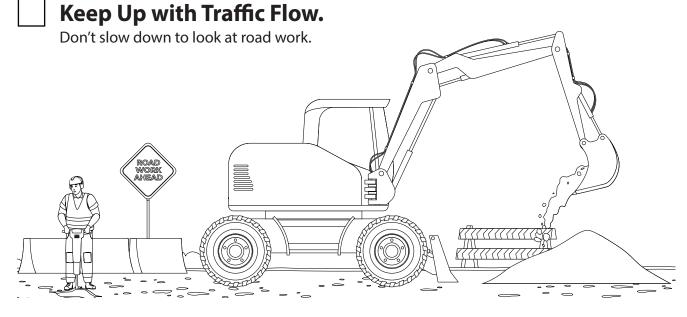


Tips from Terri

for Traveling Safely in Work Zones


Share with Your Parents or Caregivers:

Expect the Unexpected. Things like speed limits, traffic lanes and road closures may change on the roads drivers travel every day!	Obey Road Crew Flaggers. The flagger knows what is best for moving all road users safely through the work zone.
Stay Alert. Avoid distractions while driving/walking/biking in a work zone. Construction signs are there to help everyone move safely through the work zone.	Know Before You Go. Check radio, TV, and websites for traffic info; and schedule enough time so you can reach your destination on time and safely.
Keep a Safe Distance. Drive defensively by keeping distance between you and the car ahead of you to avoid accidents.	Be Patient and Stay Calm. Remember, the crew members are working to improve the transportation system you use every day.
Obey Speed Limit. Driving slower means you can react quicker and avoid workzone accidents!	Obey the Signs. There are signs at the beginning AND the end of the work zone. Obey the signs all the




way through to the end of the work zone.







Get Terri's Friends through the Work Zone Safely




Word Search

WNCLOSEDPASSENGERSNL ORYKZVHELMETSIDEWALK RPATIENCESEATBELTOWM KUGQBMNREREJXEFEWWGT EFGVBAHLIMITBIKELPWC RSISXXOLDIQAAAXGXMGO SLQVDIUREWOJLJCVIACN SOCARSCONSTRUCTIONKE PW | | WORKZONESAFETYBO ESÁKXILPSQICAXXHYMJR EIBGWHIGHWAYFLAGGERA DGVDNVZFPJYWOZYFOYRN SNBQFRMICBYYISLUPCLG RSNXOMHDGQFRIPQAIBXE HARDHATOBEYTHEORANGE P M O T O R C Y C L E S H A Z A R D S B INZCKYFIBYXHMDABOLMT AGALERTROADWAYYDLXHN YBUTRAFFICTERRIGOCNN RWRECSYGKIZORXIWQREY

☐ TRAFFIC ☐ CONE ☐ ORANGE ☐ TERRI ☐ HARDHAT	SEATBELT ALERT ROADWAY LIMIT BIKE	 MOTORCYCLES SLOW SIGNS PATIENCE HAZARDS
WORK ZONESAFETY	☐ HELMET ☐ SIDEWALK	☐ CARS ☐ TRUCKS
HIGHWAY FLAGGER CLOSED PASSENGERS CONSTRUCTION OBEY THE ORANGE SPEED		ROAD WORK AHEAD

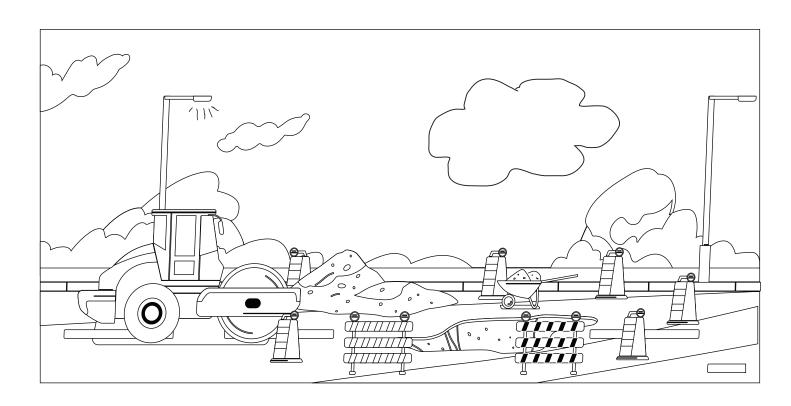



Complete the Sign:



Spot the Difference

Can you find all 12 differences in the scene?







Unscramble the Names

Use the numbered clues to finish the missing sentence.



 $-\frac{1}{13}$

EVIRD YSWOLL

LEBRAR

 $\frac{}{2}$ $\frac{}{10}$ $\frac{}{9}$ $\frac{}{}$

REGNAO EONCS

What does Terri remind drivers to do?

 1
 2
 3
 4
 5
 6
 7
 8
 9
 10
 11
 12
 13



Sign Match

Draw a line from the sign to it's meaning.



No U-Turns



An Alternate Route to Take if a Road is Closed or Roadwork



Slippery When Wet



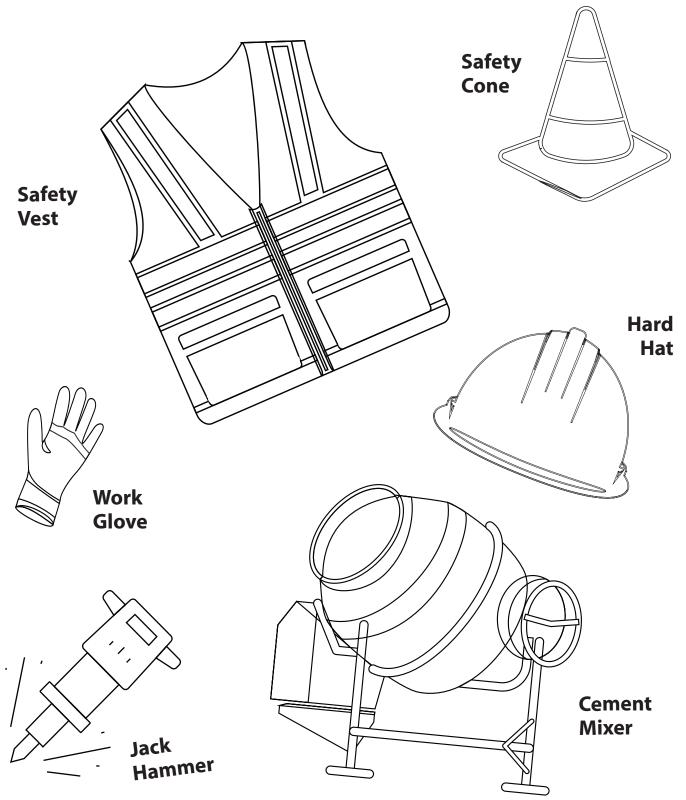
Stop, Look & Wait for the Road to be Clear Before Driving



People at Work



Color the Work Zone Objects Which of these are usually orange?






DOT to DOT


Connect the dots to find the hidden picture.

15 14





Draw a Work Zone




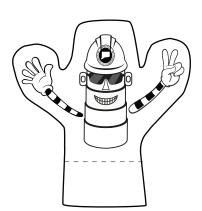
Draw a picture of what you think a safe work zone looks like. (Remember safety cones, hard hats and safe drivers!)

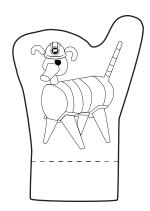


Game

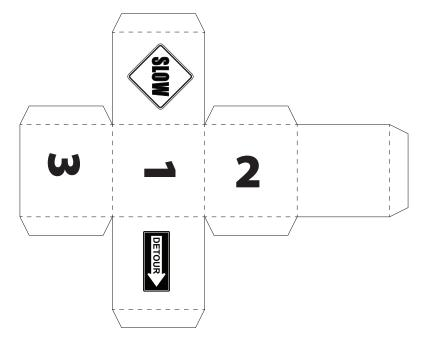












Game Setup:

Color and cut along the dotted lines to make your game pieces and dice. Fold along the dashed line on your game pieces to make them stand up. Fold the dice along the dotted line and glue/tape edges together.

How to Play:

Place your player on the **Start** space. Roll the dice and move your player as many spaces as the number on the die. If you roll a "detour," move to the nearest detour space. If you roll a "slow," skip a turn. If you land on a space with a detour, follow the arrow and stop at that space. The first player to reach the work zone safely wins.



