


State of Connec Official Ballot	eticut					East Ha	rtford, Con	necticu		<i>I</i> unicipal Election		N	ovember 8, 3	2011			tricts I-7	
	Bes	sure to rea	ad instruc	tions on	reverse si	de of this	ballot.											
Vote on the Question			appropriation System be app YES	proved?	thorization fo	^r corrective a	ction on the											
OFFICE	1	2	3	4	5	6	7	8	9	10	11	12	13	14	15	16	17	18
PARTY	Mayor		Town Council Vote for Any Six						Board of Education Vote for Any Three		Board of Education To Fill Vacancy for Two Years	Selectmen Vote for Any Two			Constables Vote for Any Four			
DEMOCRATIC	1A Marcia A. Leclerc	2A William P. Horan, Jr.	3A Richard F. Kehoe	4A Barbara-Ann Rossi	5A Ram Aberasturia	6A Linda A. Russo	7A Marc I. Weinberg	8A Joseph R. Carlson	9A Dorese Roberts	10A Marilyn Pet	11A Christopher Gentile	12A	13A Richard M. Torpey, Jr.	14A Peter T. Condio	15A Catherine F. Condio	16A Patricia A. Begley	17A Patricia A. Gately	18A Tia L. Woods
REPUBLICAN	1B Esther B. Clarke	2B Eileen A. Powers	3B Eric A. Thompson, Sr.	4B Bob Damaschi	5B Hector Reveron	6B Pat Harmon	7B Lou Ramos	8B Sally V. Pelletier	9B Stephanie Watkins	10B Anita Domler Morrison	11B Valerie Fearn Scheer	12B Thomas Rup	● 13B Gene Pushefski	● 14B J. Roger Pelletier	15B Michelle Lock	 16B Maurellis Powell 	 17B Esther B. Clarke 	18B Carl Smith
INDEPENDENT CANDIDATE	1C	2C Susan G. Kniep	3C	4C	5C	6C	7C	80	9C	10C	11C	12C	13C	14C	15C	16C	17C	18C
PETITIONING CANDIDATE	1D Santo J. Alleano, Jr.	2D	3D	4D	5D	6D	7D	8D	9D	10D	11D	12D	13D	14D	15D	16D	17D	18D
WRITE-IN VOTES	● 1E	● 2E	● 3E	● 4E	● 5E	6E	• 7E	● 8E	9E	10E	● 11E	1 2E	● 13E	14E	15E	1 6E	17E	18E



HOW TO USE THIS BALLOT


CAUTION: This ballot may consist of more than one sheet.

I. TO MARK THIS BALLOT. Make a clear, bold mark in each appropriate oval as shown. Use a black or blue pen or pencil.


Vote for candidates individually. Do not mark the party names in any way.

II. TO VOTE FOR CANDIDATES. In most cases, only one mark or writein vote is allowable in each column (that is, for each office).

A. TO VOTE FOR CANDIDATES ON THE BALLOT. Mark the oval left of the name of each candidate for whom you wish to vote.




In the case of an office for which you may vote for two or more candidates, you may mark your ballot for the proper number of candidates anywhere in that group even though one may be directly below the other.



B. TO WRITE IN A VOTE for a registered write-in candidate for a particular office, use the write-in row spaces provided for this purpose. The space you use for writing in a person's name as a candidate must be directly below the column headed with the title of the office to which you wish this person elected. It will have the same number as shown in the column-heading for that office. See example in III below.

III. TO VOTE ON THE QUESTIONS. Mark the YES or NO oval left of your choice for each question on which you wish to vote.



ABSENTEE VOTING INSTRUCTIONS ONLY

NOTE: After filling out this ballot (A), fold it and INSERT THE BALLOT IN THE INNER ENVELOPE (B). SEAL THE ENVELOPE. This envelope carries a statement which you must sign and which is subject to the penalties of false statement in absentee balloting provided by state law.

See further instructions on Inner Envelope (B) and in the enclosed "Instructions for Absentee Voting."

