State of Connecticut






Brooklyn, Connecticut

November 8, 2011

Be sure to read instructions to vote.

	OFFICE	1	2	3	4	5	6		7		8		9	10	11
		First Selectman	Selectman	Town Clerk	Treasurer		f Finance any Two	Board of Education Vote for any Three					Board of Assessment Appeals Vote for any Two		
		1A	2 A	3 A	4A	5A	6A		7 A		8A		9A	10A	11A
	DEMOCRATIC		Drew Dionne	Leona A. Mainville		Gene Michael Deary	Maura Bowen		Sheila F. Johnson		James K. Kelley		Mae Lyons	Vince Giambalvo	Diane K. Wimmer
	REPUBLICAN	● 1B	● 2B	● 3B	● 4B	● 5B	6B		7B		8B		9B	10B	11B
		Austin Tanner	Robert J. Kelleher	Leona A. Mainville	Cassandra Leach	Jeffrey Otto			Joan Trivella	Ge	Jo-Ann rardi-Voccio		Robert Rossi	Daniel M. Piotrowski	Cassandra Leach
		1 C	2 C	3 C	● 4C	● 5C	6C		7C		8C		9C	10C	11C
	WRITE-IN VOTES														



HOW TO USE THIS BALLOT

CAUTION: This ballot may consist of more than one sheet.

I. TO MARK THIS BALLOT. Make a clear, bold mark in each appropriate oval as shown. Use a black or blue pen or pencil.


Vote for candidates individually. Do not mark the party names in any way.

II. TO VOTE FOR CANDIDATES.

In most cases, only one mark or writein vote is allowable in each column (that is, for each office).

A. TO VOTE FOR CANDIDATES ON THE BALLOT.

Mark the oval left of the name of each candidate for whom you wish to vote.




In the case of an office for which you may vote for two or more candidates, you may mark your ballot for the proper number of candidates anywhere in that group even though one may be directly below the other.

Example of Vote for Multiple-opening Office								
OFFICE	1	2						
\rightarrow	TITLE of OFFICE							
PARTY	Vote for any Two							
NAME OF PARTY	1A	2A						
	NAME of CANDIDATE	NAME of CANDIDATE						
NAME OF PARTY	1B	● 2B						
	NAME of CANDIDATE	NAME of CANDIDATE						

B. TO WRITE IN A VOTE for a registered write-in candidate for a particular office, use the write-in row spaces provided for this purpose. The space you use for writing in a person's name as a candidate must be directly below the column headed with the title of the office to which you wish this person elected. It will have the same number as shown in the column-heading for that office. See example in III below.

III. TO VOTE ON THE QUESTIONS.

Mark the YES or NO oval left of your choice for each question on which you wish to vote.



ABSENTEE VOTING INSTRUCTIONS ONLY

NOTE: After filling out this ballot (A), fold it and INSERT THE BALLOT IN THE INNER ENVELOPE (B). SEAL THE ENVELOPE. This envelope carries a statement which you must sign and which is subject to the penalties of false statement in absentee balloting provided by state law.

See further instructions on Inner Envelope (B) and in the enclosed "Instructions for Absentee Voting."

