#### CONNECTICUT STATE DEPARTMENT OF EDUCATION

# 2013 SEED Handbook

# Connecticut's System for Educator Evaluation and Development

Connecticut's State Model for Educator Evaluation



f Supporting f Empowering f Encouraging f Developing



# STATE OF CONNECTICUT

Dannel P. Malloy, Governor

# STATE BOARD OF EDUCATION

Allan B. Taylor, Chairperson
Theresa Hopkins-Staten, Vice Chairperson
Andrea Comer
Dr. Gregory W. Gray (Ex Officio)
Charles A. Jaskiewicz III
Terry H. Jones
Patricia Keavney-Maruca
Estela López
Robert Trefry (Ex Officio)
Joseph J. Vrabely Jr.

Stephen P. Wright

Jake Colavolpe (Student)

Clayton Potter (Student)

# **COMMISSIONER OF EDUCATION**

Stefan Pryor

The Connecticut State Department of Education is committed to a policy of equal opportunity/affirmative action for all qualified persons. The Department of Education does not discriminate in any employment practice, education program, or educational activity on the basis of race, color, religious creed, sex, age, national origin, ancestry, marital status, sexual orientation, disability (including, but not limited to, mental retardation, past or present history of mental disability, physical disability or learning disability), genetic information, or any other basis prohibited by Connecticut state and/or federal nondiscrimination laws. The Department of Education does not unlawfully discriminate in employment and licensing against qualified persons with a prior criminal conviction. Inquiries regarding the Department of Education's nondiscrimination policies should be directed to Levy Gillespie, Equal Employment Opportunity Director, Title IX /ADA/Section 504 Coordinator, State of Connecticut Department of Education, 25 Industrial Park Road, Middletown, CT 06457 860-807-2071.

# PERFORMANCE EVALUATION ADVISORY COUNCIL MEMBERS 2013-14

Name	Title	Organization Represented
Sarah Barzee	Interim Chief Talent Officer	Connecticut State Department of Education (CSDE)
Linette Branham	Education Issues Specialist	CT Education Association (CEA)
Mike Buckley	Associate Executive Director	CT Association of Schools (CAS)
Joe Cirasuolo	Executive Director	CT Association of Public School Superintendents, Inc. (CAPSS)
Carole Clifford	Professional Development Coordinator	American Federation of Teachers-CT (AFT)
Sheila Cohen	CEA President	CT Education Association (CEA)
Paula Colen	Executive Director	EASTCONN (RESC)
Aynsley Diamond	Associate Director	Board of Regents for Higher Education (BOR)
Bruce Douglas	Executive Director	CREC (RESC)
Roch Girard	President	CT Federation of School Administrators (CFSA)
Ed Malin	Department of Education Chair	Sacred Heart University
Patrice McCarthy	Deputy Executive Director	CT Association of Boards of Education (CABE)
Stephen McKeever	First Vice President AFT	American Federation of Teachers-CT (AFT)
Karissa Niehoff	Executive Director	CT Association of Schools (CAS)
Melodie Peters	President of AFT Connecticut	American Federation of Teachers-CT (AFT)
Nancy Pugliese	Bureau Chief	Connecticut State Department of Education (CSDE)
Stefan Pryor	Commissioner	Connecticut State Department of Education (CSDE)
Robert Rader	Executive Director	CT Association of Boards of Education (CABE)
Mark Waxenberg	CEA Executive Director	CT Education Association (CEA)

# CONNECTICUT STATE DEPARTMENT OF EDUCATION TALENT OFFICE STAFF

Dr. Sarah Barzee Interim Chief Talent Officer

> Shannon Marimón Education Consultant

Jane Gionfrido
Associate Education Consultant

Sharon Fuller *Education Consultant* 

Claudine Primack

Education Consultant

Kim Wachtelhausen *Education Consultant* 

Gady Weiner Data Manager

Chris Poulos Teacher-Leader-in-Residence

# TABLE OF CONTENTS

INTRODUCTION	9
Purpose and Rationale	10
Core Design Principles	10
TEACHER EVALUATION OVERVIEW	14
Teacher Evaluation and Support Framework	14
Process and Timeline	15
Complementary Observers.	17
Ensuring Fairness and Accuracy: Evaluator Training, Monitoring and Auditing	17
SUPPORT AND DEVELOPMENT	18
Evaluation-Informed Professional Learning	18
Improvement and Remediation Plans	18
Career Development and Growth	19
TEACHER PRACTICE RELATED INDICATORS	20
Component #1: Teacher Performance and Practice (40%)	20
Teacher Practice Framework- CCT Rubric for Effective Teaching	20
Teacher Performance and Practice Focus Area	24
Teacher Performance and Practice Scoring	24
Summative Observation of Teacher Performance and Practice Rating	25
Component #2: Parent Feedback (10%)	27
STUDENT OUTCOMES RELATED INDICATORS	29
Component #3: Student Growth and Development (45%)	29
Overview of Student Learning Objectives (SLOs)	29
PHASE 1: Review the Data	30
PHASE 2: Set 2 SLOs	30
PHASE 3: Monitor Students Progress	34
PHASE 4: Assess Student Outcomes Relative to SLOs	34
Component #4: Whole-School Student Learning Indicator and/or Student Feedback (5%)	36
Option 1: Whole-School Student Learning Indicator	36
Option 2: Student Feedback	36
Option 3: Whole-School Student Learning Indicators and Student Feedback	39
SUMMATIVE TEACHER EVALUATION SCORING	40
Summative Scoring	40

Definition of Effectiveness and Ineffectiveness	43
Dispute-Resolution Process	43
CORE REQUIREMENTS FOR THE EVALUATION OF STUDENT AND EDUCATOR SUPPORT SPECIALISTS	44
Flexibility from Core Requirements for the Evaluation of Teachers	44
ADMINISTRATOR EVALUATION AND DEVELOPMENT	47
Purpose and Rationale	47
SYSTEM OVERVIEW	48
Administrator Evaluation and Support Framework	48
Process and Timeline	48
Step 1: Orientation and Context-Setting	49
Step 2: Goal-Setting and Plan Development	50
Step 3: Plan Implementation and Evidence Collection	53
Step 4: Mid-Year Formative Review	55
Step 5: Self-Assessment	55
Step 6: Summative Review and Rating	55
LEADERSHIP PRACTICE RELATED INDICATORS	57
Component #1: Observation of Leadership Practice (40%)	57
Arriving at a Leadership Practice Summative Rating	62
Component #2: Stakeholder Feedback (10%)	64
Stakeholder Feedback Summative Rating	66
STUDENT OUTCOMES RELATED INDICATORS	69
Component #3: Student Learning (45%)	69
State Measures of Academic Learning	69
Locally-Determined Measures (Student Learning Objectives)	71
Arriving at Student Learning Summative Rating	74
Component #4: Teacher Effectiveness Outcomes (5%)	75
SUMMATIVE ADMINISTRATOR EVALUATION RATING	76
Summative Scoring	76
Determining Summative Ratings	77
A. PRACTICE: Leadership Practice (40%) + Stakeholder Feedback (10%) = 50%	77
B. OUTCOMES: Student Learning (45%) + Teacher Effectiveness Outcomes (5%) = 50%	77
C. OVERALL: Leader Practice + Student Outcomes	79

Definition of Effectiveness and Ineffectiveness	
Dispute-Resolution Process	 

#### INTRODUCTION

Excellent schools begin with great school leaders and teachers. The importance of highly-skilled educators is beyond dispute as a strong body of evidence now confirms what parents, students, teachers and administrators have long known: effective teachers are among the most important school-level factor in student learning, and effective leadership is an essential component of any successful school.

The Connecticut State Department of Education (CSDE) is committed to raising the overall quality of our schools' workforce. To meet this goal, the state, in partnership with local and regional school districts and many other stakeholder groups, aims to create a comprehensive approach to supporting and developing Connecticut's educators so that the state prepares, recruits, hires, supports, develops and retains the best educators to lead our classrooms and schools.

Educator evaluation is the cornerstone of this holistic approach and contributes to the improvement of individual and collective practice. High-quality evaluations are necessary to inform the individualized professional learning and support that all educators require. Such evaluations also identify professional strengths which should form the basis of new professional opportunities. High-quality evaluations are also necessary to make fair employment decisions based on teacher and administrator effectiveness. Used in this way, high-quality evaluations will bring greater accountability and transparency to schools and instill greater confidence in employment decisions across the state.

Connecticut's System for Educator Evaluation and Development (SEED) is a model evaluation and support system that is aligned to the <u>Connecticut Guidelines for Educator Evaluation</u> (Core Requirements), which were adopted by the Performance Evaluation Advisory Council (PEAC) in June of 2012. The SEED model was informed by a large body of research, including the Gates Foundation's <u>Measures of Effective Teaching (MET) study</u>. In 2012-13, ten districts/district consortia piloted SEED and provided feedback which further guided the model design. A list of pilot districts can be found on page 45.

The system clearly defines effective practice, encourages the exchange of accurate, useful information about strengths and development areas, and promotes collaboration and shared ownership for professional growth. The primary goal of Connecticut's educator evaluation and support system is to develop the talented workforce required to provide a superior education for Connecticut's  $21^{st}$ -century learners.

As provided in subsection (a) of Sec. 10-151b (C.G.S.), as amended by Sec. 51 of P.A, 12-116, the superintendent of each local or regional board of education shall annually evaluate or cause to be evaluated each teacher. For the purposes of this document, the term "teacher" refers to any teacher serving in a position requiring teacher certification within a district, but not requiring a 092 certification. Furthermore, the superintendent of each local or regional board of education shall annually evaluate or cause to be evaluated each administrator who serves in a role requiring a 092 certification, in accordance with the requirements of Connecticut General Statutes.

#### **DESIGN PRINCIPLES**

# **Purpose and Rationale**

When teachers succeed, students succeed. Research has proven that no school-level factor matters more to students' success than high-quality teachers and effective leaders. To support our teachers and administrators, we need to clearly define excellent practice and results, give accurate, useful information about educators' strengths and development areas and provide opportunities for professional learning, growth and recognition. The purpose of the new evaluation and support model is to fairly and accurately evaluate educator performance and to help each educator strengthen his/her practice to improve student learning.

# **Core Design Principles**

The following principles guided the design of the teacher and administrator evaluation models, developed in partnership with Education First and New Leaders:

- Consider multiple standards-based measures of performance.
- Emphasize growth over time.
- Promote both professional judgment and consistency.
- Foster dialogue about student learning.
- Encourage aligned professional learning, coaching and feedback to support growth.
- Ensure feasibility of implementation.

#### Consider multiple, standards-based measures of performance

An evaluation and support system that uses multiple sources of information and evidence results in a fair, accurate and comprehensive picture of an educator's performance. The new model defines four components of teacher effectiveness: *student learning* (45%), *teacher performance and practice* (40%), *parent feedback* (10%), and *school-wide student learning indicators or student feedback* (5%). The model defines four components of administrator effectiveness: *student learning* (45%), *administrator practice* (40%), *stakeholder feedback* (10%), and *teacher effectiveness outcomes* (5%).

These four components are grounded in research-based standards for educator effectiveness, Common Core State Standards, as well as Connecticut's standards: The Connecticut Common Core of Teaching (CCT); the Common Core of Leading (CCL): Connecticut School Leadership Standards; the Connecticut Framework K-12 Curricular Goals and Standards; the CMT/CAPT assessments<sup>1</sup>; and locally-developed curriculum standards.

Contingent on approval of the waiver submitted to the US Department of Education (USDE) regarding the use of student test data in educator evaluation in 2013-14, districts may not be required to use student test data in 2013-14 only.

SEED 2013: Connecticut's System for Educator Evaluation and Development State Model

<sup>&</sup>lt;sup>1</sup>Connecticut Mastery Test (CMT): The CMT is the standard assessment administered to students in Grades 3 through 8. Students are assessed in the content areas of reading, mathematics and writing in each of these grades and science in grades 5 and 8. Connecticut Academic Performance Test (CAPT): The CAPT is the standard assessment administered to students in Grade 10. Students are assessed in the content areas of reading, mathematics, writing and science.

#### Emphasize growth over time

The evaluation of an educator's performance should consider his/her improvement from an established starting point. This applies to professional practice focus areas and the student outcomes they are striving to reach. Attaining high levels of performance matters—and for some educators maintaining high results is a critical aspect of their work—but the model encourages educators to pay attention to continually improving their practice. The goal-setting process in this model encourages a cycle of continuous improvement over time.

#### Promote both professional judgment and consistency

Assessing an educator's professional practice requires evaluators to constantly use their professional judgment. No rubric or formula, however detailed, can capture all of the nuances in how teachers and leaders interact with one another and with students, and synthesizing multiple sources of information into performance ratings is inherently more complex than checklists or numerical averages. At the same time, educators' ratings should depend on their performance, not on their evaluators' biases. Accordingly, the model aims to minimize the variance between evaluations of practice and support fairness and consistency within and across schools.

#### Foster dialogue about student learning

In the quest for accuracy of ratings, there is a tendency to focus exclusively on the numbers. The model is designed to show that of equal importance to getting better results is the professional conversation between an educator and his/her supervisor which can be accomplished through a well-designed and well-executed evaluation system. The dialogue in the new model occurs more frequently and focuses on what students are learning and what administrators can do to support teaching and learning.

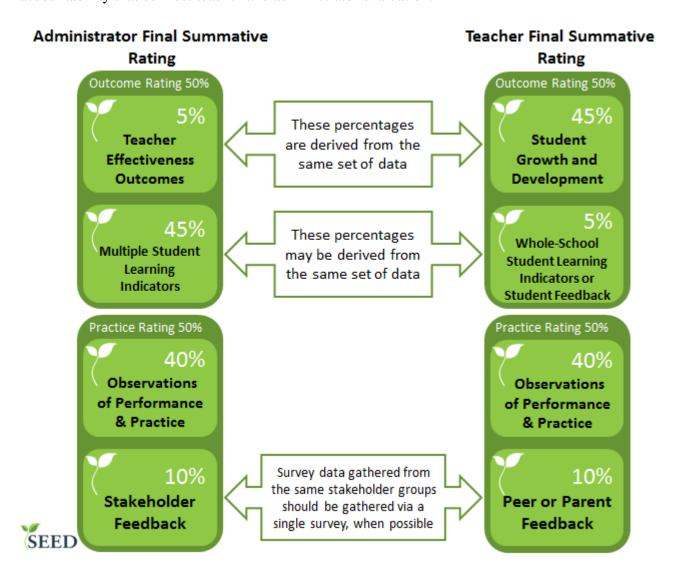
#### Encourage aligned professional learning, coaching and feedback to support growth

Novice and veteran educators alike deserve detailed, constructive feedback and professional learning tailored to the individual needs of their classrooms and students. SEED promotes a shared language of excellence to which professional learning, coaching and feedback can align to improve practice.

#### Ensure feasibility of implementation

Launching this new model will require hard work. Throughout each district, educators will need to develop new skills and to think differently about how they manage and prioritize their time and resources. Sensitive to the tremendous responsibilities and limited resources that administrators have, the model is aligned with other responsibilities (e.g., writing a school improvement plan) and emphasizes the need for evaluators to build important skills in setting goals, observing practice and providing high-quality feedback. The model aims to balance high expectations with flexibility for the time and capacity considerations within districts.

The SEED model recognizes that student learning is a shared responsibility between teachers, administrators and district leaders. The following graphic illustrates the areas of common accountability that connect teacher and administrator evaluation.



	Toochor Fu	valuation	and Cunn	ort
	Teacher Ev	aiuation	and Supp	OIt
	cut State Department of E	, , ,	•	
* *	chers in Connecticut is ba ements), developed by a d			
` •	rch from around the coun	0 1		-
	e implementation of Conn			-
(SEED) Tead		11 771 07	CE in consultation w	with DEAC and the
	her Evaluation and Suppo ntinue to refine the tools p			

#### TEACHER EVALUATION OVERVIEW

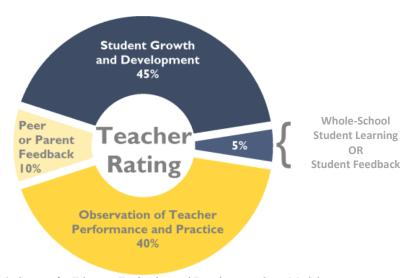
# **Teacher Evaluation and Support Framework**

The evaluation and support system consists of multiple measures to paint an accurate and comprehensive picture of teacher performance. All teachers will be evaluated in four components, grouped into two types of major categories: Teacher Practice and Student Outcomes.

- **1. Teacher Practice Related Indicators:** An evaluation of the core instructional practices and skills that positively affect student learning. This category is comprised of two components:
  - (a) **Observation of Teacher Performance and Practice** (40%) as defined within the CCT Rubric for Effective Teaching, which articulates five domains and seventeen indicators of teacher practice
  - (b) Parent Feedback (10%) on teacher practice through surveys
- **2. Student Outcomes Related Indicators:** An evaluation of teachers' contributions to student academic progress at the school and classroom level. There is also an option in this category to include student feedback. This area is comprised of two components:
  - (a) **Student Growth and Development (45%)** as determined by the teacher's student learning objectives (SLOs) and associated indicators of academic growth (IAGDs)
  - (b) Whole-School Measures of Student Learning as determined by aggregate student learning indicators or student feedback (5%)

Scores from each of the four components will be combined to produce a summative performance rating designation of Exemplary, Proficient, Developing or Below Standard. The performance levels are defined as:

- **Exemplary** Substantially exceeding indicators of performance
- **Proficient** Meeting indicators of performance
- **Developing** Meeting some indicators of performance but not others
- **Below Standard** Not meeting indicators of performance



#### **Process and Timeline**

The annual evaluation process between a teacher and an evaluator (principal or designee) is anchored by three conferences, which guide the process at the beginning, middle and end of the year. The purpose of these conversations is to clarify expectations for the evaluation process, provide comprehensive feedback to each teacher on his/her performance, set development goals and identify development opportunities. These conversations are collaborative and require reflection and preparation by both the evaluator and the teacher in order to be productive and meaningful.



<sup>\*</sup>If state test data may have a significant impact on a final rating, a final rating may be revised by September 15 when state test data are available.

#### **GOAL-SETTING AND PLANNING:**

Timeframe: Target is October 15; must be completed by **November 15** 

- 1. Orientation on Process To begin the evaluation process, evaluators meet with teachers, in a group or individually, to discuss the evaluation process and their roles and responsibilities within it. In this meeting, they will discuss any school or district priorities that should be reflected in teacher practice focus areas and student learning objectives (SLOs), and they will commit to set time aside for the types of collaboration required by the evaluation process.
- 2. **Teacher Reflection and Goal-Setting** The teacher examines student data, prior year evaluation and survey results, and the CCT Rubric for Effective Teaching to draft a proposed performance and practice focus area, a parent feedback goal, student learning objectives (SLOs) and a student feedback goal (if required) for the school year. The teacher may collaborate in grade-level or subject-matter teams to support the goal-setting process.
- 3. **Goal-Setting Conference** The evaluator and teacher meet to discuss the teacher's proposed focus area, goals and objectives in order to arrive at mutual agreement about them. The teacher collects evidence about his/her practice and the evaluator collects evidence about the teacher's practice to support the review. The evaluator may request revisions to the proposed focus area(s), goals and objectives if they do not meet approval criteria.

#### **MID-YEAR CHECK-IN:**

Timeframe: January and February

- 1. **Reflection and Preparation** The teacher and evaluator collect and reflect on evidence to date about the teacher's practice and student learning in preparation for the check-in.
- 2. Mid-Year Conference The evaluator and teacher complete at least one mid-year check-in conference during which they review evidence related to the teacher practice focus area and progress towards student learning objectives (SLOs). The mid-year conference is an important point in the year for addressing concerns and reviewing results for the first half of the year. Evaluators may deliver mid-year formative information on indicators of the evaluation framework for which evidence has been gathered and analyzed. If needed, teachers and evaluators can mutually agree to revisions on the strategies or approaches used and/or mid-year adjustment of SLOs to accommodate changes (e.g., student populations, assignment). They also discuss actions that the teacher can take and supports the evaluator can provide to promote teacher growth in his/her focus area. A Mid-Year Conference Discussion Guide is available to assist evaluators in conducting the conference.

#### **END-OF-YEAR SUMMATIVE REVIEW:**

Timeframe: May and June; must be completed by June 30

- a. *Teacher Self-Assessment* The teacher reviews all information and data collected during the year and completes a self-assessment for review by the evaluator. This self-assessment may focus specifically on the areas for development established in the Goal-Setting Conference.
- b. Scoring The evaluator reviews submitted evidence, self-assessments and observation data and uses them to generate component ratings. The component ratings are combined to calculate scores for Teacher Practice Related Indicators and Student Outcomes Related Indicators. These scores generate the final, summative rating. After all data, including state test data, are available, the evaluator may adjust the summative rating if the state test data would significantly change the Student-Related Indicators final rating. Such revisions should take place as soon as state test data are available and before September 15.
- 3. **End-of-Year Conference** The evaluator and the teacher meet to discuss all evidence collected to date and to discuss component ratings. Following the conference, the evaluator assigns a summative rating and generates a summary report of the evaluation before the end of the school year and before June 30.<sup>2</sup>

<sup>2</sup> The district superintendent shall report the status of teacher evaluations to the local or regional board of education on or before June first each year. Not later than June 30 of each year, each superintendent shall report to the Commissioner of Education the status of the implementation of teacher evaluations, including the frequency of evaluations, aggregate evaluation ratings, the number of teachers who have not been evaluated and other requirements as determined by the Department of Education.

# **Complementary Observers**

The primary evaluator for most teachers will be the school principal or assistant principal who will be responsible for the overall evaluation process, including assigning summative ratings. Some districts may also decide to use complementary observers to assist the primary evaluator. Complementary observers are certified educators. They may have specific content knowledge, such as department heads or curriculum coordinators. Complementary observers *must* be fully trained as evaluators in order to be authorized to serve in this role.

Complementary observers may assist primary evaluators by conducting observations, including preand post-conferences, collecting additional evidence, reviewing student learning objectives (SLOs) and providing additional feedback. A complementary observer should share his/her feedback with the primary evaluator as it is collected and shared with teachers.

Primary evaluators will have sole responsibility for assigning final summative ratings. Both primary evaluators and complementary observers must demonstrate proficiency in conducting standards-based observations.

# **Ensuring Fairness and Accuracy: Evaluator Training, Monitoring and Auditing**

All evaluators are required to complete extensive training on the evaluation model. The Connecticut State Department of Education (CSDE) will provide districts with training opportunities and tools throughout the year to support district administrators, evaluators and teachers in implementing the model across their schools. Districts will adapt and build on these tools to provide comprehensive training and support to their schools and to ensure that evaluators are proficient in conducting teacher evaluations.

At the request of a district or employee, the CSDE or a third-party entity approved by the CSDE will audit the evaluation components that are combined to determine an individual's summative rating in the event that such components are significantly dissimilar (i.e., include both *exemplary* and *below standard* ratings) ratings in different components. In these cases, the CSDE or a third-party entity will determine a final summative rating.

Commencing in summer 2013, there will be an annual audit of evaluations. "The CSDE or a third-party designated by the CSDE will audit ratings of *exemplary* and *below standard* to validate such *exemplary* or *below standard* ratings by selecting ten districts at random annually and reviewing evaluation evidence files for a minimum of two educators rated *exemplary* and two educators rated *below standard* in those districts selected at random, including at least one classroom teacher rated *exemplary* and at least one teacher rated *below standard* per district selected." (Connecticut Guidelines for Educator Evaluation 2.8 (3))

Additionally, supplemental training for the complementary observer role will also be provided by the CSDE. More information will be made available on the <a href="SEED">SEED</a> website: <a href="http://www.connecticutseed.org">http://www.connecticutseed.org</a>.

#### SUPPORT AND DEVELOPMENT

Evaluation alone cannot hope to improve teacher practice and student learning. However, when paired with effective, relevant and timely support, the evaluation process has the potential to help move teachers along the path to exemplary practice.

# **Evaluation-Informed Professional Learning**

In any sector, people learn and grow by honestly co-assessing current performance, setting clear goals for future performance and outlining the supports they need to close the gap. Throughout the process of implementing Connecticut's SEED model, all teachers will identify their professional learning needs in mutual agreement their evaluator. The identified needs will serve as the foundation for ongoing conversations about the teacher's practice and impact on student outcomes. The professional learning opportunities identified for each teacher should be based on the individual strengths and needs that are identified through the evaluation process. The process may also reveal areas of common need among teachers, which can then be targeted with school-wide professional learning opportunities.

# **Improvement and Remediation Plans**

If a teacher's performance is rated as *developing* or *below standard*, it signals the need for focused support and development. Districts must develop a system to support teachers not meeting the proficiency standard. Improvement and remediation plans should be developed in consultation with the teacher and his/her exclusive bargaining representative and be differentiated by the level of identified need and/or stage of development. Improvement and remediation plans must:

- identify resources, support and other strategies to be provided by the local or regional board of education to address documented deficiencies;
- indicate a timeline for implementing such resources, support and other strategies, in the course of the same school year as the plan is issued; and
- include indicators of success including a summative rating of *proficient* or better at the conclusion of the improvement and remediation plan.

Districts may develop a system of stages or levels of support. For example:

- 1. **Structured Support**: An educator would receive structured support when an area(s) of concern is identified during the school year. This support is intended to provide short-term assistance to address a concern in its early stage.
- 2. **Special Assistance**: An educator would receive special assistance when he/she earns an overall performance rating of *developing* or *below standard* and/or has received structured support. An educator may also receive special assistance if he/she does not meet the goal(s) of the structured support plan. This support is intended to assist an educator who is having difficulty consistently demonstrating proficiency.
- 3. **Intensive Assistance**: An educator would receive intensive assistance when he/she does not meet the goal(s) of the special assistance plan. This support is intended to build the staff member's competency.

# **Career Development and Growth**

Rewarding exemplary performance identified through the evaluation process with opportunities for career development and professional growth is a critical step in both building confidence in the evaluation system itself and in building the capacity and skills of all teachers.

Examples of such opportunities include, but are not limited to: observation of peers; mentoring early-career teachers; participating in development of teacher improvement and remediation plans for peers whose performance is *developing* or *below standard*; leading Professional Learning Communities; differentiated career pathways; and focused professional learning based on goals for continuous growth and development.

#### TEACHER PRACTICE RELATED INDICATORS

The Teacher Practice Related Indicators evaluate the teacher's knowledge of a complex set of skills and competencies and how these are applied in a teacher's practice. Two components comprise this category:

- Teacher Performance and Practice, which counts for 40%; and
- Parent Feedback, which counts for 10%.

These two components will be described in detail below:

# **Component #1: Teacher Performance and Practice (40%)**

The Teacher Performance and Practice component is a comprehensive review of teaching practice conducted through multiple observations, which are evaluated against a standards-based rubric. It comprises 40% of the summative rating. Following observations, evaluators provide teachers with specific feedback to identify strong practice, to identify teacher development needs and to tailor support to meet those needs.

#### **Teacher Practice Framework- CCT Rubric for Effective Teaching**

The CCT Rubric for Effective Teaching is available on the SEED website and represents the most important skills and knowledge that teachers need to successfully educate each and every one of their students. The Rubric was developed through the collaborative efforts of the CSDE and representatives from the regional educational service centers (RESCs), the Connecticut Association of Schools (CAS), pilot districts and the statewide teachers' unions. The CCT Rubric for Effective Teaching is aligned with the six domains of CT Common Core of Teaching and includes Common Core State Standards throughout the domains. Domain 1, Content and Essential Skills is not included in the rubric since it is expected to be demonstrated at the pre-service level and is also embedded in the other domains — planning, instruction and assessment. The CCT Rubric for Effective Teaching is organized into five domains (domains 2-6), each with 3-4 indicators. Forty percent of teachers' final evaluation is based on their performance across all five domains. The domains represent essential practice and knowledge and receive equal weight when calculating the summative Performance and Practice rating.

# The Common Core of Teaching Rubric for Effective Teaching Smart Card

#### CCT DOMAIN 2: CLASSROOM ENVIRONMENT, STUDENT ENGAGEMENT AND COMMITMENT TO LEARNING

Teachers promote student engagement, independence and interdependence in learning by facilitating a positive learning community by

- **2.a**. Creating a positive learning environment that is responsive to and respectful of the learning needs of students
- **2.b.** Promoting student engagement and shared responsibility for learning
- **2.c.** Promoting appropriate standards of behavior
- **2.d**. Maximizing instructional time by effectively managing routines and transitions

# CCT DOMAIN 3: PLANNING FOR ACTIVE LEARNING

Teachers plan instruction in order to engage students in rigorous and relevant learning and to promote their curiosity about the world at large by

- **3.a.** Planning instructional content that is aligned with standards, builds on students' prior knowledge and provides for appropriate level of challenge
- **3.b.** Planning instructional strategies to actively engage students in the content
- **3.c.** Selecting appropriate assessment strategies to monitor ongoing student progress

#### CCT DOMAIN 4: INSTRUCTION FOR ACTIVE LEARNING

Teachers implement instruction in order to engage students in rigorous and relevant learning and to promote their curiosity about the world at large by

- **4.a.** Implementing instructional content for learning
- **4.b.** Leading students to construct new learning through use of active learning strategies
- **4.c.** Monitoring student learning, providing feedback to students and adjusting instruction

#### **CCT DOMAIN 5: ASSESSMENT FOR LEARNING**

Teachers use multiple measures to analyze student performance and to inform subsequent planning and instruction by

- **5.a.** Using formative and summative assessment for learning
- **5.b.** Developing and using assessment criteria and feedback to improve student performance and responsibility for learning
- **5.c**. Conducting comprehensive data analysis and interpreting and communicating findings

#### CCT DOMAIN 6: PROFESSIONAL RESPONSIBILITIES AND TEACHER LEADERSHIP

Teachers maximize support for student learning by developing and demonstrating professionalism, collaboration with others and leadership by

- **6.a.** Engaging in continuous professional growth to impact instruction and student learning
- **6.b.** Collaborating to develop and sustain a professional learning environment to support student learning
- **6.c.** Communicating and collaborating with colleagues, students and families to develop and sustain a positive school climate and support student learning
- **6.d.** Conducting oneself as a professional

#### **Observation Process**

Observations in and of themselves are not useful to teachers – it is the feedback, based on observations, that helps teachers reach their full potential. All teachers deserve the opportunity to grow and develop through observations and timely feedback. In fact, teacher surveys conducted nationally demonstrate that most teachers are eager for more observations and feedback to inform their practice throughout the year.

Therefore, in the SEED teacher evaluation and support model:

- Each teacher should be observed between 3 and 8 times per year through both formal and informal observations as defined below.
  - o **Formal**: Observations or reviews of practice<sup>3</sup> that last at least 30 minutes and are followed by a post-observation conference, which includes timely written and verbal feedback.
  - o **Informal**: Observations or reviews of practice that last at least 10 minutes and are followed by written and/or verbal feedback.
- All observations must be followed by feedback, either verbal (e.g., a post-conference, conversation in the hallway) or written (e.g., via email, comprehensive write-up, quick note in mailbox) or both, within a timely manner. It is recommended that feedback be provided within five business days, but districts are encouraged to consult with evaluators and teachers to establish a mutually agreed upon timeframe.
- Providing both verbal and written feedback after an informal observation is ideal, but school leaders are encouraged to discuss feedback preferences and norms with their staff.
- In order to capture an authentic view of practice and to promote a culture of openness and comfort with frequent observations and feedback, it is recommended that evaluators use a combination of announced and unannounced observations.
- Districts and evaluators can use their discretion to establish a mutually agreed upon number of
  observations based on school and staff needs and in accordance with the Guidelines for
  Educator Evaluation. The table on the next page summarizes the recommendations within the
  SEED model as compared with requirements established in the Guidelines.

Examples of non-classroom observations or reviews of practice include but are not limited to: observation of data team meetings, observations of coaching/mentoring other teachers, review of lesson plans or other teaching artifacts see page 23 for more detail.

Teacher Categories	SEED State Model	Guideline Requirements
First and Second Year Novice Teachers	<u>3</u> formal <b>in-class</b> observations; <u>2</u> of which include a pre-conference and all of which include a post-conference; and <u>3</u> informal observations	At least <u>3</u> <b>in-class</b> formal observations; <u>2</u> of which include a pre-conference and all of which include a post-conference
Below Standard and Developing	<u>3</u> formal <b>in-class</b> observations; <u>2</u> of which include a pre-conference and all of which must include a post-conference; and <u>5</u> informal observations	At least <u>3</u> <b>in-class</b> formal observations; <u>2</u> of which include a pre-conference and all of which must include a post-conference
Proficient and Exemplary	A combination of at least <u>3</u> formal observations/reviews of practice; <u>1</u> of which must be a formal <b>in-class</b> observation	A combination of at least <u>3</u> formal observations/reviews of practice; <u>1</u> of which must be a formal <b>in-class</b> observation

Please note: To establish baseline data during the first year of implementation, districts should set expectations for a required number of observations, which meets the minimum requirements as outlined. After the first year of implementation, observations should be structured according to the table above.

#### **Pre-Conferences and Post-Conferences**

Pre-conferences are valuable for giving context for the lesson, providing information about the students to be observed and setting expectations for the observation process. Pre-conferences are optional for observations except where noted in the requirements described in the table above. A pre-conference can be held with a group of teachers, where appropriate.

Post-conferences provide a forum for reflecting on the observation against the CCT Rubric for Effective Teaching and for generating action steps that will lead to the teacher's improvement. A good post-conference:

- begins with an opportunity for the teacher to share his/her reflections on the lesson;
- cites objective evidence to paint a clear picture for both the teacher and the evaluator about the teacher's successes, what improvements will be made and where future observations may focus:
- involves written and verbal feedback from the evaluator; and
- occurs within a timely manner, typically within five business days.

Classroom observations provide the most evidence for domains 2 and 4 of the CCT Rubric for Effective Teaching, but both pre-and post-conferences provide the opportunity for discussion of all five domains, including practice outside of classroom instruction (e.g., lesson plans, reflections on teaching). Pre- and Post-Conference Forms are available on the SEED website.

#### Non-Classroom Reviews of Practice

Because the evaluation and support model aims to provide teachers with comprehensive feedback on their practice as defined by the five domains of the CCT Rubric for Effective Teaching, all interactions with teachers that are relevant to their instructional practice and professional conduct may contribute to their performance evaluation. These interactions may include, but are not limited to, reviews of lesson/unit plans and assessments, planning meetings, data team meetings, Professional Learning Community meetings, call logs or notes from parent-teacher meetings, observations of coaching/mentoring other teachers and/or attendance records from professional learning or school-based activities/events.

#### Feedback

The goal of feedback is to help teachers grow as educators and inspire high achievement in all of their students. With this in mind, evaluators should be clear and direct, presenting their comments in a way that is supportive and constructive. Feedback should include:

- specific evidence and ratings, where appropriate, on observed indicators of the CCT Rubric for Effective Teaching;
- prioritized commendations and recommendations for development actions;
- next steps and supports to improve teacher practice; and
- a timeframe for follow up.

#### **Teacher Performance and Practice Focus Area**

As described in the Evaluation Process and Timeline (pages 15-16) section, teachers develop one performance and practice focus area that is aligned to the <a href="CCT Rubric for Effective Teaching">CCT Rubric for Effective Teaching</a>. The focus area will guide observations and feedback conversations throughout the year.

Each teacher will work with his or her evaluator to develop a practice and performance focus area through mutual agreement. All focus areas should have a clear link to student achievement and should move the teachers towards *proficient* or *exemplary* on the CCT Rubric for Effective Teaching. Schools may decide to create school-wide or grade-specific focus areas aligned to a particular indicator (e.g., 4b: Leading students to construct new learning through use of active learning strategies).

Growth related to the focus areas should be referenced in feedback conversations throughout the year. The focus area and action steps should be formally discussed during the Mid-Year Conference and the End-of-Year Conference. Although performance and practice focus areas are not explicitly rated as part of the Teacher Performance and Practice component, growth related to the focus area will be reflected in the scoring of Teacher Performance and Practice evidence.

#### **Teacher Performance and Practice Scoring**

Evaluators are not required to provide an overall rating for each observation, but they should be able to provide ratings and evidence for the Rubric indicators that were observed. During observations, evaluators should take evidence-based, scripted notes, capturing specific instances of what the teacher and students said and did in the classroom. Once the evidence has been recorded, the evaluator can align the evidence with the appropriate indicator(s) on the Rubric and then make a determination about which performance level the evidence supports.

#### **Summative Observation of Teacher Performance and Practice Rating**

Primary evaluators must determine a final teacher performance and practice rating and discuss this rating with teachers during the End-of-Year Conference. Within the SEED model, each domain of the CCT Rubric for Effective Teaching carries equal weight in the final rating. The final teacher performance and practice rating will be calculated by the evaluator in a three-step process:

- 1) Evaluator holistically reviews evidence collected through observations and interactions (e.g., team meetings, conferences) and uses professional judgment to determine indicator ratings for each of the 17 indicators.
- 2) Evaluator averages indicators within each domain to a tenth of a decimal to calculate domain-level scores of 1.0-4.0.
- 3) Evaluator averages domain scores to calculate an overall Observation of Teacher Performance and Practice rating of 1.0-4.0.

#### Each step is illustrated below:

- 1) Evaluator holistically reviews evidence collected through observations and reviews of practice and uses professional judgment to determine indicator ratings for each of the 17 indicators.
  - By the end of the year, evaluators should have collected a variety of evidence on teacher practice from the year's observations and interactions. Evaluators then analyze the consistency, trends and significance of the evidence to determine a rating for each of the 17 indicators. Some questions to consider while analyzing the evidence include:
  - O Consistency: What rating have I seen relatively uniform, homogenous evidence for throughout the semester/year? Does the evidence paint a clear, unambiguous picture of the teacher's performance in this area?
  - Trends: Have I seen improvement over time that overshadows earlier observation outcomes? Have I seen regression or setbacks over time that overshadows earlier observation outcomes?
  - O **Significance:** Are some data more valid than others? (Do I have notes or ratings from "meatier" lessons or interactions where I was able to better assess this aspect of performance?)

Once a rating has been determined, it is then translated to a 1-4 score.  $Below\ Standard = 1$  and Exemplary = 4. See example below for Domain 2:

Domain 2	Indicator Rating	Evaluator's Score
2a	Developing	2
2b	Developing	2
2c	Proficient	3
2d	Exemplary	4
Average Score		2.8

2) Evaluator averages indicators with each domain to a tenth of a decimal to calculate domain-level scores:

Domain	Averaged Domain-Level Score
2	2.8
3	2.6
4	3.0
5	2.8
6	3.0

3) The evaluator averages domain scores to calculate an overall observation of Teacher Performance and Practice rating of 1.0-4.0.

Domain	Score
2	2.8
3	2.6
4	3.0
5	2.8
6	3.0
Average Score	2.8

Steps 2 and 3 can be performed by district administrators and/or using tools/technology that calculates the averages for the evaluator.

The summative Teacher Performance and Practice component rating and the indicator ratings will be shared and discussed with teachers during the End-of-Year Conference. This process can also be followed in advance of the Mid-Year Conference to discuss formative progress related to the Teacher Performance and Practice rating.

# **Component #2: Parent Feedback (10%)**

Feedback from parents will be used to help determine the remaining 10% of the Teacher Practice Indicators category of SEED<sup>4</sup>.

The process for determining the parent feedback rating includes the following steps:

- (1) the school conducts a whole-school parent survey (meaning data is aggregated at the school level);
- (2) administrators and teachers determine several school-level parent goals based on the survey feedback;
- (3) the teacher and evaluator identify **one** related parent engagement goal and set improvement targets;
- (4) evaluator and teacher measure progress on growth targets; and
- (5) evaluator determines a teacher's summative rating, based on four performance levels.

#### Administration of a Whole-School Parent Survey

Parent surveys should be conducted at the whole-school level as opposed to the teacher-level, meaning parent feedback will be aggregated at the school level. This is to ensure adequate response rates from parents.

Parent surveys must be administered in a way that allows parents to feel comfortable providing feedback without fear of retribution. Surveys should be confidential, and survey responses should not be tied to parents' names. The parent survey should be administered every spring and trends analyzed from year to year.

NOTE: The CSDE recognizes that in the first year of implementation, baseline parent feedback may not be available. Teachers can set a goal based on previously-collected parent feedback, or if none is available, teachers can set a parent *engagement* goal that is not based on formal parent feedback.

To ensure that districts use effective survey instruments in the evaluation process and to allow educators to share results across district boundaries, the CSDE has adopted recommended survey instruments as part of the SEED state model for teacher evaluation and support. Panorama Education developed <u>sample surveys</u> for use in the State of Connecticut, and districts are strongly encouraged to use these available surveys though they may also use existing survey instruments or develop their own.

School districts are encouraged to work closely with teachers to select the survey and interpret results. Parent representatives may be included in the process. If a school governance council exists, the council shall assist in the development of whole-school surveys in order to encourage alignment with school improvement goals. Parent surveys deployed by districts should be valid (that is, the instrument measures what it is intended to measure) and reliable (that is, the use of the instrument is consistent among those using it and is consistent over time).

<sup>&</sup>lt;sup>4</sup>Peer feedback is permitted by Connecticut's Guidelines for Educator Evaluation as an alternative for this component. However, it is not included in the state model, SEED. If districts wish to utilize peer feedback instead of parent feedback, they must submit a plan to do so to the CSDE when they submit their evaluation and support system proposal annually.

# **Determining School-Level Parent Goals**

Evaluators and teachers should review the parent survey results at the beginning of the school year to identify areas of need and set general parent engagement goals. Ideally, this goal-setting process would occur between the principal and teachers (possibly during faculty meetings) in August or September so agreement can be reached on 2-3 improvement goals for the entire school.

#### **Selecting a Parent Engagement Goal and Improvement Targets**

After the school-level goals have been set, teachers will determine through consultation and mutual agreement with their evaluators **one** related parent goal they would like to pursue as part of their evaluation. Possible goals include improving communication with parents, helping parents become more effective in support of homework, improving parent-teacher conferences, etc. See the <u>sample state model survey</u> for additional questions that can be used to inspire goals.

The goal should be written in SMART language format (See p. 32) and must include specific improvement targets. For instance, if the goal is to improve parent communication, an improvement target could be specific to sending more regular correspondence to parents such as sending bi-weekly updates to parents or developing a new website for their class. Part of the evaluator's job is to ensure (1) the goal is related to the overall school improvement parent goals, and (2) that the improvement targets are aligned, ambitious and attainable.

#### **Measuring Progress on Growth Targets**

Teachers and their evaluators should use their judgment in setting growth/improvement targets for the parent feedback component. There are two ways teachers can measure and demonstrate progress on their growth targets. Teachers can (1) measure how successfully they implement a strategy to address an area of need (like the examples in the previous section), and/or (2) they can collect evidence directly from parents to measure parent-level indicators they generate. For example, teachers can conduct interviews with parents or a brief parent survey to see if they improved on their growth target.

# **Arriving at a Parent Feedback Rating**

The Parent Feedback rating should reflect the degree to which a teacher successfully reaches his/her parent goal and improvement targets. This is accomplished through a review of evidence provided by the teacher and application of the following scale:

Exemplary (4)	Proficient (3)	Developing (2)	Below Standard (1)
Exceeded the goal	Met the goal	Partially met the goal	Did not meet the goal

#### STUDENT OUTCOMES RELATED INDICATORS

Student Outcomes Related Indicators capture a teacher's impact on student learning and comprise half of the teacher's final summative rating. The inclusion of student outcomes indicators acknowledges that teachers are committed to the learning and growth of their students and carefully consider what knowledge, skills and talents they are responsible for developing in their students each year. As a part of the evaluation and support process, teachers document their goals of student learning and anchor them in data.

Two components comprise this category:

- Student Growth and Development, which counts for 45%; and
- *Either* Whole-School Student Learning *or* Student Feedback *or* a combination of the two, which counts for 5% of the total evaluation rating.

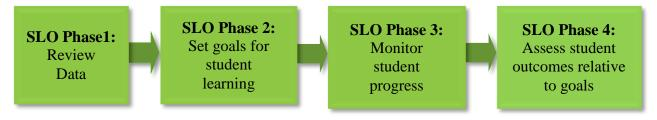
These components will be described in detail below.

# **Component #3: Student Growth and Development (45%)**

#### **Overview of Student Learning Objectives (SLOs)**

Each teacher's students, individually and as a group, are different from other teachers' students, even in the same grade level or subject at the same school. For student growth and development to be measured for teacher evaluation and support purposes, it is imperative to use a method that takes each teacher's assignment, students and context into account. Connecticut, like many other states and localities around the nation, has selected a goal-setting process grounded in **Student Learning Objectives (SLOs)** as the approach for measuring student growth during the school year. SLOs are carefully planned, long-term academic objectives. SLOs should reflect high expectations for learning or improvement and aim for mastery of content or skill development. SLOs are measured by **Indicators of Academic Growth and Development (IAGDs)** which include specific targets for student mastery or progress. Research has found that educators who set high-quality SLOs often realize greater improvement in student performance.

The SLO process, as outlined within the SEED model, will support teachers in using a planning cycle that will be familiar to most educators:



Developing SLOs is a process rather than a single event. The purpose is to craft Student Learning Objectives that serve as a reference point throughout the year as teachers document their students' progress toward achieving the IAGD targets. While this process should feel generally familiar, the SEED model asks teachers to set more specific and measureable targets than they may have done in the past. Teachers may develop them through consultation with colleagues in the same grade level or teaching the same subject. The final determination of SLOs and IAGDs is made through mutual

agreement between the teacher and his/her evaluator. The four phases of the SLO process are described in detail below:

#### **PHASE 1: Review the Data**

This first phase is the discovery phase which begins with reviewing district initiatives, and key priorities, school/district improvement plans and the building administrator's goals. Once teachers know their class rosters, they should examine multiple sources of data about their students' performance to identify an area(s) of need. Documenting the "baseline" data, or where students are at the beginning of the year, is a key aspect of this step. It allows the teacher to identify where students are with respect to the grade level or content area the teacher is teaching.

#### Examples of Data Review

A teacher may use but is not limited to the following data in developing an SLO:

- a) Initial performance for current interval of instruction (writing samples, student interest surveys, pre-assessments etc.)
- b) Student scores on previous state standardized assessments
- c) Results from other standardized and non-standardized assessments
- d) Report cards from previous years
- e) Results from diagnostic assessments
- f) Artifacts from previous learning
- g) Discussions with other teachers (across grade levels and content areas) who have previously taught the same students
- h) Individual Educational Plans (IEPs) and 504 plans for students with identified special education needs
- i) Data related to ELL students and gifted students
- j) Attendance records
- k) Information about families, community and other local contexts

It is important that the teacher understands both the individual student and group strengths and challenges. This information serves as the foundation for setting the ambitious yet realistic goals in the next phase.

#### PHASE 2: Set 2 SLOs

Based on a review of district and building data, teachers will develop two SLOs<sup>5</sup> that address identified needs. A <u>form for the development of SLOs</u> can be found on the SEED website. To create their SLOs, teachers will follow these four steps:

#### Step 1: Decide on the Student Learning Objectives

The SLOs are broad goal statements for student learning and expected student improvement. These goal statements identify core ideas, domains, knowledge and/or skills students are expected to acquire for which baseline data indicate a need. Each SLO should address a central purpose of the teacher's assignment and should pertain to a large proportion of his/her students, including specific

<sup>&</sup>lt;sup>5</sup> Connecticut's Guidelines for Educator Evaluation state that teachers will write 1-4 objectives, but under the SEED model, the requirement is two SLOs for every teacher in each academic year.

target groups where appropriate. Each SLO statement should reflect high expectations for student learning – at least a year's worth of growth (or a semester's worth for shorter courses) – and should be aligned to relevant state, national (e.g., <u>Common Core State Standards</u>) or district standards for the grade level or course. Depending on the teacher's assignment, an SLO statement might aim for content mastery or else it might aim for skill development.

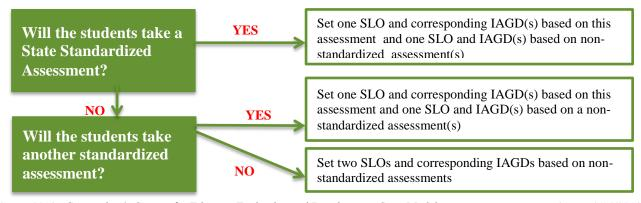
Teachers are encouraged to collaborate with grade-level and/or subject-matter colleagues in the creation of SLOs. Teachers with similar assignments may have identical SLOs although they will be individually accountable for their own students' results.

The following are examples of SLOs based on student data:

Grade/Subject	Student Learning Objective
6th Grade Social Studies	Students will produce effective and well-grounded writing for a range of purposes and audiences.
9th Grade Information Literacy	Students will master the use of digital tools for learning to gather, evaluate and apply information to solve problems and accomplish tasks.
11th Grade Algebra 2	Students will be able to analyze complex, real-world scenarios using mathematical models to interpret and solve problems.
9th Grade English/Language Arts	Students will cite strong and thorough textual evidence to support analysis of what the text says explicitly as well as inferences drawn from the text.

#### Step 2: Select Indicators of Academic Growth and Development (IAGDs)

An Indicator of Academic Growth and Development (IAGD) is the specific evidence, with a quantitative target, that will demonstrate whether the SLO was met. Each SLO must include at least one IAGD but may include multiple, differentiated IAGDs where appropriate. Teachers whose students take a standardized assessment will create one SLO with an IAGD(s) using that assessment and one SLO with an IAGD(s) based on a minimum of one non-standardized measure and a maximum of one additional standardized measure. All other teachers will develop their two SLOs with IAGDs based on non-standardized measures. Use the flow chart below to determine appropriate IAGDs.



SEED 2013: Connecticut's System for Educator Evaluation and Development State Model

In the calculation to determine the summative student growth and development rating, the SLOs are weighted equally, each representing 22.5% of the final summative rating.

The SEED model uses a specific definition of "standardized assessment." As stated in the CT Guidelines for Educator Evaluation, a **standardized assessment** is characterized by the following attributes:

- Administered and scored in a consistent or "standard" manner;
- Aligned to a set of academic or performance "standards;"
- Broadly-administered (e.g., nation-or statewide);
- Commercially-produced; and
- Often administered only once a year, although some standardized assessments are administered two or three times per year.

IAGDs should be rigorous, attainable and meet or exceed district expectations (rigorous targets reflect both greater depth of knowledge and complexity of thinking required for success). Each indicator should make clear (1) what evidence will be examined, (2) what level of performance is targeted, and (3) what proportion of students is projected to achieve the targeted performance level. IAGDs can also address student subgroups, such as high or low-performing students or ELL students. It is through the Phase 1 examination of student data that teachers will determine what level of performance to target for which population of students.

IAGDs should be written in **SMART** goal language:

**S** = Specific and Strategic

 $\mathbf{M} = \text{Measurable}$ 

 $\mathbf{A}$  = Aligned and Attainable

**R** = Results-Oriented

T = Time-Bound

IAGDs are unique to the teacher's particular students; teachers with similar assignments may use the same evidence for their SLOs, but it is unlikely they would have identical IAGDs. For example, all 2nd grade teachers in a district might set the same SLO and use the same reading assessment to measure their SLOs, but the IAGD and/or the proportion of students expected to achieve proficiency would likely vary among 2nd grade teachers. Additionally, individual teachers may establish multiple differentiated targets for students achieving at various performance levels.

Taken together, an SLO and its IAGD(s) provide the evidence that the objective was met. Here are some examples of IAGDs that might be applied to the previous SLO examples:

Grade/Subject	SLO	IAGD(s)
6th Grade Social	Students will produce effective	By May 15:
Studies	and well-grounded writing for a	1. Students who scored a 0-1 out of
	range of purposes and audiences.	12 on the pre-assessment will score 6 or better
		2. Students who scored a 2-4 will score 8 or better.
		3. Students who scored 5-6 will score 9 or better.
		4. Students who scored 7 will score

		10 or better
9th Grade Information Literacy	Students will master the use of digital tools for learning to gather, evaluate and apply information to solve problems and accomplish tasks.	By May 30, 90%-100% of all students will be proficient (scoring a 3 or 4) or higher on 5 of the 6 standards (as measured by 8 items) measured in the digital literacy assessment rubric.
11th Grade Algebra 2	Students will be able to analyze complex, real-world scenarios using mathematical models to interpret and solve problems.	By May 15, 80% of Algebra 2 students will score an 85 or better on a district Algebra 2 math benchmark.
9th Grade ELA	Cite strong and thorough textual evidence to support analysis of what the text says explicitly, as well as inferences drawn from the text.	By June 1: 1. 27 students who scored 50-70 on the pre-test will increase scores by 18 points on the post test. 2. 40 students who score 30-49 will increase by 15 points. 3. 10 students who scored 0-29 will increase by 10 points.

#### Step 3: Provide Additional Information

During the goal-setting process, teachers and evaluators will document the following:

- baseline data used to determine SLOs and set IAGDs;
- selected student population supported by data;
- learning content aligned to specific, relevant standards;
- interval of instruction for the SLO;
- assessments teacher plans to use to gauge students' progress;
- instructional strategies;
- any important technical information about the indicator evidence (like timing or scoring plans); and
- professional learning/supports needed to achieve the SLOs.

#### Step 4: Submit SLOs to Evaluator for Approval

SLOs are proposals until the evaluator approves them. While teachers and evaluators should confer during the goal-setting process to select mutually agreed-upon SLOs, ultimately, the evaluator must formally approve all SLO proposals. The evaluator will examine each SLO relative to the following criteria to ensure that SLOs across subjects, grade levels and schools are both rigorous and comparable:

- Baseline Trend Data
- Student Population
- Standards and Learning Content
- Interval of Instruction

- Assessments
- Indicators of Academic Growth and Development (IAGDs)/Growth Targets
- Instructional Strategies and Supports

An <u>SLO Development Guide</u> is provided for districts to use in this process. The evaluator will rate the criteria identified for each element of the SLO. SLOs that holistically meet the criteria will be approved. The rating for the Indicators of Academic Growth and Development/ growth targets must meet the district expectations. If not, the element must be revised by the teacher and resubmitted to the evaluator for approval. If one or more other criteria are not met, the evaluator will provide written comments and discuss the feedback with the teacher during the fall Goal-Setting Conference. SLOs that are not approved must be revised and resubmitted to the evaluator within ten business days.

#### **PHASE 3: Monitor Students Progress**

Once SLOs are approved, teachers should monitor students' progress towards the objectives. Teachers can, for example, examine student work; administer interim assessments and track students' accomplishments and struggles. Teachers can share their interim findings with colleagues during collaborative time, and they can keep their evaluator apprised of progress. Progress towards SLOs/IAGDs and action steps for achieving progress should be referenced in feedback conversations throughout the year.

If a teacher's assignment changes, or if his/her student population shifts significantly, the SLOs can be adjusted during the Mid-Year Conference between the evaluator and the teacher.

#### **PHASE 4: Assess Student Outcomes Relative to SLOs**

At the end of the school year, the teacher should collect the evidence required by their IAGDs, upload artifacts to the data management software system, if available, and submit it to their evaluator. Along with the evidence, teachers will complete and submit a self-assessment, which asks teachers to reflect on the SLO outcomes by responding to the following four statements:

- 1. Describe the results and provide evidence for each indicator.
- 2. Provide your overall assessment of whether this objective was met.
- 3. Describe what you did that produced these results.
- 4. Describe what you learned and how you will use that going forward.

Evaluators will review the evidence and the teacher's self-assessment and assign one of four ratings to each SLO: Exceeded (4 points), Met (3 points), Partially Met (2 points) or Did Not Meet (1 point). These ratings are defined as follows:

Exceeded (4)	All or most students met or substantially exceeded the target(s) contained in the indicator(s).
Met (3)	Most students met the target(s) contained in the indicators within a few points on either side of the target(s).

Partially Met (2)	Many students met the target(s), but a notable percentage missed the target by more than a few points. However, taken as a whole, significant progress towards the goal was made.
Did Not Meet (1)	A few students met the target(s) but a substantial percentage of students did not. Little progress toward the goal was made.

For SLOs with more than one IAGD, the evaluator may score each indicator separately, and then average those scores for the SLO score, or he/she can look at the results as a body of evidence regarding the accomplishment of the objective and score the SLO holistically.

The final student growth and development rating for a teacher is the average of their two SLO scores. For example, if one SLO was "Partially Met," for a rating of 2, and the other SLO was "Met," for a rating of 3, the Student Growth and Development rating would be 2.5 [(2+3)/2]. The individual SLO ratings and the Student Growth and Development rating will be shared and discussed with teachers during the End-of-Year Conference.

	Score
SLO 1	2
SLO 2	3
<b>Student Growth and Development Rating</b>	2.5

NOTE: For SLOs that include an indicator(s) based on state standardized assessments, results may not be available in time to score the SLO prior to the June 30 deadline. In this instance, if evidence for other indicators in the SLO is available, the evaluator can score the SLO on that basis. Or, if state assessments are the basis for all indicators and no other evidence is available to score the SLO, then the teacher's student growth and development rating will be based only on the results of the second SLO.

However, once the state assessment data is available, the evaluator should score or rescore the SLO, then determine if the new score changes the teacher's final (summative) rating. The evaluation rating can be amended at that time as needed, but no later than September 15. See Summative Teacher Evaluation Scoring (page 40) for details.

# Component #4: Whole-School Student Learning Indicator and/or Student Feedback (5%)

Districts can decide to use a whole-school student learning indicator (option 1), student feedback (option 2) or a combination of the two (option 3) to determine this fourth component of SEED.

#### **Option 1: Whole-School Student Learning Indicator**

For districts that include the whole-school student learning indicator in teacher evaluations, a teacher's indicator rating shall be equal to the aggregate rating for multiple student learning indicators established for his/her administrator's evaluation rating. For most schools, this will be based on the school performance index (SPI) and the administrator's progress on SLO targets, which correlates to the Student Learning rating on an administrator's evaluation (equal to the 45% component of the administrator's final rating).

#### **Option 2: Student Feedback**

Districts can use feedback from students, collected through whole-school or teacher-level surveys, to comprise this component of a teacher's evaluation rating.

#### Eligible Teachers and Alternative Measures

Student surveys will not be applicable and appropriate for all teachers. Ultimately, school districts should use their judgment in determining whether student surveys should be included in a particular teacher's summative rating. Here are important guidelines to consider:

- Students in grades K-3 should not be surveyed unless an age-appropriate instrument is available.
- Special education students who would not be able to respond to the survey, even with accommodations, should not be surveyed.
- Surveys should not be used to evaluate a teacher if fewer than 15 students would be surveyed or if fewer than 13 students ultimately complete the survey.
- School governance councils shall assist in development of whole-school surveys, if applicable, in order to encourage alignment with school improvement goals.

When student surveys are not appropriate for a particular teacher, the 5% allocated for student feedback should be replaced with the whole-school student learning indicator described in Option #1.

#### **Survey Instruments**

To ensure that districts use effective survey instruments in the evaluation process, and to allow educators to share results across district boundaries, CSDE has adopted recommended survey instruments as part of the SEED State Model for teacher evaluation. Panorama Education developed the surveys for use in the State of Connecticut, and districts are strongly encouraged to use the state model surveys.

The <u>recommended surveys</u> than can be used to collect student feedback are available on the SEED website. Districts may use these surveys or use other existing survey instruments. Student survey instruments should be aligned to the <u>Connecticut Common Core of Teaching</u> (CCT) and the CCT Rubric for Effective Teaching whenever possible.

Districts may choose to use different surveys for different grade levels, such as an elementary survey for students in grades 4-6 and a secondary survey for grades 6-12. Districts may also choose to use different surveys for different types of classes. For example, a district might establish a standard survey for all 6-12 classes and then add additional questions for core classes such as English and math.

The surveys selected by a district must be valid (that is, the instrument measures what it is intended to measure) and reliable (that is, the use of the instrument is consistent among those using it and is consistent over time).

Districts are encouraged to use instruments that will offer teachers constructive feedback they can use to improve their practice. Districts may include feedback-only questions that are not used for evaluation purposes and districts may allow individual schools and teachers to add questions to the end of the survey, where feasible. If a school governance council exists, the council must be included in this process.

#### **Survey Administration**

Student surveys must be administered in a way that allows students to feel comfortable providing feedback without fear of retribution. Surveys should be confidential, and survey responses must not be tied to students' names.

If a secondary school teacher has multiple class periods, students should be surveyed in all classes. If an elementary school teacher has multiple groups of students, districts should use their judgment in determining whether to survey all students or only a particular group.

#### Fall Baseline and Feedback Survey

If it is feasible, it is recommended but not required that schools conduct two student feedback surveys each year. The first, administered in the fall, will not affect a teacher's evaluation but could be used as a baseline for that year's targets, instead of using data from the previous school year. The second, administered in the spring, will be used to calculate the teacher's summative rating and provide valuable feedback that will help teachers achieve their goals and grow professionally. Additionally, by using a fall survey as a baseline rather than data from the previous year, teachers will be able to set better goals because the same group of students will be completing both the baseline survey and the final survey. If conducting two surveys in the same academic year is not possible, then teachers should use the previous spring survey to set growth targets.

#### **Establishing Goals**

Teachers and their evaluators should use their judgment in setting goals for the student feedback components. In setting a goal, a teacher must decide what he/she wants the goal to focus on. A goal will usually refer to a specific survey question (e.g., "My teacher makes lessons interesting."). However, some survey instruments group questions into components or topics, such as "Classroom Control" or "Communicating Course Content," and a goal may also refer to a component rather than an individual question.

Additionally, a teacher (or the district) must decide how to measure results for the selected question or topic. The CSDE recommends that teachers measure performance in terms of the percentage of students who responded favorably to the question. (Virtually all student survey instruments have two favorable /answer choices for each question.) For example, if the survey instrument asks students to respond to questions with "Strongly Disagree," "Disagree," "Neutral," "Agree," and

"Strongly Agree," performance on a goal would be measured as the percentage of students who responded "Agree" or "Strongly Agree" to the corresponding question. Next, a teacher must set a numeric performance target. As described above, this target should be based on growth or on maintaining performance that is already high. Teachers are encouraged to bear in mind that growth may become harder as performance increases. For this reason, we recommend that teachers set maintenance of high performance targets (rather than growth targets) when current performance exceeds 70% of students responding favorably to a question.

Finally, where feasible, a teacher may optionally decide to focus a goal on a particular subgroup of students. (Surveys may ask students for demographic information, such as grade level, gender and race.) For example, if a teacher's fall survey shows that boys give much lower scores than girls in response to the survey question "My teacher cares about me," the teacher might set a growth goal for how the teacher's male students respond to that question.

The following are examples of effective SMART goals:

- The percentage of students who "Agree" or "Strongly Agree" with "My teacher believes I can do well" will increase from 50% to 60% by May 15, 2014.
- The percentage of students who "Agree" or "Strongly Agree" with "My teacher makes what we're learning interesting" will remain at 75% by May 15, 2014.
- The percentage of 9th graders who "Agree" or "Strongly Agree" with "I feel comfortable asking my teacher for extra help" will increase from 60% to 70% by May 15, 2014.

See the <u>example surveys</u> on the SEED website for additional questions that can be used to develop goals.

#### Arriving at a Student Feedback Summative Rating:

In most cases, summative ratings should reflect the degree to which a teacher makes growth on feedback measures, using data from the prior school year or the fall of the current year as a baseline for setting growth targets. For teachers with high ratings already, summative ratings should reflect the degree to which ratings remain high.

This is accomplished in the following steps, undertaken by the teacher being evaluated through mutual agreement with the evaluator:

- 1. Review survey results from prior period (previous school year or fall survey).
- 2. Set one measurable goal for growth or performance (see above).
- 3. Discuss parameters for exceeding or partially meeting goals.
- 4. Later in the school year, administer surveys to students.
- 5. Aggregate data and determine whether the goal was achieved.
- 6. Assign a summative rating, using the following scale to be discussed and finalized during the End-of-Year Conference.

Exemplary	Proficient	Developing	Below Standard
Exceeded the goal	Met the goal	Partially met the goal	Did not meet the goal

Student feedback goals should be written in **SMART** language:

**S** = Specific and Strategic

M = Measurable

**A** = Aligned and Attainable

**R** = Results-Oriented

T = Time-Bound

#### **Option 3: Whole-School Student Learning Indicators and Student Feedback**

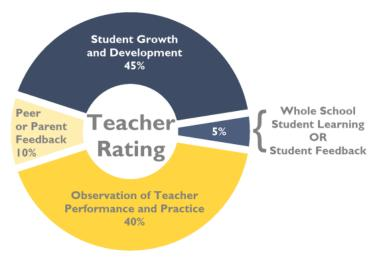
As previously mentioned, districts can use whole-school student learning indicators for certain teachers and feedback from students for others depending on their grade level, content area or other considerations.

NOTE: If the whole-school student learning indicator rating is not available when the summative rating is calculated, then the student growth and development score will be weighted 50 and the whole-school student learning indicator will be weighted 0 (see Summative Teacher Evaluation Scoring). However, once the state data is available, the evaluator should revisit the final rating and amend at that time as needed, but no later than September 15.

#### SUMMATIVE TEACHER EVALUATION SCORING

# **Summative Scoring**

The individual summative teacher evaluation rating will be based on the four components, grouped in two major categories: Student Outcomes Related Indicators and Teacher Practice Related Indicators.



Every educator will receive one of four performance ratings:

**Exemplary** – Substantially exceeding indicators of performance

**Proficient** – Meeting indicators of performance

**Developing** – Meeting some indicators of performance but not others

**Below Standard** – Not meeting indicators of performance

The rating will be determined using the following steps:

- 1) Calculate a <u>Teacher Practice Related Indicators score</u> by combining the observation of teacher performance and practice score (40%) and the parent feedback score (10%)
- 2) Calculate a <u>Student Outcomes Related Indicators score</u> by combining the student growth and development score (45%) and whole-school student learning indicator or student feedback (5%).
- 3) Use the Summative Matrix to determine the Summative Rating

#### Each step is illustrated below:

1) Calculate a <u>Teacher Practice Related Indicators rating</u> by combining the observation of teacher performance and practice score and the parent feedback score.

The observation of teacher performance and practice counts for 40% of the total rating and parent feedback counts for 10% of the total rating. Simply multiply these weights by the

component scores to get the category points. The points are then translated to a rating using the rating table below.

Component	Score (1-4)	Weight	Points (score x weight)
Observation of Teacher Performance and	2.8	40	112
Practice			
Parent Feedback	3	10	30
TOTAL TEACHER PRACTICE RELAT	142		

**Rating Table** 

Teacher Practice Related Indicators Points	Teacher Practice Related Indicators Rating
50-80	Below Standard
81-126	Developing
127-174	Proficient
175-200	Exemplary

2) Calculate a <u>Student Outcomes Related Indicators rating</u> by combining the student growth and development score and whole-school student learning indicators or student feedback score.

The student growth and development component counts for 45% of the total rating and the whole-school student learning indicators or student feedback component counts for 5% of the total rating. Simply multiply these weights by the component scores to get the category points. The points are then translated to a rating using the rating table below.

Component	Score (1-4)	Weight	Points (score x weight)
Student Growth and Development (SLOs)	3.5	45	157.5
Whole School Student Learning Indicator or	3	5	15
Student Feedback			
TOTAL STUDENT OUTCOMES RELAT	172.5 <b>→ 173</b>		

**Rating Table** 

Student Outcomes Related Indicators Points	Student Outcomes Related Indicators Rating	
50-80	Below Standard	
81-126	Developing	
127-174	Proficient	
175-200	Exemplary	

#### 3) Use the Summative Matrix to determine the Summative Rating

Using the ratings determined for each major category: Student Outcomes Related Indicators and Teacher Practice-Related Indicators, follow the respective column and row to the center of the matrix. The point of intersection indicates the summative rating. For the example provided, the Teacher Practice Related Indicators rating is *proficient* and the Student Outcomes Related Indicators rating is *proficient*. The summative rating is therefore *proficient*. If the two major categories are highly discrepant (e.g., a rating of *exemplary* for Teacher Practice and a rating of *below standard* for Student Outcomes), then the evaluator should examine the data and gather additional information in order to determine a summative rating.

		Teacher Practice Related Indicators Rating				
		4	3	2	1	
ors Rating	4	Rate Exemplary	Rate Exemplary	Rate Proficient	Gather further information	
Student Outcomes Related Indicators Rating	3	Rate Exemplary	Rate Proficient	Rate Proficient	Rate Developing	
utcomes Rel	2	Rate Proficient	Rate Proficient	Rate Developing	Rate Developing	
Student O	1	Gather further information	Rate Developing	Rate Developing	Rate Below Standard	

#### Adjustment of Summative Rating

Summative ratings must be provided for all teachers by June 30 of a given school year and reported to the CSDE per state guidelines. Should state standardized test data not yet be available at the time of calculating a summative rating, a rating must be completed based on evidence that is available. When the summative rating for a teacher may be significantly impacted by state standardized test

data, the evaluator should recalculate the teacher's summative rating when the data is available and submit the adjusted rating no later than September 15. These adjustments should inform goal setting in the new school year.

#### **Definition of Effectiveness and Ineffectiveness**

Each district shall define effectiveness and ineffectiveness utilizing a pattern of summative ratings derived from the new evaluation and support system. A pattern may consist of a pattern of one rating. The state model recommends the following patterns:

Novice teachers shall generally be deemed effective if said educator receives at least two sequential *proficient* ratings, one of which must be earned in the fourth year of a novice teacher's career. A *below standard* rating shall only be permitted in the first year of a novice teacher's career, assuming a pattern of growth of *developing* in year two and two sequential *proficient* ratings in years three and four. Upon receiving all student achievement data, superintendents shall offer a contract to any educator he/she deems effective at the end of year four. This shall be accomplished through the specific issuance to that effect.

A post-tenure educator shall generally be deemed ineffective if said educator receives at least two sequential *developing* ratings or one *below standard* rating at any time.

#### **Dispute-Resolution Process**

A panel composed of the superintendent or designee, teacher union president and a neutral third person shall resolve disputes where the evaluator and teacher cannot agree on objectives/goals, the evaluation period, feedback on performance and practice or final summative rating. Districts may choose alternatives such as a district panel of equal management and union members, the district Professional Development Committee, or a pre-approved expert from a Regional Educational Service Center (RESC) so long as the superintendent and teacher union president agree to such alternative at the start of the school year. Resolutions must be topic-specific and timely. Should the process established not result in resolution of a given issue, the determination regarding that issue may be made by the superintendent.

# CORE REQUIREMENTS FOR THE EVALUATION OF STUDENT AND EDUCATOR SUPPORT SPECIALISTS

As provided in Sec.10-151b of the 2012 Supplement (C.G.S.) as amended by section 51 of P.A. 12-116, "The superintendent of each local or regional board of education shall annually evaluate or cause to be evaluated each Student and Educator Support Specialist," in accordance with the requirements of this section. Local or regional boards of education shall develop and implement Student and Educator Support Specialist evaluation programs consistent with these requirements.

# Flexibility from Core Requirements for the Evaluation of Teachers

- 1. Student and Educator Support Specialists shall have a clear job descriptions and delineation of their role and responsibilities in the school to guide the setting of Indicators of Academic Growth and Development (IAGDs), feedback and observation.
- 2. Because of the unique nature of the roles fulfilled by Student and Educator Support Specialists, districts shall be granted flexibility in applying the Core Requirements of teacher evaluation in the following ways:
  - **a.** Districts shall be granted flexibility in using IAGDs to measure attainment of goals and/or objectives for student growth. The Goal-Setting Conference for identifying the IAGD shall include the following steps:
    - **i.** The educator and evaluator will agree on the students or caseloads that the educator is responsible for and his/her role.
    - **ii.** The educator and evaluator will determine if the indicator will apply to the individual teacher, a team of teachers, a grade level or the whole school.
    - **iii.** The educator and evaluator should identify the unique characteristics of the population of students which would impact student growth (e.g. high absenteeism, highly mobile population in school).
    - **iv.** The educator and evaluator will identify the learning standard to measure: the assessment, data or product for measuring growth; the timeline for instruction and measurement; how baseline will be established; how targets will be set so they are realistic yet rigorous; the strategies that will be used; and the professional development the educator needs to improve their learning to support the areas targeted.
  - **b.** Because some Student and Educator Support Specialists do not have a classroom and may not be involved in direct instruction of students, the educator and evaluator shall agree to appropriate venues for observations and an appropriate rubric for rating practice and performance at the beginning of the school year. The observations will be based on standards when available. Examples of appropriate venues include but are not limited to: observing Student and Educator Support Specialist staff working with small groups of children, working with adults, providing professional development, working with families, participation in team meetings or Planning and Placement Team meetings.
  - **c.** When student, parent and/or peer feedback mechanisms are not applicable to Student and Educator Support Specialists, districts may permit local development of short feedback mechanisms for students, parents and peers specific to particular roles or projects for which the Student and Educator Support Specialists are responsible.

#### PILOT DISTRICTS/CONSORTIA OF DISTRICTS- 2012-13

- o Bethany
- o Branford
- o Bridgeport
- $\circ \quad Columbia/Eastford/Franklin/Sterling\\$
- o Capitol Region Education Council
- o Litchfield/Region #6
- o Norwalk
- Waterford
- o Windham
- o Windsor

# Administrator Evaluation and Support

The Connecticut State Department of Education (CDSE) - designed model for the evaluation and support of administrators in Connecticut is based on the Connecticut Guidelines for Educator Evaluation (Core Requirements), developed by a diverse group of educators in June 2012 and based upon best practice research from around the country. The contents of this document are meant to guide districts in the implementation of Connecticut's System for Educator Evaluation and Development (SEED) Administrator Evaluation and Support model. The CDSE, in consultation with PEAC and the SBE, may continue to refine the tools provided in this document for clarity and ease of use.

#### ADMINISTRATOR EVALUATION AND DEVELOPMENT

# **Purpose and Rationale**

This section of the 2013 SEED Handbook outlines the state model for the evaluation of school and school district administrators in Connecticut. A robust administrator evaluation system is a powerful means to develop a shared understanding of leader effectiveness for the state of Connecticut. The Connecticut administrator evaluation model defines administrator effectiveness in terms of (1) administrator practice (the actions taken by administrators that have been shown to impact key aspects of school life); (2) the results that come from this leadership (teacher effectiveness and student achievement); and (3) the perceptions of the administrator's leadership among key stakeholders in their community.

The model describes four levels of performance for administrators and focuses on the practices and outcomes of **Proficient** administrators. These administrators can be characterized as:

- Meeting expectations as an instructional leader
- Meeting expectations in at least 3 other areas of practice
- Meeting 1 target related to stakeholder feedback
- Meeting state accountability growth targets on tests of core academic subjects
- Meeting and making progress on 3 Student Learning Objectives aligned to school and district priorities
- Having more than 60% of teachers proficient on the student growth portion of their evaluation

The model includes an *exemplary* performance level for those who exceed these characteristics, but exemplary ratings are reserved for those who could serve as a model for leaders across their district or even statewide. A *proficient* rating represents fully satisfactory performance, and it is the rigorous standard expected of most experienced administrators.

This model for administrator evaluation has several benefits for participants and for the broader community. It provides a structure for the ongoing development of principals and other administrators to establish a basis for assessing their strengths and growth areas so they have the feedback they need to get better. It also serves as a means for districts to hold themselves accountable for ensuring that every child in their district attends a school with effective leaders.

As noted, the model applies to all administrators holding an 092 endorsement. Because of the fundamental role that principals play in building strong schools for communities and students, and because their leadership has a significant impact on outcomes for students, the descriptions and examples focus on principals. However, where there are design differences for assistant principals and central office administrators, the differences are noted.

#### SYSTEM OVERVIEW

# **Administrator Evaluation and Support Framework**

The evaluation and support system consists of multiple measures to paint an accurate and comprehensive picture of administrator performance. All administrators will be evaluated in four components, grouped into two major categories: Leadership Practice and Student Outcomes.

- 1. Leadership Practice Related Indicators: An evaluation of the core leadership practices and skills that positively affect student learning. This category is comprised of two components:
  - (a) **Observation of Leadership Performance and Practice (40%)** as defined in the Common Core of Leading (CCL): Connecticut School Leadership Standards.
  - (b) Stakeholder Feedback (10%) on leadership practice through surveys.
- **2. Student Outcomes Related Indicators:** An evaluation of an administrator's contribution to student academic progress, at the school and classroom level. This category is comprised of two components:
  - (a) **Student Learning (45%)** assessed in equal weight by: (a) progress on the academic learning measures in the state's accountability system for schools and (b) performance and growth on locally-determined measures.
  - (b) **Teacher Effectiveness Outcomes (5%)** as determined by an aggregation of teachers' success with respect to Student Learning Objectives (SLOs)

Scores from each of the four components will be combined to produce a summative performance rating of Exemplary, Proficient, Developing or Below Standard. The performance levels are defined as:

- **Exemplary** Substantially exceeding indicators of performance
- **Proficient** Meeting indicators of performance
- **Developing** Meeting some indicators of performance but not others
- **Below Standard** Not meeting indicators of performance

#### **Process and Timeline**

This section describes the process by which administrators and their evaluators collect evidence about practice and results over the course of a year, culminating with a final rating and recommendations for continued improvement. The annual cycle (see **Figure 1** on the next page) allows for flexibility in implementation and lends itself well to a meaningful and doable process. Often the evaluation process can devolve into a checklist of compliance activities that do little to foster improvement and leave everyone involved frustrated. To avoid this, the model encourages two things:

1. That evaluators prioritize the evaluation process, spending more and better time in schools observing practice and giving feedback; and

2. That both administrators and evaluators focus on the depth and quality of the interactions that occur in the process, not just on completing the steps.

Each administrator participates in the evaluation process as a cycle of continuous improvement. The cycle is the centerpiece of state guidelines designed to have all educators play a more active, engaged role in their professional growth and development. For every administrator, evaluation begins with goal-setting for the school year, setting the stage for implementation of a goal-driven plan. The cycle continues with a Mid-Year Formative Review, followed by continued implementation. The latter part of the process offers administrators a chance to self-assess and reflect on progress to date, a step that informs the summative evaluation. Evidence from the summative evaluation and self-assessment become important sources of information for the administrator's subsequent goal setting, as the cycle continues into the subsequent year.

Superintendents can determine when the cycle starts. For example, many will want their principals to start the self-assessment process in the spring in order for goal-setting and plan development to take place prior to the start of the next school year. Others may want to concentrate the first steps in the summer months.

Goal-Setting & Planning
 Orientation on process
 Goal-setting and plan development
 Prior to School Year
 Mid-Year Review
 Review goals and performance to date
 Mid-year formative review
 Preliminary summative assessment\*
 Spring/End-of-Year

Figure 1: This is a typical timeframe:

#### **Step 1: Orientation and Context-Setting**

To begin the process, the administrator needs five things to be in place:

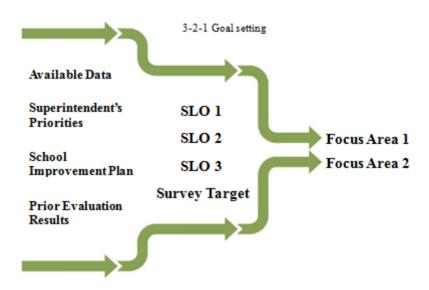
- 1. Student learning data are available for review by the administrator and the state has assigned the school a School Performance Index (SPI) rating.
- 2. Stakeholder survey data are available for review by the administrator.
- 3. The superintendent has communicated his/her student learning priorities for the year.
- 4. The administrator has developed a school improvement plan that includes student learning goals.
- 5. The evaluator has provided the administrator with this document in order to orient her/him to the evaluation process.

<sup>\*</sup>Summative assessment to be finalized in August

Only #5 is required by the approved Guidelines for Educator Evaluation, but the data from #1-4 are essential to a robust goal-setting process.

#### **Step 2: Goal-Setting and Plan Development**

Before a school year starts, administrators identify three Student Learning Objectives (SLOs) and one survey target, drawing on available data, the superintendent's priorities, their school improvement plan and prior evaluation results (where applicable). They also determine two areas of focus for their practice. This is referred to as "3-2-1 goal-setting."



Administrators should start with the outcomes they want to achieve. This includes setting three SLOs (see **page 69** for details) and one target related to stakeholder feedback (see **page 64** for details).

Then administrators identify the areas of focus for their practice *that will help them accomplish* their SLOs and survey targets, choosing from among the elements of the Connecticut School Leadership Standards. While administrators are rated on all six Performance Expectations, administrators are not expected to focus on improving their practice in all areas in a given year. Rather, they should identify two specific focus areas of growth to facilitate professional conversation about their leadership practice with their evaluator. It is likely that at least one and perhaps both, of the practice focus areas will be in instructional leadership, given its central role in driving student achievement. What is critical is that the administrator can connect improvement in the practice focus areas to the outcome goals and survey targets, creating a logical through-line from practice to outcomes.

Next, the administrator and the evaluator meet to discuss and agree on the selected outcome goals and practice focus areas. This is an opportunity to discuss the administrator's choices and to explore questions such as:

• Are there any assumptions about specific goals that need to be shared because of the local school context?

- Are there any elements for which proficient performance will depend on factors beyond the control of the principals? If so, how will those dependencies be accounted for in the evaluation process?
- What are the sources of evidence to be used in assessing an administrator's performance?

The evaluator and administrator also discuss the appropriate resources and professional learning needs to support the administrator in accomplishing his/her goals. Together, these components — the goals, the practice areas and the resources and supports — comprise an individual's evaluation and support plan. In the event of any disagreement, the evaluator has the authority and responsibility to finalize the goals, supports and sources of evidence to be used. **The following completed form represents a sample evaluation and support plan.** 

The focus areas, goals, activities, outcomes and timeline will be reviewed by the administrator's evaluator prior to beginning work on the goals. The evaluator may suggest additional goals as appropriate.

#### DO YOU HAVE A GOOD EVALUATION PLAN?

Here are some questions to consider in assessing whether an administrator's evaluation and support plan is likely to drive continuous improvement:

- 1. Are the goals clear and measurable so that you will know whether the administrator has achieved them?
- 2. Can you see a through-line from district priorities to the school improvement plan to the evaluation and support plan?
- 3. Do the practice focus areas address growth needs for the administrator? Is at least one of the focus areas addressing instructional leadership?

# 8/14/2013

# SAMPLE EVALUATION AND SUPPORT PLAN

Administrator Name	Evaluator's Name

# School

Key Findings from Student Achievement and Stakeholder Survey Data	Outcome Goals 3 SLOs and 1 Survey	Leadership Practice Focus Areas (2)	Strategies	Monitoring Activities and Evidence of Success	Additional Skills, Knowledge and Support Needed	Timeline for Measuring Goal Outcomes
ELL Cohort Graduation Rate is 65% and the extended graduation rate is 70%.  80% of students complete 10th grade with 12 credits.  87% of 10th graders are proficient in reading, as evidenced by CAPT scores.  75% of students report that teachers present material in a way that is easy for them to understand and learn from.	SLO 1: Increase ELL cohort graduation rate by 2% and the extended graduation rate by 3%.  SLO 2: 90% of students complete 10th grade with 12 credits.  SLO 3: 95% of students are reading at grade level at the end of 10th grade.  Survey 1: Students are taught in a way that meets their diverse learning needs.	Focus Area 1: Use assessments, data systems and accountability strategies to improve achievement, monitor and evaluate progress, close achievement gaps and communicate progress. (PE: 2, E: C)  Focus Area 2: Improve instruction for the diverse needs of all students; and collaboratively monitor and adjust curriculum and instruction. (PE: 2, E B)	Use current data to provide regular updates to families on student progress and needs for improvement.  Ensure students have access to resources and opportunities that extend learning beyond the classroom walls.  Provide staff the necessary resources to use evidence-based strategies and instructional practices to meet the diverse learning needs of their students.	ELL graduation rate increases by 2% over last year and the extended graduation rate increases by 3%.  90% of students have at least 12 credits when entering the 11th grade.  Summative assessments indicate that 95% of students are reading on grade level at the end of 10th grade.  90% of students report by survey response that teachers present material in a way they can understand and learn from.	Support needed in reaching out to the ELL student population to increase awareness of the graduation requirements and benefits.  Work with school scheduler to ensure students are enrolled in credit earning courses in 9th and 10th grades.	2013-14 school year

#### **Step 3: Plan Implementation and Evidence Collection**

As the administrator implements the plan, he/she and the evaluator both collect evidence about the administrator's practice. For the evaluator, this must include at least two and preferably more, school site visits. Periodic, purposeful school visits offer critical opportunities for evaluators to observe, collect evidence and analyze the work of school leaders. At a minimum, fall, winter and spring visits to the school leader's work site will provide invaluable insight into the school leader's performance and offer opportunities for ongoing feedback and dialogue.

Unlike visiting a classroom to observe a teacher, school visits to observe administrator practice can vary significantly in length and setting (see box on page 52 for some examples). It is recommended that evaluators plan visits carefully to maximize the opportunity to gather evidence relevant to an administrator's practice focus areas. Further, central to this process is providing meaningful feedback based on observed practice: see the SEED website for forms that evaluators may use in recording observations and providing feedback. Evaluators should provide timely feedback after each visit.

Besides the school visit requirement, there are no prescribed evidence requirements. The model relies on the professional judgment of the administrator and evaluator to determine appropriate sources of evidence and ways to collect evidence.

Building on the sample evaluation and support plan on page 52, this administrator's evaluator may want to consult the following sources of evidence to collect information about the administrator in relation to his or her focus areas and goals:

- Data systems and reports for student information
- Artifacts of data analysis and plans for response
- Observations of teacher team meetings
- Observations of administrative/leadership team meetings
- Observations of classrooms where the administrator is present
- Communications to parents and community
- Conversations with staff
- Conversations with students
- Conversations with families

Further, the evaluator may want to establish a schedule of school visits with the administrator to collect evidence and observe the administrator's work. The first visit should take place near the beginning of the school year to ground the evaluator in the school context and the administrator's evaluation and support plan. Subsequent visits might be planned at 2-to 3-month intervals.

A note on the frequency of school site observations: State guidelines call for an administrator's evaluation to include:

- 2 observations for each administrator.
- 4 observations for any administrator new to their district, school, the profession or who has received ratings of *developing* or *below standard*.

School visits should be frequent, purposeful and adequate for sustaining a professional conversation about an administrator's practice.

#### **Step 4: Mid-Year Formative Review**

Midway through the school year (especially at a point when interim student assessment data are available for review) is an ideal time for a formal check-in to review progress. In preparation for meeting:

- The administrator analyzes available student achievement data and considers progress toward outcome goals.
- The evaluator reviews observation and feedback forms to identify key themes for discussion.

The administrator and evaluator hold a Mid-Year Formative Conference, with explicit discussion of progress toward student learning targets, as well as any areas of performance related to standards of performance and practice. The meeting is also an opportunity to surface any changes in the context (e.g., a large influx of new students) that could influence accomplishment of outcome goals; goals may be changed at this point. Mid-Year Conference Discussion Prompts are available on the SEED website.

#### **Step 5: Self-Assessment**

In the spring, the administrator takes an opportunity to assess his/her practice on all 18 elements of the CCL: Connecticut School Leadership Standards. For each element, the administrator determines whether he/she:

- Needs to grow and improve practice on this element;
- Has some strengths on this element but needs to continue to grow and improve;
- Is consistently effective on this element; or
- Can empower others to be effective on this element.

The administrator should also review his/her focus areas and determine if he/she considers him/herself on track or not.

In some evaluation systems, self-assessment occurs later in the process after summative ratings but before goal setting for the subsequent year. In this model the administrator submits a self-assessment prior to the End-of-Year Summative Review as an opportunity for the self-reflection to inform the summative rating.

#### **Step 6: Summative Review and Rating**

The administrator and evaluator meet in the late spring to discuss the administrator's self-assessment and all evidence collected over the course of the year. While a formal rating follows this meeting, it is recommended that evaluators use the meeting as an opportunity to convey strengths, growth areas and their probable rating. After the meeting, the evaluator assigns a rating based on all available evidence.

The evaluator completes the summative evaluation report, shares it with the administrator and adds it to the administrator's personnel file with any written comments attached that the administrator requests to be added within two weeks of receipt of the report.

Summative ratings must be completed for all administrators by June 30 of a given school year. Should state standardized test data not yet be available at the time of a final rating, a rating must be completed based on evidence that is available. When the summative rating for an administrator may be significantly impacted by state standardized test data or teacher effectiveness ratings, the evaluator should recalculate the administrator's summative rating when the data is available and submit the adjusted rating no later than September 15. This adjustment should take place before the start of the new school year so that prior year results can inform goal setting in the new school year.

**Initial ratings** are based on all available data and are made in the spring so that they can be used for any employment decisions as needed. Since some components may not be completed at this point, here are rules of thumb to use in arriving at a rating:

- If stakeholder survey results are not yet available, then the observation of practice rating should count for 50% of the preliminary rating.
- If the teacher effectiveness outcomes ratings are not yet available, then the student learning measures should count for 50% of the preliminary rating.
- If the state accountability measures are not yet available, then the Student Learning Objectives should count for the full assessment of student learning.
- If none of the summative student learning indicators can yet be assessed, then the evaluator should examine the most recent interim assessment data to assess progress and arrive at an assessment of the administrator's performance on this component.

#### LEADERSHIP PRACTICE RELATED INDICATORS

The Leadership Practice Related Indicators evaluate the administrator's knowledge of a complex set of skills and competencies and how these are applied in leadership practice. It is comprised of two components:

- Observation of Leadership Practice, which counts for 40%; and
- Stakeholder Feedback, which counts for 10%.

# **Component #1: Observation of Leadership Practice (40%)**

An assessment of an administrator's leadership practice – by direct observation of practice and the collection of other evidence – is 40% of an administrator's summative rating.

Leadership practice is described in the <u>CCL</u>: <u>Connecticut School Leadership Standards</u>, adopted by the Connecticut State Board of Education in June of 2012, which use the national Interstate School Leaders Licensure Consortium (ISLLC) standards as their foundation and define effective administrative practice through six performance expectations.

- 1. Vision, Mission and Goals: Education leaders ensure the success and achievement of all students by guiding the development and implementation of a shared vision of learning, a strong organizational mission and high expectations for student performance.
- **2. Teaching and Learning:** *Education leaders ensure the success and achievement of all students by monitoring and continuously improving teaching and learning.*
- **3. Organizational Systems and Safety:** *Education leaders ensure the success and achievement of all students by managing organizational systems and resources for a safe, high-performing learning environment.*
- **4. Families and Stakeholders:** Education leaders ensure the success and achievement of all students by collaborating with families and stakeholders to respond to diverse community interests and needs and to mobilize community resources.
- **5. Ethics and Integrity:** *Education leaders ensure the success and achievement of all students by being ethical and acting with integrity.*
- **6. The Education System:** *Education leaders ensure the success and achievement of all students and advocate for their students, faculty and staff needs by influencing systems of political, social, economic, legal and cultural contexts affecting education.*

All six of these performance expectations contribute to successful schools, but research shows that some have a bigger impact than others. In particular, improving teaching and learning is at the core of what effective educational leaders do. As such, **Performance Expectation 2** (**Teaching and Learning**) comprises approximately half of the leadership practice rating and the other five performance expectations are equally weighted.



**Figure 3:** Leadership Practice – 6 Performance Expectations

These weightings should be consistent for all principals and central office administrators. For assistant principals and other school-based 092 certificate holders in non-teaching roles, the six performance expectations are weighed equally, reflecting the need for emerging leaders to develop the full set of skills and competencies in order to assume greater responsibilities as they move forward in their careers. While assistant principals' roles and responsibilities vary from school to school, creating a robust pipeline of effective principals depends on adequately preparing assistant principals for the principalship.

In order to arrive at these ratings, administrators are measured against the <u>Common Core of Leading (CCL) Leader Evaluation Rubric</u> which describes leadership actions across four performance levels for each of the six performance expectations and associated elements. The four performance levels are:

• **Exemplary**: The Exemplary Level focuses on the concepts of developing capacity for action and leadership beyond the individual leader. Collaboration and involvement from a wide range of staff, students and stakeholders is prioritized as appropriate in

distinguishing Exemplary performance from Proficient performance.

- **Proficient**: The rubric is anchored at the Proficient Level using the indicator language from the Connecticut School Leadership Standards. The specific indicator language is highlighted in **bold** at the Proficient level.
- Developing: The Developing Level focuses on leaders with a general knowledge of leadership practices but most of those practices do not necessarily lead to positive results.
- **Below Standard**: The Below Standard Level focuses on a limited understanding of leadership practices and general inaction on the part of the leader.

Two key concepts, indicated by bullets, are often included as indicators. Each concept demonstrates a continuum of performance across the row, from *below standard* to *exemplary*.

<u>Examples of Evidence</u> are provided for each element of the rubric. While these Examples of Evidence can be a guide for evaluator training and discussion, they are only examples and should not be used as a checklist. As evaluators learn and use the rubric, they should review these Examples of Evidence and generate additional examples from their own experience that could also serve as evidence of Proficient practice.

See **Figure 4**, page 61 for an excerpt from the rubric.

#### STRATEGIES FOR USING THE CCL Evaluation Rubric:

**Helping administrators get better:** The rubric is designed to be developmental in use. It contains a detailed continuum of performance for every indicator within the CCL: Connecticut School Leadership Standards in order to serve as a guide and resource for school leaders and evaluators to talk about practice, identify specific areas for growth and development, and have language to use in describing what improved practice would be.

**Making judgments about administrator practice:** In some cases, evaluators may find that a leader demonstrates one level of performance for one concept and a different level of performance for a second concept within a row. In those cases, the evaluator will use judgment to decide on the level of performance for that particular indicator.

Assigning ratings for each performance expectation: Administrators and evaluators will not be required to complete this rubric at the Indicator level for any self-assessment or evaluation process. Evaluators and administrators will review performance and complete evaluation detail at the Performance Expectation level and may discuss performance at the Element level, using the detailed Indicator rows as supporting information as needed. As part of the evaluation process, evaluators and school leaders should identify a few specific areas for ongoing support and growth.

Assessing the practice of administrators other than principals: All indicators of the evaluation rubric may not apply to assistant principals or central office administrators. Districts may generate ratings using evidence collected from applicable indicators in the CCL: Connecticut School Leadership Standards.

SEED: Connecticut's System for Educator Evaluation and Development State Model

Figure 4: An excerpt from the CCL Leader Evaluation Rubric

Education leaders ensure the success and achievement of all students by guiding the development and implementation of a shared vision of learning, a strong organizational mission and high expectations for student performance.

# Element A: High Expectations for All Leaders\* ensure that the creation of the vision, mission and goals establishes high expectations for all students and staff\*\*.

# The Leader...

Indicator	Below Standard	Developing	Proficient	Exemplary
1. Information & analysis shape vision, mission and goals	relies on their own knowledge and assumptions to shape school-wide vision, mission and goals.	uses data to set goals for students. shapes a vision and mission based on basic data and analysis.	uses varied sources of information and analyzes data about current practices and outcomes to shape a vision, mission and goals.	uses a wide range of data to inform the development of and to collaboratively track progress toward achieving the vision, mission and goals.
2. Alignment to policies	does not align the school's vision, mission and goals to district, state or federal policies.	establishes school vision, mission and goals that are partially aligned to district priorities.	aligns the vision, mission and goals of the school to district, state and federal policies.	builds the capacity of all staff to ensure the vision, mission and goals are aligned to district, state and federal policies.

<sup>\*</sup>Leader: Connecticut School Leaders who are employed under their immediate administrator 092 certificate (e.g., curriculum coordinator, principal, assistant principal, department head and other supervisory positions.)

<sup>\*\*</sup>Staff: All educators and non-certified staff

#### **Arriving at a Leadership Practice Summative Rating**

Summative ratings are based on the evidence for each performance expectation in the CCL: Connecticut School Leadership Standards. Evaluators collect written evidence about and observe the administrator's leadership practice across the six performance expectations described in the rubric. Specific attention is paid to leadership performance areas identified as needing development.

This is accomplished through the following steps, undertaken by the administrator being evaluated and by the evaluator completing the evaluation:

The administrator and evaluator meet for a Goal-Setting Conference to identify focus areas for development of the administrator's leadership practice.

- 1. The administrator collects evidence about his/her practice and the evaluator collects evidence about administrator practice with a particular emphasis on the identified focus areas for development. Evaluators of administrators must conduct at least two school site observations for any administrator and should conduct at least four school site observations for administrators who are new to their district, school, the profession or who have received ratings of developing or below standard.
- 2. The administrator and evaluator hold a Mid-Year Formative Conference with a focused discussion of progress toward proficiency in the focus areas identified as needing development.
- 3. Near the end of the school year, the administrator reviews all information and data collected during the year and completes a summative self-assessment for review by the evaluator, identifying areas of strength and continued growth, as well as progress on the focus areas.
- 4. The evaluator and the administrator meet to discuss all evidence collected to date. Following the conference, the evaluator uses the preponderance of evidence to assign a summative rating of *exemplary, proficient, developing* or *below standard* for each performance expectation. Then the evaluator assigns a total practice rating based on the criteria in the chart below and generates a summary report of the evaluation before the end of the school year.

SEED: Connecticut's System for Educator Evaluation and Development State Model

# **Principals and Central Office Administrators:**

Exemplary	Proficient	Developing	Below Standard
Exemplary on Teaching and Learning +  Exemplary on at least 2 other performance expectations +  No rating below Proficient on any performance expectation	At least <i>Proficient</i> on Teaching and Learning +  At least <i>Proficient</i> on at least 3 other performance expectations +  No rating below <i>Developing</i> on any performance	At least <i>Developing</i> on Teaching and Learning +  At least <i>Developing</i> on at least 3 other performance expectations	Below Standard on Teaching and Learning or Below Standard on at least 3 other performance expectations
	expectation		

# **Assistant Principals and Other School-Based Administrators:**

Exemplary	Proficient	Developing	Below Standard
Exemplary on at least half of measured performance expectations +	At least <i>Proficient</i> on at least a majority of performance expectations +	At least <i>Developing</i> on at least a majority of performance expectations	Below Standard on at least half of performance expectations
No rating below <i>Proficient</i> on any performance expectation	No rating below Developing on any performance expectation		

# Component #2: Stakeholder Feedback (10%)

Feedback from stakeholders – assessed by administration of a survey with measures that align to the <u>CCL</u>: <u>Connecticut School Leadership Standards</u> – is 10% of an administrator's summative rating.

For each administrative role, the stakeholders surveyed should be those in the best position to provide meaningful feedback. For school-based administrators, stakeholders solicited for feedback <u>must</u> include teachers and parents, but may include other stakeholders (e.g., other staff, community members, students, etc.). If surveyed populations include students, they can provide valuable input on school practices and climate for inclusion in evaluation of school-based administrative roles.

#### **Applicable Survey Types**

There are several types of surveys – some with broader application for schools and districts – that align generally with the areas of feedback that are relevant for administrator evaluation. These include:

- Leadership practice surveys focus directly on feedback related to a leader's performance and the impact on stakeholders. Leadership Practice Surveys for principals and other administrators are available and there are also a number of instruments that are not specific to the education sector, but rather probe for information aligned with broader leadership competencies that are also relevant to Connecticut administrators' practice. Typically, leadership practice surveys for use in principal evaluations collect feedback from teachers and other staff members.
- School practice surveys capture feedback related to the key strategies, actions and events at a school. They tend to focus on measuring awareness and impact from stakeholders, which can include faculty and staff, students, and parents.
- **School climate surveys** cover many of the same subjects as school practice surveys but are also designed to probe for perceptions from stakeholders on the school's prevailing attitudes, standards and conditions. They are typically administered to all staff as well as to students and their family members.

To ensure that districts use effective survey instruments in the administrator evaluation process, and to allow educators to share results across district boundaries, the CSDE has adopted recommended survey instruments as part of the SEED state model for administrator evaluation and support. Panorama Education developed the surveys for use in the State of Connecticut, and districts are strongly encouraged to use these state model surveys.

See the SEED website for examples of each type of survey as well as sample questions that align to the CCL: Connecticut School Leadership Standards. See the SEED website for Panorama Education surveys.

The survey(s) selected by a district for gathering feedback must be valid (that is, the instrument measures what it is intended to measure) and reliable (that is, the use of the instrument is consistent among those using it and is consistent over time). In order to minimize the burden on schools and stakeholders, the surveys chosen need not be implemented exclusively for purposes of administrator evaluation, but may have broader application as part of teacher evaluation systems,

school-or district-wide feedback and planning or other purposes. Adequate participation and representation of school stakeholder population is important; there are several strategies districts may choose to use to ensure success in this area, including careful timing of the survey during the year, incentivizing participation and pursuing multiple means of soliciting responses.

Any survey selected must align to some or all of the CCL: Connecticut School Leadership Standards, so that feedback is applicable to measuring performance against those standards. In most cases, only a subset of survey measures will align explicitly to the Leadership Standards, so administrators and their evaluators are encouraged to select relevant portions of the survey's results to incorporate into the evaluation and support model.

For each administrative role, stakeholders providing feedback might include:

#### SCHOOL-BASED ADMINISTRATORS

#### **Principals:**

All family members All teachers and staff members All students

#### **Assistant Principals and other school-based administrators:**

All or a subset of family members All or a subset of teachers and staff members All or a subset of students

#### CENTRAL OFFICE ADMINISTRATORS

#### Line managers of instructional staff (e.g., Assistant/Regional Superintendents):

Principals or principal supervisors Other direct reports Relevant family members

# Leadership for offices of curriculum, assessment, special services and other central academic functions:

Principals
Specific subsets of teachers
Other specialists within the district
Relevant family members

# Leadership for offices of finance, human resources and legal/employee relations offices and other central shared services roles

Principals
Specific subsets of teachers
Other specialists within the district

#### **Stakeholder Feedback Summative Rating**

Ratings should reflect the degree to which an administrator makes growth on feedback measures, using data from the prior year or beginning of the year as a baseline for setting a growth target.

Exceptions to this include:

- Administrators with high ratings already, in which case, the rating should reflect the degree to which measures remain high.
- Administrators new to the role, in which case, the rating should be based on a reasonable target, using district averages or averages of schools in similar situations.

This is accomplished in the following steps, undertaken by the administrator being evaluated and reviewed by the evaluator:

- 1. Select appropriate survey measures aligned to the CCL: Connecticut School Leadership Standards.
- **2.** Review baseline data on selected measures, which may require a fall administration of the survey in year one.
- **3.** Set 1 target for growth on selected measures (or performance on selected measures when growth is not feasible to assess or performance is already high).
- **4.** Later in the school year, administer surveys to relevant stakeholders.
- **5.** Aggregate data and determine whether the administrator achieved the established target.
- **6.** Assign a rating, using this scale:

Exemplary	Proficient	Developing	Below Standard
Substantially exceeded target	Met target	Made substantial progress but did not meet target	Made little or no progress against target

Establishing what results in having "substantially exceeded" the target or what constitutes "substantial progress" is left to the discretion of the evaluator and the administrator being evaluated in the context of the target being set. However, more than half of the rating of an administrator on stakeholder feedback must be based on an assessment of improvement over time.

#### **EXAMPLES OF SURVEY APPLICATIONS**

#### Example #1:

**School #1** has mid-range student performance results and is working diligently to improve outcomes for all students. As part of a district-wide initiative, the school administers a climate survey to teachers, students and family members. The results of this survey are applied broadly to inform school and district planning as well as administrator and teacher evaluations. Baseline data from the previous year's survey show general high performance with a few significant gaps in areas aligned to the CCL: Connecticut School Leadership Standards. The principal, district Superintendent and the school leadership team selected one area of focus – building expectations for student achievement – and the principal identified leadership actions related to this focus area which are aligned with the Leadership Standards. At the end of the year, survey results showed that, although improvement was made, the school failed to meet its target.

Measure and Target	Results (Target met?)
Percentage of teachers and family members agreeing or strongly agreeing with the statement "Students are challenged to meet high expectations at the school" would increase from 71% to 77%.	No; results at the end of the year showed an increase of 3% to 74% of respondents agreeing or strongly agreeing with the statement.

Stakeholder Feedback Rating: "Developing"

#### Example #2:

**School #2** is a low-performing school in a district that has purchased and implemented a 360° tool measuring a principal's leadership practice which collects feedback from teachers, the principal and the principal's supervisor. The resulting scores from this tool are incorporated in the district's administrator evaluation and support system as stakeholder input.

Baseline data from the prior year reflects room for improvement in several areas and the principal, her supervisor and the school leadership team decides to focus on ensuring a safe, high performing learning environment for staff and students (aligned with Performance Expectation #3). Together, the principal and her supervisor focus on the principal's role in establishing a safe, high-performing environment and identify skills to be developed that are aligned to this growth area. They then set a target for improvement based on specific measures in the survey, aiming for an increase of 7% in the number of stakeholders who agreed or strongly agreed that that there was growth in the identified area. Results at the end of the school year show that the principal had met her target, with an increase of 9%.

Measure and Target	Results (Target met?)		
Percentage of teachers, family members and other respondents agreeing or strongly agreeing that the principal had taken effective action to establish a safe, effective learning environment would increase from 71% to 78%.	Yes; results at the end of the year showed an increase of 9% to 80% of respondents agreeing or strongly agreeing.		
Stakeholder Feedback Rating: "Proficient"			

#### STUDENT OUTCOMES RELATED INDICATORS

The Student Outcomes Related Indicators capture the administrator's impact on student learning and comprise half of the final rating.

Student Related Indicators includes two components:

- Student Learning, which counts for 45%; and
- Teacher Effectiveness Outcomes, which counts for 5%.

#### **Component #3: Student Learning (45%)**

Student learning is assessed in equal weight by: (a) performance and progress on the academic learning measures in the state's accountability system for schools and (b) performance and growth on locally-determined measures. Each of these measures will have a weight of 22.5% and together they will account for 45% of the administrator's evaluation.

### **State Measures of Academic Learning**

With the state's new school accountability system, a school's SPI—an average of student performance in all tested grades and subjects for a given school—allows for the evaluation of school performance across all tested grades, subjects and performance levels on state tests. The goal for all Connecticut schools is to achieve an SPI rating of 88, which indicates that on average all students are at the 'target' level.

Currently, the state's accountability system<sup>6</sup> includes two measures of student academic learning:

- 1. School Performance Index (SPI) progress changes from baseline in student achievement on Connecticut's standardized assessments [Connecticut Mastery Test (CMT) and the Connecticut Academic Performance Test (CAPT)].
- 2. SPI progress for student subgroups changes from baseline in student achievement for subgroups on Connecticut's standardized assessments.

For a complete <u>definition of Connecticut's measures of student academic learning</u>, including a definition of the SPI see the SEED website.

Yearly goals for student achievement should be based on approximately 1/12 of the growth needed to reach 88, capped at 3 points per year. See below for a sample calculation to determine the SPI growth target for a school with an SPI rating of 52.

<sup>&</sup>lt;sup>6</sup> Note: All of the current academic learning measures in the state accountability system assess status achievement of students or changes in status achievement from year to year. There are no true growth measures. If the state adds a growth measure to the accountability model, it is recommended that it count as 50% of a principal's state academic learning rating in Excelling schools, 60% in Progressing and Transition schools, and 70% in Review and Turnaround schools.

$$\frac{88 - 52}{12} = 3$$

Evaluation ratings for administrators on these state test measures are generated as follows:

Step 1: Ratings of SPI Progress are applied to give the administrator a score between 1 and 4, using the table below:

SPI Progress (all students and subgroups)

SPI>=88	Did not Maintain	Maintain		
	1	4		
SPI<88	< 50% target progress	50-99% target progress	100-125% target progress	> 125% target progress
	1	2	3	4

NOTE: Administrators who work in schools with two SPIs will use the average of the two SPI ratings to apply for their score.

Step 2: Scores are weighted to emphasize improvement in schools below the State's SPI target of 88 and to emphasize subgroup progress and performance in schools above the target. While districts may weigh the two measures according to local priorities for administrator evaluation, the following weights are recommended:

SPI Progress	100% minus subgroup %
SPI Subgroup Progress	10% per subgroup; up to 50%

<sup>\*</sup> Subgroup(s) must exist in year prior and in year of evaluation

Below is a sample calculation for a school with two subgroups:

Measure	Score	Weight	Summary Score
SPI Progress	3	.8	2.4
SPI Subgroup 1 Progress	2	.1	.2
SPI Subgroup 2 Progress	2	.1	.2
		Total	2.8

**Step 3:** The weighted scores in each category are summed, resulting in an overall state test rating that is scored on the following scale:

Exemplary	Proficient	Developing	Below Standard
At or above 3.5	2.5 to 3.4	1.5 to 2.4	Less than 1.5

All protections related to the assignment of school accountability ratings (e.g., the minimum number of days a student must be enrolled in order for that student's scores to be included in an accountability measure) shall apply to the use of state test data for administrator evaluation.

For any school that does not have tested grades (such as a K-2 school), the entire 45% of an administrator's rating on student learning indictors is based on the locally-determined indicators described below.

#### **Locally-Determined Measures (Student Learning Objectives)**

Administrators establish three Student Learning Objectives (SLOs) on measures they select. In selecting measures, certain parameters apply:

- All measures must align to Common Core State Standards and Connecticut Content Standards. In instances where there are no such standards that apply to a subject/grade level, districts must provide evidence of alignment to research-based learning standards.
- At least one of the measures must focus on student outcomes from subjects and/or grades not assessed on state-administered assessments.
- For administrators in high school, one measure must include the cohort graduation rate and the extended graduation rate, as defined in the State's approved application for flexibility under the Elementary and Secondary Education Act. All protections related to the assignment of school accountability ratings for cohort graduation rate and extended graduation rate shall apply to the use of graduation data for principal evaluation.
- For administrators assigned to a school in "review" or "turnaround" status, indicators will align with the performance targets set in the school's mandated improvement plan.

	SLO 1	SLO 2	SLO 3
Elementary or Middle School Principal	Non-tested subjects or grades	Broad discretion	
High School Principal	Graduation (meets the non-tested grades or subjects requirement)	Broad discretion	
Elementary or Middle School AP	Non-tested subjects or grades	levels or subjects, cor	subset of teachers, grade

High School AP	Graduation  (meets the non-tested grades or subjects requirement)	Broad discretion: Indicators may focus on student results from a subset of teachers, grade levels or subjects, consistent with the job responsibilities of the assistant principal being evaluated.	
Central Office Administrator	(meets the non-tested grades or subjects requirement) Indicators may be based on results in the group of schools, group of students or subject area most relevant to the administrator's job responsibilities, or on district-wide student learning results.		

Beyond these parameters, administrators have broad discretion in selecting indicators, including, but not limited to:

- Student performance or growth on state-administered assessments and/or district-adopted assessments not included in the state accountability measures (e.g., commercial content area assessments, Advanced Placement examinations, International Baccalaureate examinations).
- Students' progress toward graduation in the school using strong predictive indicators, including but not limited to 9th and/or 10th grade credit accumulation and/or the percentage of students that pass 9th and/or 10th grade subjects most commonly associated with graduation.
- Students' performance or growth on school-or classroom-developed assessments in subjects and grade levels for which there are not available state assessments.

Below are a few examples of indicators, goals and SLOs for administrators:

Grade level	SLO
2nd Grade	Among second graders who remain enrolled in school and in good attendance from September to May, 80% will make at least one year's growth in reading as measured by MAP/NWEA assessments.
Middle School Science	78% of students will attain <i>proficient</i> or higher on the science inquiry strand of the CMT in May.
High School	9th grade students will accumulate sufficient credits to be in good standing as sophomores by June.
Central Office Administrator	By June 1, 2014, the percentage of grade 3 students across the district (in all 5 elementary schools) reading at or above grade level will improve from 78% to 85%. (Curriculum Coordinator)

The process for selecting measures and creating SLOs should strike a balance between alignment to district student learning priorities and a focus on the most significant school-level student learning needs. To do so, it is critical that the process follow a pre-determined timeline.

- First, the district establishes student learning priorities for a given school year based on available data. These may be a continuation for multi-year improvement strategies or a new priority that emerges from achievement data.
- The administrator uses available data to craft an improvement plan for the school/area. This is done in collaboration with other stakeholders and includes a manageable set of clear student learning targets.
- The administrator chooses student learning priorities for her/his own evaluation that are (a) aligned to district priorities (unless the school is already doing well against those priorities) and (b) aligned with the school improvement plan.
- The administrator chooses measures that best assess the priorities and develops clear and measurable SLOs for the chosen assessments/indicators (see the <u>SLO Form</u> and <u>SLO</u> Quality Test).
- The administrator shares the SLOs with her/his evaluator, informing a conversation designed to ensure that:
  - o The objectives are adequately ambitious.
  - There is adequate data that can be collected to make a fair judgment about whether the administrator met the established objectives.
  - The objectives are based on a review of student characteristics (e.g., mobility, attendance, demographic and learning characteristics) relevant to the assessment of the administrator against the objective.
  - The professional resources are appropriate to supporting the administrator in meeting the performance targets.
- The administrator and evaluator collect interim data on the SLOs to inform a mid-year conversation (which is an opportunity to assess progress and, as needed, adjust targets) and summative data to inform summative ratings.

Based on this process, administrators receive a rating for this portion, as follows

Exemplary	Proficient	Developing	Below Standard
Met all 3 objectives and substantially exceeded at least 2 targets	Met 2 objectives and made at least substantial progress on the 3rd	Met 1 objective and made substantial progress on at least 1 other	Met 0 objectives  OR  Met 1 objective and did not make substantial progress on either of the other 2

# **Arriving at Student Learning Summative Rating**

To arrive at an overall student learning rating, the ratings for the state assessment and the locally-determined ratings in the two components are plotted on this matrix:

		State Measures of Academic Learning			
		4	3	2	1
es of	4	Rate Exemplary	Rate Exemplary	Rate Proficient	Gather further information
Locally Determined Measures of Academic Learning	3	Rate Exemplary	Rate Proficient	Rate Proficient	Rate Developing
y Determined Measu Academic Learning	2	Rate Proficient	Rate Proficient	Rate Developing	Rate Developing
Locall	1	Gather further information	Rate Developing	Rate Developing	Rate Below Standard

# **Component #4: Teacher Effectiveness Outcomes (5%)**

Teacher effectiveness outcomes – as measured by an aggregation of teachers' student learning objectives (SLOs) – make up 5% of an administrator's evaluation.

Improving teacher effectiveness outcomes is central to a administrator's role in driving improved student learning. That is why, in addition to measuring the actions that administrators take to increase teacher effectiveness – from hiring and placement to ongoing professional learning to feedback on performance – the administrator evaluation and support model also assesses the outcomes of all of that work.

As part of Connecticut's teacher evaluation state model, teachers are assessed in part on their accomplishment of SLOs. This is the basis for assessing administrators' contribution to teacher effectiveness outcomes. In order to maintain a strong focus on teachers setting ambitious SLOs for their evaluation, it is imperative that evaluators of administrators discuss with the administrator their strategies in working with teachers to set SLOs. Without attention to this issue, there is a substantial risk of administrators not encouraging teachers to set ambitious SLOs.

Exemplary	Proficient	Developing	Below Standard
exemplary on the student learning objectives portion of	exemplary on the student learning objectives portion of	exemplary on the student learning objectives portion of	<40% of teachers are rated proficient or exemplary on the student learning objectives portion of their evaluation

- > Central Office Administrators will be responsible for the teachers under their assigned role.
- All other administrators will be responsible for the teachers they directly evaluate.

# WHY NOT INCLUDE OTHER OPTIONS FOR MEASURING TEACHER EFFECTIVENESS?

The state explored several other options for measuring teacher effectiveness outcomes, but ran into obstacles. For example:

- One measure of a principal's influence on teacher effectiveness is the
  degree to which he/she retains high performers. However, principals vary
  greatly in their authority over the factors involved in retaining high
  performers, raising questions of fairness.
- Another measure of a principal's influence on teacher effectiveness is whether teachers' overall evaluation ratings improve. However, this measure was not selected to avoid the possibility of creating an incentive for principals to inflate teacher evaluation ratings.

The state will continue to explore measures of teacher effectiveness in 2013-14.

#### SUMMATIVE ADMINISTRATOR EVALUATION RATING

#### **Summative Scoring**

Each administrator shall annually receive a summative rating in one of four levels:

- 1. **Exemplary:** Substantially exceeding indicators of performance
- 2. **Proficient:** Meeting indicators of performance
- 3. **Developing:** Meeting some indicators of performance but not others
- 3. **Below standard:** Not meeting indicators of performance

Proficient represents fully satisfactory performance. It is the rigorous standard expected for most experienced administrators. Specifically, proficient administrators can be characterized as:

- Meeting expectations as an instructional leader
- Meeting expectations in at least 3 other areas of practice
- Meeting and making progress on 1 target related to stakeholder feedback
- Meeting state accountability growth targets on tests of core academic subjects
- Meeting and making progress on 3 student learning objectives aligned to school and district priorities
- Having more than 60% of teachers proficient on the student growth portion of their evaluation

Supporting administrators to reach proficiency is at the very heart of this evaluation model.

Exemplary ratings are reserved for performance that significantly exceeds proficiency and could serve as a model for leaders district-wide or even statewide. Few administrators are expected to demonstrate exemplary performance on more than a small number of practice elements.

A rating of *developing* means that performance is meeting proficiency in some components but not others. Improvement is necessary and expected and two consecutive years at the *developing* level is, for an experienced administrator, a cause for concern. On the other hand, for administrators in their first year, performance rated *developing* is expected. If, by the end of three years, performance is still rated *developing*, there is cause for concern.

A rating of *below standard* indicates performance that is below *proficient* on all components or unacceptably low on one or more components.

# **Determining Summative Ratings**

The rating will be determined using the following steps:

- 1. Determining a Leader Practice Rating;
- 2. Determining an Student Outcomes Rating; and
- 3. Combining the two into an overall rating using the Summative Matrix.

Each step is illustrated below:

#### A. PRACTICE: Leadership Practice (40%) + Stakeholder Feedback (10%) = 50%

The practice rating derives from an administrator's performance on the six performance expectations of the Common Core of Leading Evaluation Rubric (CCL) and the one stakeholder feedback target. The observation of administrator performance and practice counts for 40% of the total rating and stakeholder feedback counts for 10% of the total rating. Simply multiply these weights by the component scores to get the category points. The points are then translated to a rating using the rating table below.

Component	Score (1-4)	Weight	Points (score x weight)
Observation of Leadership Practice	2	40	80
Stakeholder Feedback	3	10	30
TOTAL LEADER PRACTICE-	110		

**Rating Table** 

Leader Practice-Related Points	Leader Practice-Related Rating	
50-80	Below Standard	
81-126	Developing	
127-174	Proficient	
175-200	Exemplary	

#### B. OUTCOMES: Student Learning (45%) + Teacher Effectiveness Outcomes (5%) = 50%

The outcomes rating is derived from student learning – student performance and progress on academic learning measures in the state's accountability system (SPI) and student learning objectives – and teacher effectiveness outcomes. As shown in the <u>Summative Rating Form</u>, state reports provide an assessment rating and evaluators record a rating for the student learning objectives agreed to in the beginning of the year. Simply multiply these weights by the component scores to get the category points. The points are then translated to a rating using the rating table page 78.

Component	Score (1-4)	Weight	Points (score x weight)
Student Learning (SPI Progress and SLOs)	3	45	135
Teacher Effectiveness Outcomes	2	5	10
TOTAL STUDENT OUTCOMES	145		

**Rating Table** 

Student Outcomes Related Indicators Points	Student Outcomes Related Indicators Rating	
50-80	Below Standard	
81-126	Developing	
127-174	Proficient	
175-200	Exemplary	

#### C. OVERALL: Leader Practice + Student Outcomes

The overall rating combines the practice and outcomes ratings using the matrix below. Using the ratings determined for each major category: Student Outcomes-Related Indicators and Leader Practice-Related Indicators, follow the respective column and row to the center of the matrix. The point of intersection indicates the summative rating. For the example provided, the Leader Practice-Related rating is *developing* and the Student Outcomes-Related rating is *proficient*. The summative rating is therefore *proficient*.

If the two major categories are highly discrepant (e.g., a rating of *exemplary* for Leader Practice and a rating of *below standard* for Student Outcomes), then the evaluator should examine the data and gather additional information in order to determine a summative rating.

		Overall Leader Practice Rating			
		4	3	2	1
Overall Student Outcomes Rating	4	Rate Exemplary	Rate Exemplary	Rate Proficient	Gather further information
	3	Rate Exemplary	Rate Proficient	Rate Proficient	Rate Developing
Student O	2	Rate Proficient	Rate Proficient	Rate Developing	Rate Developing
Overall	1	Gather further information	Rate Developing	Rate Developing	Rate Below Standard

Adjustment of Summative Rating: Summative ratings must be completed for all administrators by June 30 of a given school year. Should state standardized test data not yet be available at the time of a summative rating, a rating must be completed based on evidence that is available. When the summative rating for an administrator may be significantly affected by state standardized test data, the evaluator should recalculate the administrator's final summative rating when the data is available and submit the adjusted rating not later than September 15. These adjustments should inform goal setting in the new school year.

#### **Definition of Effectiveness and Ineffectiveness**

Each district shall define effectiveness and ineffectiveness utilizing a pattern of summative ratings derived from the new evaluation system. A pattern may consist of a pattern of one rating. The state model recommends the following patterns:

Novice administrators shall generally be deemed effective if said administrator receives at least two sequential *proficient* ratings, one of which must be earned in the fourth year of a novice administrator's career. A *below standard* rating shall only be permitted in the first year of a novice administrator's career, assuming a pattern of growth of *developing* in year two and two sequential *proficient* ratings in years three and four.

An experienced administrator shall generally be deemed ineffective if said administrator receives at least two sequential *developing* ratings or one *below standard* rating at any time.

#### **Dispute-Resolution Process**

A panel composed of the superintendent or designee, human resources representative and a neutral third person shall resolve disputes where the evaluator and administrator cannot agree on objectives/goals, the evaluation period, feedback on performance and practice, or final summative rating. Resolutions must be topic-specific and timely. Should the process established not result in resolution of a given issue, the determination regarding that issue may be made by the superintendent.